

Lane County

Tax Distribution Detail

For November 20-24, 2023

Funds Distributed on December 07, 2023





To all Lane County Taxing Districts:

Below is a summary, and detailed documents, showing the amount paid to your district either by LGIP deposit or by ACH on December 7, 2023 for taxes collected 11-20-23 through 11-24-23. This distribution may also include Blachly Lane Electric Cooperative in lieu of advalorem taxes.

The summary sheets are in alphabetical order however you may notice we have combined information for those of you who collect for multiple districts.

To find your detailed Fund Revenue Distribution sheet(s), please do a search (**Ctrl+F**) for your specific identifying fund-code located to the left of your district name. If you need to search for multiple districts, utilize Adobe's prior screen navigation keyboard shortcut (**Alt + Left Arrow**) which acts as a browser "back" button.

These reports are also available on our website at https://lanecounty.org/cms/One.aspx?
portalId=3585881&pageId=4082568

If you have any questions please contact:

- Kozue Perrault at kozue.perrault@lanecountyor.gov
- Seth Tilton at seth.m.tilton@lanecountyor.gov

^{*}Please note: Since early 2017, Lane County has posted all tax distribution reports online. Please note that Lane County will no longer be providing year end summary reports. All distribution information will be available at our website anytime. Please contact us if you need any assistance navigating to our website or obtaining your districts detailed information.



Fund-Code	District Name	Tax Distribution	CG UR Taxes	Blachly Lane Electric Co-Op In Lieu Taxes	<u>Total</u>
45-4114	Alsea School District 7J	601.77		6.31	608.08
60-6004	Bailey Spencer Rural Fire Protection District	7,264.52		76.29	7,340.81
45-4052 47-4521	Bethel School District 52 Bethel School District 52 Bond	785,796.43 267,184.19		8,225.49 2,810.02	794,021.92 269,994.21
45-4090	Blachly School District	15,278.01		160.15	15,438.16
67-6705	Blue River Water District	899.62		9.44	909.06
50-5005	City of Coburg	38,738.35		406.79	39,145.14
50-5006	Coburg Urban Renewal	18,758.98		196.91	18,955.89
50-5010	City of Cottage Grove	236,246.74	0.65	2,479.25	238,726.64
50-5015	City of Creswell	49,711.30		521.76	50,233.06
50-5160	Creswell Urban Renewal	5,161.74		54.56	5,216.30
50-5030	City of Eugene	6,020,424.17		63,177.53	6,083,601.70
50-5031	Eugene Urban Renewal Downtown	112,789.53		1,182.87	113,972.40
50-5033	Eugene Urban Renewal Riverfront	176,686.04		1,860.50	178,546.54
50-5032	Eugene Urban Renewal SL Downtown	9.54		0.00	9.54
50-5034	Eugene 10	2.55		0.00	2.55
50-5036	Eugene Tax 13	0.16		0.00	0.16
50-5037	Eugene TD93-06	0.08		0.00	0.08
50-5038 50-5039	Eugene Urban Renewal Special Levy-Riverfront City of Eugene-Eug93-06TD	0.41 0.09		0.00 0.00	0.41 0.09
50-5041	City of Eugene-Eug95-061D City of Eugene-Eug97-05	0.09		0.00	0.09
50-5035	City of Florence	128,543.36		1,347.97	129,891.33
50-5040	City of Junction City	149,735.38		1,573.21	151,308.59
50-5045	City of Lowell	8,233.74		86.48	8,320.22
50-5050	City of Oakridge	52,532.93		551.10	53,084.03
50-5055	City of Springfield	1,619,926.51		17,000.49	1,636,927.00
50-5057	Glenwood Urban Renewal Dist.	63,519.50		668.17	64,187.67
50-5056	Springfield Downtown UR	79,913.92		842.83	80,756.75
81-8101	LC Metropolitan WW Service District	19.67		0.00	19.67
81-8102	LANE COUNTY MWWSDIL	0.10		0.00	0.10
50-5060	City of Veneta	80,882.57		848.97	81,731.54
50-5065	City of Westfir	6,099.00		63.98	6,162.98
60-6008	Coburg Rural Fire Protection District	33,087.01		347.48	33,434.49
62-6008	Coburg Rural Fire Protection District - BOND	14.85		0.00	14.85
45-4040	Creswell School District 40	231,541.47		2,425.23	233,966.70
67-6707	Creswell Water Control District	75.39		0.78	76.17
45-4066	Crow-Applegate-Lorane School District 66	87,827.46		921.25	88,748.71
05-0000	Lane Education Service District	357,242.31	0.02		360,986.85
45-4071	Lowell School District 71	73,359.95		769.80	74,129.75
45-4079	Marcola School District 79J	60,288.85		632.36	60,921.21
68-9010	Dearborn Island Water Control	1.39		0.00	1.39
60-6020	Dexter Rural Fire Protection District	22,103.94		232.25	22,336.19
50 0020	Deliter Renal I no i recotton District	22,103.74		232.23	22,330.17



Fund-Code	<u>District Name</u>	Tax Distribution	CG UR Taxes	Blachly Lane Electric Co-Op In Lieu Taxes	<u>Total</u>
74-0000	Dexter Sanitary Dist.	849.34		8.94	858.28
60-6028	Eugene Rural Fire Protection District	18,652.07		195.79	18,847.86
45-4004	Eugene School District 4J	6,167,355.15		64,693.67	6,232,048.82
69-6925	Fern Ridge Library District	34,409.73		361.35	34,771.08
45-4028	Fern Ridge School District 28J	323,821.69		3,395.41	327,217.10
68-6830	Fertile District Improvement	0.52		0.00	0.52
50-5043	Florence Urban Renewal	32,077.99		337.42	32,415.41
67-6710	Glenwood Water District	7,467.55		78.17	7,545.72
60-6032	Goshen Rural Fire Protection District	26,823.09		281.35	27,104.44
60-6048	Pleasant Hill Rural Fire Protection District	19,994.34		209.87	20,204.21
45-4155	Harrisburg School District 7	8,550.61		89.48	8,640.09
47-4111 45-4055	HARRISBURG SCHOOL DISTRICT Harrisburg School District/Wyatt BOND	2,708.07 0.19		28.49 0.00	2,736.56 0.19
	· ·				
60-6034	Hazeldell Fire District	7,611.90		79.88	7,691.78
67-6715	Heceta Water District	16.09		0.00	16.09
60-6036	Junction City Rural Fire Protection District	70,010.18		735.14	70,745.32
45-4069	Junction City School District 69	358,863.80		3,766.90	362,630.70
68-6835	Junction City Water Control District	14,603.21		153.36	14,756.57
68-6836	Junction City Water Control District-SPECIAL	1,778.30		18.67	1,796.97
60-6039	Lake Creek Rural Fire Protection District	5,898.19		61.90	5,960.09
48-4180	Lane Community College	1,532,782.80	0.10	16,073.73	1,548,856.63
24-1789	LANE COUNTY General Fund	2,067,967.40	0.15	5 21,674.88	2,089,642.43
24-1900	LANE COUNTY General Fund (Late file penalty)	19,104.69		200.32	19,305.01
290-1706	Lane County Local Option	896,548.86		9,418.72	905,967.58
295-3626	Lane County Parks Local Option	258,416.70		2,739.99	261,156.69
36-1706	Lane County General Obligation Bonds	585.33		0.00	585.33
56-0000	CAFR Interest Tier 1	44,633.10		0.00	44,633.10
56-0001	CAFR Interest Tier 2	13,216.28		0.00	13,216.28
24-1000	PREPAYMENTS	260,827.76		0.00	260,827.76
24-1001	REFUNDS & OVER/SHORT	299,539.94		0.00	299,539.94
24-0000	LC - REVENUE	1,615.42		0.00	1,615.42
24-0109	Lane County Misc Fees	1,348.82		0.00	1,348.82
60-6040	Lane Fire Authority	267,388.87		2,810.98	270,199.85
60-6030	Lane County Fire District #1	369.76		0.00	369.76
69-6950	Lane Library District	20,720.21		217.50	20,937.71
45-4143	Lincoln County School District 143	11,669.90		122.27	11,792.17
45-4165	Lincoln County School District 165	0.39		0.00	0.39
45-4170	Linn-Benton-Lincoln ESD	1,422.48		14.91	1,437.39
60-6042	Lorane Rural Fire Protection District	5,212.41		54.64	5,267.05
60-6044	Lowell Rural Fire Protection District	26,090.24		273.95	26,364.19
20 0011	Itemat I no I location Dibutor	20,070.21		2,3.73	20,50



Fund-Code 60-6060	District Name Mapleton Fire Department	Tax Distribution	CG UR Taxes	Blachly Lane Electric Co-Op In Lieu Taxes 44.67	<u>Total</u>
45-4032	Mapleton School District 32	4,264.80 41,878.32		439.23	4,309.47 42,317.55
67-6725	Marcola Water District	611.67		6.42	618.09
60-6072	McKenzie Fire & Rescue	72,855.71		764.62	73,620.33
62-6072	McKenzie Fire & Rescue BOND	0.19		0.00	0.19
67-6727	McKenzie Palisades Water Supply Corp	286.17		3.00	289.17
45-4068	McKenzie School District 68	82,142.06		859.25	83,001.31
60-6045	Mohawk Valley Rural Fire Protection District	38,271.48		401.77	38,673.25
60-6046	Monroe Rural Fire Protection District	1,394.52		14.63	1,409.15
45-4102	Monroe School District 1J	3,719.82		39.01	3,758.83
64-0000	Noti Lighting	0.19		0.00	0.19
45-4076	Oakridge School District 76	75,692.50		793.07	76,485.57
55-0000	Oregon Dept. of Forestry	14,628.48		153.64	14,782.12
55-0001	Oregon Dept. of Forestry	13,953.90		146.41	14,100.31
55-0002	Oregon Dept. of Forestry	25,231.55		265.00	25,496.55
55-0003	Oregon Dept. of Forestry	26,356.81		276.38	26,633.19
57-0000	Manufactured Structure Ombudsman Fee	1,994.30		20.87	2,015.17
242-5766	Lane County Ext Svc Local Option - OSU	45,530.52		479.50	46,010.02
45-4001	Pleasant Hill School District 1	204,082.30		2,138.23	206,220.53
75-0000	Port of Siuslaw	15,678.84		164.52	15,843.36
67-6735	Rainbow Water & Fire District	71,257.03		747.65	72,004.68
70-7010	River Road Park & Rec District	90,953.74		953.95	91,907.69
68-6845	River Road Water Control Subdistrict 1	6.67		0.00	6.67
67-6740	River Road Water District	47,443.37		497.67	47,941.04
60-6052	Santa Clara Rural Fire Protection District	50,070.44		525.38	50,595.82
67-6900	Shangri La Water District	2,545.30		26.73	2,572.03
69-6975	Siuslaw Public Library District	48,226.35		505.97	48,732.32
60-6056	Siuslaw Rural Fire Protection District	130,206.97		1,368.20	131,575.17
45-4097	Siuslaw School District 97J	422,207.86		4,421.75	426,629.61
60-6065	South Lane Co. Fire & Rescue	149,917.66	0.11		151,491.36
60-6064 60-6012	South Lane Co. Fire Protection District South Lane Co. Fire & Rescue(Creswell RFPD)	4.24 2.73		0.00 0.00	4.24 2.73
45-4045	South Lane School District 45J	488,109.62	0.70		493,227.39
			0.70		
45-4019	Springfield School District 19	1,613,425.55		16,910.01	1,630,335.56
60-6068	Swisshome Deadwood Rural Fire Protection District	3,686.22		38.70	3,724.92
60-6075	Upper McKenzie Rural Fire Protection District	10,869.46		114.12	10,983.58
68-6885	Upper Willamette Soil and Water District	103,845.86		1,095.40	104,941.26
50-5061	Veneta Urban Renewal Agency	39,393.48		413.46	39,806.94



Fund-Code	District Name	<u>Tax Distributi</u>	on <u>CG UR Taxes</u>	Blachly Lane Electric Co-Op In Lieu Taxes	<u>Total</u>
65-0000	Western Lane Ambulance District	75,8	19.34	796.35	76,645.69
60-6080	Willakenzie Rural Fire Protection District	27,6	59.44	290.18	27,949.62
70-7020	Willamalane Park & Rec District	524,2	09.64	5,499.11	529,708.75
60-6084	Zumwalt Rural Fire Protection District	15,0	55.84	158.07	15,223.91
<u>Total</u>		\$ 28,204,98	7.88 \$ 1.73	3 289,386.00	28,494,375.61

City of Cottage Grove Urban Renewal Distribution

Taxing District		Percent of Total	Amount istributed
Lane County	24-1789	7.7604103%	\$ 0.13
Lane County Bond	24-1709	0.9488338%	0.02
City of Cottage Grove	50-5010	37.6645500%	0.65
Lane Community College	48-4180	3.7800708%	0.07
LCC Bond	40-4100	1.5868848%	0.03
Lane ESD	05-0000	1.3628038%	0.02
South Lane School Dist.	45-4045	29.0218586%	0.50
South Lane SD Bond	43-4043	11.5642936%	0.20
South Lane RFPD	60-6065	6.3102943%	0.11
			\$ 1.73

Any amount collected for the Row River Urban Renewal that pertains to your district Has been added to the Fund Revenue Distribution for your LGP or Bank Deposit Total.



Department of Revenue

955 Center St NE Salem, OR 97301-2555 www.oregon.gov/dor

Date:

September 5, 2023

Letter ID:

L0029999776



ATTN: PAYROLL LANE COUNTY 125 E 8TH AVE EUGENE OR 97401-2926

Dear LANE COUNTY:

For the 2023 - 2024 tax year, your county is receiving \$1,013,356.34 from the Electric Cooperative Gross Revenue Tax. We'll distribute it by transfer to account number 4068 of the Oregon Local Government Investment Pool.

Based on the calculation in ORS 308.807(2), the tax has been paid by:

Taxpayer

Payment Amount

BLACHLY LANE ELECTRIC CO-OP

\$289,386,00

These taxes are in lieu of advalorem taxes on the transmission and distribution lines. State law directs this entire amount to be deposited in the unsegregated tax collections account. Distribute it according to the schedule required by ORS 311.390.



LANE COUNTY

District Fun	d Account	Description	Year	Period Revenue
LANE COUNT				
24-1	1789 LANE COUNTY			
	24-1789-27101	Revenue	2023	\$2,044,225.25
			2022	\$7,123.77
			2021	\$2,798.12
			2020	\$2,010.13
			2019	\$953.96
			2018	\$236.13
			2017	\$623.98
			2016	\$114.35
			2015	\$661.08
			2014	\$401.94
			2013	\$510.22
			2012	\$250.41
			2011	\$346.55
			2010	\$264.79
			2009	\$97.83
			2008	\$138.73
			2007	\$92.83
			2006	\$152.87
			2005	\$192.15
			2004	\$97.67
			2002	(\$3.20)
			2001	\$29.65
			1997	\$34.87
			1996	\$13.47
			1976	\$6.82
	24-1789-27102	Interest Revenue	2022	\$552.83
			2021	\$523.62
			2020	\$582.03
			2019	\$373.09
			2018	\$116.15
			2017	\$375.19
			2016	\$68.83
			2015	\$511.37
			2014	\$353.75
			2013	\$520.44
			2012	\$282.81
			2011	\$426.07
			2010	\$351.33
			2009	\$139.87
			2008	\$215.77
			2007	\$153.58
			2006	\$267.87
			2005	\$353.89
			2004	\$190.07
			2002	(\$6.95)
			2001	\$67.61
			1997	\$93.82
			1996	\$37.74
			1976	\$42.24
			Fund Total:	\$2,067,967.39
24-1	1900 LATE FILING PENALTIES			



LANE COUNTY

District	Fund	Account	Description	Year	Period Revenue
		24-1900-27101	Revenue	2023	\$18,892.74
				2022	\$72.96
				2021	\$24.38
				2020	\$20.27
				2019	\$8.32
				2018	\$1.92
				2017	\$4.43
				2016	\$0.86
				2015	\$4.58
				2014	\$2.84
				2013	\$3.60
				2012	\$1.85
				2011	\$2.95
				2010	\$2.38
				2009	\$0.93
				2008	\$1.21
				2007	\$0.80
				2006	\$1.14
				2005	\$1.65
				2004	\$0.73
				2002	(\$0.02)
				2001	\$0.35
		24-1900-27102	Interest Revenue	2022	\$5.67
				2021	\$4.57
				2020	\$5.88
				2019	\$3.25
				2018	\$0.94
				2017	\$2.66
				2016	\$0.51
				2015	\$3.54
				2014	\$2.51
				2013	\$3.68
				2012	\$2.08
				2011	\$3.63
				2010	\$3.16
				2009	\$1.31
				2008	\$1.88
				2007	\$1.33
				2006	\$1.99
				2005	\$3.05
				2004	\$1.42
				2002	(\$0.04)
				2001	\$0.80
				Fund Total:	\$19,104.69
	242-57	66015 LANE COUNTY EXT SVC LOCAL	OPTION		
		242-5766015-27101	Revenue	2023	\$45,222.93
				2022	\$157.53
				2021	\$61.77
				2020	\$23.79
				2019	\$11.29
				2018	\$2.79
				2017	\$7.39
				2016	\$1.35



LANE COUNTY

District	Fund	Account	Description	Year	Period Revenue
		242-5766015-27102	Interest Revenue	2022	\$12.22
				2021	\$11.55
				2020	\$6.88
				2019	\$4.41
				2018	\$1.37
				2017	\$4.44
				2016	\$0.81
				Fund Total:	\$45,530.52
	290-170				
		290-1706-27101	Revenue	2023	\$888,307.33
				2022	\$3,094.02
				2021	\$1,213.12
				2020	\$872.51
				2019	\$413.78
				2018	\$95.85
				2017	\$187.27
				2016	\$34.26
				2015	\$285.09
				2014	\$172.59
				2013	\$217.16
		290-1706-27102	Interest Revenue	2022	\$240.10
				2021	\$227.01
				2020	\$252.63
				2019	\$161.83
				2018	\$47.15
				2017	\$112.60
				2016	\$20.62
				2015	\$220.52
				2014	\$151.90
				2013	\$221.52
				Fund Total:	\$896,548.86
	295-362				
		295-3626290-27101	Revenue	2023	\$258,416.70
				Fund Total:	\$258,416.70
	36-1706		Davianus	2014	#22.00
		36-1706-27101	Revenue	2014	\$33.08
				2013	\$43.22
				2012	\$21.85
				2011	\$31.15
				2010	\$23.35
				2009	\$9.01
				2008	\$13.17
				2007	\$8.91
				2006	\$15.61
				2005	\$19.52
				2004	\$10.00
				2002	(\$0.42)
				2001	\$4.12
				1997	\$7.49
				1996	\$2.49
		36-1706-27102	Interest Revenue	2014	\$29.11
		00 1100 21 102		2013	\$44.09



District	Fund	Account	Description	Year	Period Revenue
		36-1706-27102	Interest Revenue	2012	\$24.67
				2011	\$38.30
				2010	\$30.99
				2009	\$12.89
				2008	\$20.56
				2007	\$14.74
				2006	\$27.36
				2005	\$35.95
				2004	\$19.46
				2002	(\$0.91)
				2001	\$9.38
				1997	\$20.14
				1996	\$6.98
				1976	\$9.07
				Fund Total:	\$585.33
	64-0000	NOTI LIGHTING			
		64-0000-27101	Revenue	2015	\$0.02
				2014	\$0.01
				2013	\$0.01
				2012	\$0.01
				2011	\$0.01
				2005	\$0.01
				2004	\$0.01
		64-0000-27102	Interest Revenue	2015	\$0.01
				2014	\$0.01
				2013	\$0.01
				2012	\$0.01
				2011	\$0.01
				2010	\$0.01
				2006	\$0.01
				2005	\$0.02
				2004	\$0.01
				2001	\$0.01
				Fund Total:	\$0.19



Distric	t Total:	\$3,288,153.68
Totals by Year: 2023		\$3,255,064.95
	2022	\$11,259.10
	2021	\$4,864.14
	2020	\$3,774.12
	2019	\$1,929.93
	2018	\$502.30
	2017	\$1,317.96
	2016	\$241.59
	2015	\$1,686.21
	2014	\$1,147.74
	2013	\$1,563.95
	2012	\$583.69
	2011	\$848.67
	2010	\$676.01
	2009	\$261.84
	2008	\$391.32
	2007	\$272.19
	2006	\$466.85
	2005	\$606.24
	2004	\$319.37
	2002	(\$11.54)
	2001	\$111.92
	1997	\$156.32
	1996	\$60.68
	1976	\$58.13



Fund Revenue Distribution For Period

From 11-20-2023 To 11-24-2023

District	Fund	Account	Description	Year	Period Revenue
LANE C	OUNTY -	- MISCELLANEOUS REVENUE			
	01-900	0 PREPAYMENTS			
		01-9000-27101-011	Prepay Suspense	2023	\$24,173.11
		01-9000-27101-033	Prepay Clerical Error	2023	\$236,654.65
				Fund Total:	\$260,827.76
	1001	REFUNDS & OVER/SHORT			
		01-0000-11002	Over and Short	2023	\$9.88
		01-0000-27105	Refund	2023	\$299,530.06
				Fund Total:	\$299,539.94
	24-000	0 LC - REVENUE			
		24-0000-27101	Revenue	2022	\$260.00
				2021	\$80.48
				2020	\$60.00
				2019	\$80.00
				2018	\$52.76
				2014	\$40.00
				2012	\$20.00
				2001	\$15.00
		24-2710450-46652	Warrant Recording Fee Revenue	2022	\$416.00
				2021	\$128.76
				2020	\$96.00
				2019	\$128.00
				2018	\$84.42
				2014	\$64.00
				2012	\$32.00
		24-2710460-46652	HCSD Recording Fee Revenue	2014	\$42.00
				2012	\$16.00
				Fund Total:	\$1,615.42
	24-010				
		24-0109-43350-020	Late Filing Fees	2023	\$548.82
		24-0109-46684-020	AT Application Fee	2023	\$100.00
		24-0109-48985-040	Bank Return Item Fee	2023	\$805.00
				2022	(\$105.00)
				Fund Total:	\$1,348.82
				District Total:	\$563,331.94
				Totals by Year: 2023	\$561,821.52
				2022	\$571.00
				2021	\$209.24
				2020	\$156.00
				2019	\$208.00
				2018	\$137.18
				2014	\$137.18
				2012	\$68.00
				2001	\$15.00



LANE COUNTY

District	Fund	Account	Description	Year	Period Revenue
STATE	OF OREG	ON			
	56-0000	CAFR INTEREST TIER 1			
		56-0000-27102	Interest Revenue	2022	\$3,952.08
				2021	\$3,662.25
				2020	\$4,131.41
				2019	\$2,621.76
				2018	\$799.50
				2017	\$2,532.53
				2016	\$465.06
				2015	\$3,438.62
				2014	\$2,402.81
				2013	\$3,510.13
				2012	\$1,804.96
				2011	\$2,754.49
				2010	\$2,305.14
				2009	\$936.45
				2008	\$1,416.73
				2007	\$999.09
				2006	\$1,789.47
				2005	\$2,373.60
				2004	\$1,258.42
				2002	(\$44.93)
				2001	\$431.09
				1997	\$598.52
				1996	\$224.44
				1976	\$269.48
				Fund Total:	\$44,633.10
	56-0001		Internet Devenue	2022	¢4 425 40
		56-0001-27102	Interest Revenue	2022	\$1,135.48
				2021	\$1,075.45
				2020	\$1,188.59
				2019	\$762.72
				2018	\$235.33
				2017	\$746.34
				2016	\$137.70
				2015	\$1,013.05 \$707.71
				2014	\$707.71 \$1.044.66
				2013	\$1,044.66 \$557.25
				2012	\$557.25 \$234.70
				2011	\$834.79 \$702.03
				2010	\$702.03 \$281.71
				2009	
				2008	\$414.77 \$202.25
				2007	\$292.35 \$534.09
				2006	\$534.98 \$733.30
				2005	\$723.29
				2004	\$388.97
				2002	(\$13.04)
				2001	\$128.35
				1997	\$177.16
				1996	\$66.88
				1976	\$79.76



Description District Fund Account Year **Period Revenue Fund Total:** \$13,216.28 **District Total:** \$57,849.38 Totals by Year: 2022 \$5,087.56 2021 \$4,737.70 2020 \$5,320.00 2019 \$3,384.48 2018 \$1,034.83 2017 \$3,278.87 2016 \$602.76 2015 \$4,451.67 2014 \$3,110.52 2013 \$4,554.79 2012 \$2,362.21 2011 \$3,589.28 2010 \$3,007.17 2009 \$1,218.16 2008 \$1,831.50 2007 \$1,291.44 2006 \$2,324.45 2005 \$3,096.89 2004 \$1,647.39 2002 (\$57.97)2001 \$559.44

1997

1996

1976

\$775.68

\$291.32

\$349.24



LANE COUNTY

District Fund	Account	Description	Year	Period Revenue
CITY OF COBL	JRG			
50-50	005 CITY OF COBURG			
	50-5005-27101	Revenue	2023	\$38,365.13
			2022	\$132.53
			2021	\$52.37
			2020	\$37.62
			2019	\$17.40
			2018	\$3.99
			2017	\$10.02
			2016	\$1.84
			2015	\$10.45
			2014	\$5.17
			2013	\$6.88
			2012	\$3.82
			2011	\$5.37
			2010	\$4.23
			2009	\$1.55
			2008	\$2.35
			2007	\$1.56
			2006	\$2.63
			2005	\$3.44
			2004	\$1.68
			2002	(\$0.05)
			2001	\$0.50
			1997	\$0.51
			1996	\$0.17
			1976	\$0.05
	50-5005-27102	Interest Revenue	2022	\$6.32
			2021	\$6.02
			2020	\$6.70
			2019	\$4.18
			2018	\$1.20
			2017	\$3.70
			2016	\$0.68
			2015	\$4.97
			2014	\$2.80
			2013	\$4.32 \$2.66
			2012	\$2.66 \$4.07
			2011 2010	\$4.07 \$3.45
			2010	\$3.45 \$1.36
			2008 2007	\$2.24 \$1.58
			2007	\$1.56 \$2.84
			2005	\$2.64 \$3.89
			2005	\$3.69 \$2.02
			2002	(\$0.07)
			2002	\$0.70
			1997	\$0.70 \$0.84
			1996	\$0.64
			1976	\$0.29
			Fund Total:	\$38,738.35



Distric	t Total:	\$38,738.35
Totals by Year:	2023	\$38,365.13
	2022	\$138.85
	2021	\$58.39
	2020	\$44.32
	2019	\$21.58
	2018	\$5.19
	2017	\$13.72
	2016	\$2.52
	2015	\$15.42
	2014	\$7.97
	2013	\$11.20
	2012	\$6.48
	2011	\$9.44
	2010	\$7.68
	2009	\$2.91
	2008	\$4.59
	2007	\$3.14
	2006	\$5.47
	2005	\$7.33
	2004	\$3.70
	2002	(\$0.12)
	2001	\$1.20
	1997	\$1.35
	1996	\$0.46
	1976	\$0.43



LANE COUNTY

District	Fund	Account	Description	Year	Period Revenue
CITY OF	COTTAC	GE GROVE			
	50-5010	CITY OF COTTAGE GROVE			
		50-5010-27101	Revenue	2023	\$233,825.62
				2022	\$814.01
				2021	\$319.73
				2020	\$227.87
				2019	\$107.52
				2018	\$26.59
				2017	\$70.23
				2016	\$12.96
				2015	\$75.00
				2014	\$45.95
				2013	\$58.21
				2012	\$28.65
				2011	\$40.88
				2010	\$31.10
				2009	\$11.27
				2008	\$16.13
				2007 2006	\$10.77 \$17.26
				2005	\$17.26 \$21.84
				2003	\$9.83
				2004	(\$0.33)
				2002	\$3.08
				1997	\$5.21
				1996	\$1.89
				1976	\$0.55
		50-5010-27102	Interest Revenue	2022	\$38.82
				2021	\$36.78
				2020	\$40.55
				2019	\$25.84
				2018	\$8.03
				2017	\$25.95
				2016	\$4.80
				2015	\$35.66
				2014	\$24.86
				2013	\$36.50
				2012	\$19.89
				2011	\$30.89
				2010	\$25.37
				2009	\$9.91
				2008	\$15.41
				2007	\$10.96
				2006	\$18.58
				2005	\$24.72
				2004	\$11.76
				2002	(\$0.44)
				2001	\$4.32
				1997	\$8.62
				1996	\$3.26
				1976	\$3.88
				Fund Total:	\$236,246.74



		\$236,246.74	
Distric	t Total:		
Totals by Year:	2023	\$233,825.62	
	2022	\$852.83	
	2021	\$356.51	
	2020	\$268.42	
	2019	\$133.36	
	2018	\$34.62	
	2017	\$96.18	
	2016	\$17.76	
	2015	\$110.66	
	2014	\$70.81	
	2013	\$94.71	
	2012	\$48.54	
	2011	\$71.77	
	2010	\$56.47	
	2009	\$21.18	
	2008	\$31.54	
	2007	\$21.73	
	2006	\$35.84	
	2005	\$46.56	
	2004	\$21.59	
	2002	(\$0.77)	
	2001	\$7.40	
	1997	\$13.83	
	1996	\$5.15	
	1976	\$4.43	



LANE COUNTY

District	Fund	Account	Description	Year	Period Revenue
CITY OF	CRESW				_
	50-5015	5 CITY OF CRESWELL			
		50-5015-27101	Revenue	2023	\$49,208.70
				2022	\$171.54
				2021	\$67.76
				2020	\$48.91
				2019	\$23.42
				2018	\$5.73
				2017	\$14.93
				2016	\$2.73
				2015	\$15.69
				2014	\$9.54
				2013	\$12.21
				2012	\$6.00
				2011	\$8.18
				2010	\$6.20
				2009	\$2.22
				2008	\$3.14
				2007	\$2.00
				2006	\$3.15
				2005	\$3.83
				2004	\$1.74
				2002	(\$0.05)
				2001	\$0.43
				1997	\$0.39
				1996	\$0.15
		50 5045 07400	Internat December	1976	\$0.03
		50-5015-27102	Interest Revenue	2022	\$8.18 \$7.70
				2021	\$7.79
				2020 2019	\$8.71
				2019	\$5.63 \$1.74
				2017	
				2017	\$5.52 \$1.01
				2015	\$7.46
				2013	\$5.16
				2013	\$7.66
				2012	\$4.16
				2011	\$6.18
				2010	\$5.06
				2009	\$1.95
				2008	\$2.95
				2007	\$2.03
				2006	\$3.39
				2005	\$4.33
				2004	\$2.08
				2002	(\$0.06)
				2001	\$0.60
				1997	\$0.65
				1996	\$0.26
				1976	\$0.29
				Fund Total:	\$49,711.30
				Fully Total.	ψ+∂,/ 11.50



Distric	t Total:	\$49,711.30
Totals by Year:	2023	\$49,208.70
	2022	\$179.72
	2021	\$75.55
	2020	\$57.62
	2019	\$29.05
	2018	\$7.47
	2017	\$20.45
	2016	\$3.74
	2015	\$23.15
	2014	\$14.70
	2013	\$19.87
	2012	\$10.16
	2011	\$14.36
	2010	\$11.26
	2009	\$4.17
	2008	\$6.09
	2007	\$4.03
	2006	\$6.54
	2005	\$8.16
	2004	\$3.82
	2002	(\$0.11)
	2001	\$1.03
	1997	\$1.04
	1996	\$0.41
	1976	\$0.32



LANE COUNTY

District Fund Acco	nt Description	Year	Period Revenue
CITY OF EUGENE			
50-5030 CIT	OF EUGENE		
50-50	30-27101 Revenue	2023	\$5,958,459.04
		2022	\$20,660.61
		2021	\$8,238.33
		2020	\$5,932.27
		2019	\$2,802.82
		2018	\$699.27
		2017	\$1,803.47
		2016	\$331.97
		2015	\$1,907.45
		2014	\$1,150.18
		2013	\$1,468.36
		2012	\$719.23
		2011	\$994.40
		2010	\$788.26
		2009	\$296.21
		2008	\$384.52
		2007	\$263.20
		2006	\$476.53
		2005	\$620.50
		2004	\$319.05
		2002	(\$9.33
		2001	\$87.56
		1997	\$91.81
		1996	\$34.11
		1976	\$12.61
50-50	30-27102 Interest Revenue	2022	\$985.56
		2021	\$947.64
		2020	\$1,055.77
		2019	\$673.80
		2018	\$211.42
		2017	\$666.56
		2016	\$122.82
		2015	\$907.00
		2014	\$622.17
		2013	\$920.66
		2012	\$499.29
		2011	\$751.43
		2010	\$642.77
		2009	\$260.25
		2008	\$370.41
		2007	\$267.67
		2006	\$513.22
		2005	\$702.49
		2004	\$381.64
		2002	(\$12.49
		2001	\$122.74
		1997	\$151.87
		1996	\$58.67
		1976	\$68.38
		Fund Total:	\$6,020,424.17



Distric	t Total:	\$6,020,424.17
Totals by Year:	2023	\$5,958,459.04
	2022	\$21,646.17
	2021	\$9,185.97
	2020	\$6,988.04
	2019	\$3,476.62
	2018	\$910.69
	2017	\$2,470.03
	2016	\$454.79
	2015	\$2,814.45
	2014	\$1,772.35
	2013	\$2,389.02
	2012	\$1,218.52
	2011	\$1,745.83
	2010	\$1,431.03
	2009	\$556.46
	2008	\$754.93
	2007	\$530.87
	2006	\$989.75
	2005	\$1,322.99
	2004	\$700.69
	2002	(\$21.82)
	2001	\$210.30
	1997	\$243.68
	1996	\$92.78
	1976	\$80.99



LANE COUNTY

District Fur	nd Account	Description	Year	Period Revenue
CITY OF FLO	RENCE			
50-	5035 CITY OF FLORENCE			
	50-5035-27101	Revenue	2023	\$127,130.58
			2022	\$444.68
			2021	\$182.51
			2020	\$131.74
			2019	\$62.58
			2018	\$15.48
			2017	\$41.28
			2016	\$7.63
			2015	\$44.48
			2014	\$28.77
			2013	\$38.53
			2012	\$16.65
			2011	\$23.42
			2010	\$20.35
			2009	\$7.41
			2008	\$10.58
			2007	\$7.01
			2006	\$11.67
			2005	\$14.41
			2004	\$7.30
			2002	(\$0.24)
			2001	\$2.30
			1997	\$3.02
			1996	\$1.06
			1976	\$0.25
	50-5035-27102	Interest Revenue	2022	\$21.21
			2021	\$21.00
			2020	\$23.44
			2019	\$15.05
			2018	\$4.69
			2017	\$15.26
			2016	\$2.82
			2015	\$21.15
			2014	\$15.57
			2013	\$24.16 \$11.56
			2012	\$11.56 \$17.70
			2011 2010	\$17.70 \$16.60
			2010	\$16.60 \$6.51
			2008	\$10.08
			2006	\$7.13
			2007	\$7.13 \$12.56
			2005	\$16.31
			2003	\$8.73
			2002	(\$0.32)
			2002	\$3.22
			1997	\$3.22 \$4.99
			1996	\$1.82
			1976	\$1.02 \$2.25
			Fund Total:	\$128,536.94



Distric	t Total:	\$128,536.94
Totals by Year:	2023	\$127,130.58
	2022	\$465.89
	2021	\$203.51
	2020	\$155.18
	2019	\$77.63
	2018	\$20.17
	2017	\$56.54
	2016	\$10.45
	2015	\$65.63
	2014	\$44.34
	2013	\$62.69
	2012	\$28.21
	2011	\$41.12
	2010	\$36.95
	2009	\$13.92
	2008	\$20.66
	2007	\$14.14
	2006	\$24.23
	2005	\$30.72
	2004	\$16.03
	2002	(\$0.56)
	2001	\$5.52
	1997	\$8.01
	1996	\$2.88
	1976	\$2.50



LANE COUNTY

District	Fund	Account	Description	Year	Period Revenue
CITY OF	JUNCTIO	ON CITY			
	50-5040	CITY OF JUNCTION CITY			
		50-5040-27101	Revenue	2023	\$148,374.02
				2022	\$473.90
				2021	\$189.89
				2020	\$131.45
				2019	\$63.08
				2018	\$15.12
				2017	\$38.91
				2016	\$7.09
				2015	\$40.74
				2014	\$24.55
				2013	\$31.04
				2012	\$15.24
				2011	\$20.78
				2010	\$15.72
				2009	\$5.64
				2008	\$8.02
				2007	\$4.95
				2006	\$8.08
				2005	\$10.29
				2004	\$5.23
				2002	(\$0.17)
				2001	\$1.59
				1997	\$1.84
				1996 1976	\$0.71
		50-5040-27102	Interest Revenue	2022	\$0.13 \$22.61
		30-3040-27 102	interest Revenue	2022	\$21.86
				2020	\$23.40
				2019	\$25.40 \$15.16
				2018	\$4.58
				2017	\$14.38
				2016	\$2.62
				2015	\$19.37
				2014	\$13.29
				2013	\$19.46
				2012	\$10.58
				2011	\$15.71
				2010	\$12.82
				2009	\$4.96
				2008	\$7.47
				2007	\$5.04
				2006	\$8.70
				2005	\$11.64
				2004	\$6.25
				2002	(\$0.22)
				2001	\$2.22
				1997	\$3.04
				1996	\$1.23
				1976	\$1.37
				Fund Total:	\$149,735.38



Distric	t Total:	\$149,735.38	
Totals by Year:	2023	\$148,374.02	
	2022	\$496.51	
	2021	\$211.75	
	2020	\$154.85	
	2019	\$78.24	
	2018	\$19.70	
	2017	\$53.29	
	2016	\$9.71	
	2015	\$60.11	
	2014	\$37.84	
	2013	\$50.50	
	2012	\$25.82	
	2011	\$36.49	
	2010	\$28.54	
	2009	\$10.60	
	2008	\$15.49	
	2007	\$9.99	
	2006	\$16.78	
	2005	\$21.93	
	2004	\$11.48	
	2002	(\$0.39)	
	2001	\$3.81	
	1997	\$4.88	
	1996	\$1.94	
	1976	\$1.50	



LANE COUNTY

District Fund	d Account	Description	Year	Period Revenue
CITY OF LOW	ELL			
50-5	045 CITY OF LOWELL			
	50-5045-27101	Revenue	2023	\$8,156.22
			2022	\$27.39
			2021	\$11.04
			2020	\$6.92
			2019	\$3.32
			2018	\$0.82
			2017	\$2.18
			2016	\$0.40
			2015	\$2.33
			2014	\$1.42
			2013	\$1.83
			2012	\$0.90
			2011	\$1.24
			2010	\$0.93
			2009	\$0.32
			2008	\$0.46
			2007	\$0.30
			2006	\$0.50
			2005	\$0.56
			2004	\$0.28
			2002	\$0.00
			2001	\$0.09
			1997	\$0.11
			1996	\$0.04
			1976	\$0.02
	50-5045-27102	Interest Revenue	2022	\$1.30
			2021	\$1.27
			2020	\$1.22
			2019	\$0.80
			2018	\$0.25
			2017	\$0.81
			2016	\$0.15
			2015	\$1.11
			2014	\$0.77
			2013	\$1.15
			2012	\$0.63
			2011	\$0.94
			2010	\$0.76
			2009	\$0.28
			2008	\$0.43
			2007	\$0.30
			2006	\$0.53
			2005	\$0.64 \$0.34
			2004	\$0.34
			2002	(\$0.01)
			2001	\$0.12 \$0.10
			1997	\$0.19
			1996	\$0.06
			1976	\$0.08
			Fund Total:	\$8,233.74



District Total:		\$8,233.74	
Totals by Year:	2023	\$8,156.22	
	2022	\$28.69	
	2021	\$12.31	
	2020	\$8.14	
	2019	\$4.12	
	2018	\$1.07	
	2017	\$2.99	
	2016	\$0.55	
	2015	\$3.44	
	2014	\$2.19	
	2013	\$2.98	
	2012	\$1.53	
	2011	\$2.18	
	2010	\$1.69	
	2009	\$0.60	
	2008	\$0.89	
	2007	\$0.60	
	2006	\$1.03	
	2005	\$1.20	
	2004	\$0.62	
	2002	(\$0.01)	
	2001	\$0.21	
	1997	\$0.30	
	1996	\$0.10	
	1976	\$0.10	



LANE COUNTY

District	Fund	Account	Description	Year	Period Revenue
CITY OF C	DAKRID	OGE			
	50-5050				
		50-5050-27101	Revenue	2023	\$51,975.70
				2022	\$183.22
				2021	\$71.31
				2020	\$50.93
				2019	\$24.38
				2018	\$5.96
				2017	\$15.84
				2016	\$2.91
				2015	\$16.88
				2014	\$11.12
				2013	\$14.25
				2012	\$7.10
				2011	\$10.01
				2010	\$7.74
				2009	\$2.83
				2008	\$3.99
				2007	\$2.60
				2006	\$4.34
				2005	\$5.53
				2004	\$2.84
				2002	(\$0.09)
				2001	\$0.92
				1997	\$1.25
				1996	\$0.49
				1976	\$0.26
		50-5050-27102	Interest Revenue	2022	\$8.74
				2021	\$8.20
				2020	\$9.07
				2019	\$5.86
			2018	\$1.81	
			2017	\$5.86	
				2016	\$1.08
				2015	\$8.03
				2014	\$6.01
				2013	\$8.93
				2012	\$4.93
				2011	\$7.56
				2010	\$6.31
				2009	\$2.48
				2008	\$3.79
				2007	\$2.64
				2006	\$4.67
				2005	\$6.26
				2004	\$3.40
				2002	(\$0.13)
				2001	\$1.29
				1997	\$2.06
				1996	\$0.84
				1976	\$0.93
				_	\$52,532.93

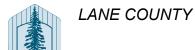


District Total:		\$52,532.93
Totals by Year:	2023	\$51,975.70
	2022	\$191.96
	2021	\$79.51
	2020	\$60.00
	2019	\$30.24
	2018	\$7.77
	2017	\$21.70
	2016	\$3.99
	2015	\$24.91
	2014	\$17.13
	2013	\$23.18
	2012	\$12.03
	2011	\$17.57
	2010	\$14.05
	2009	\$5.31
	2008	\$7.78
	2007	\$5.24
	2006	\$9.01
	2005	\$11.79
	2004	\$6.24
	2002	(\$0.22)
	2001	\$2.21
	1997	\$3.31
	1996	\$1.33
	1976	\$1.19



LANE COUNTY

District Fund	Account	Description	Year	Period Revenue
CITY OF SPRIN	GFIELD			
50-50	55 CITY OF SPRINGFIELD			
	50-5055-27101	Revenue	2023	\$1,603,366.13
			2022	\$5,642.53
			2021	\$2,194.78
			2020	\$1,580.80
			2019	\$767.61
			2018	\$178.25
			2017	\$464.72
			2016	\$87.04
			2015	\$501.04
			2014	\$327.83
			2013	\$412.26
			2012	\$201.77
			2011	\$278.59
			2010	\$212.46
			2009	\$79.13
			2008	\$112.00
			2007	\$65.27
			2006	\$104.67
			2005	\$129.58
			2004	\$65.70
			2002	(\$1.80)
			2001	\$16.92
			1997	\$21.55
			1996	\$7.74
			1976	\$3.74
	50-5055-27102	Interest Revenue	2022	\$269.16
			2021	\$252.48
			2020	\$281.36
			2019	\$184.53
			2018	\$53.90
			2017	\$171.77
			2016	\$32.21
			2015	\$238.24
			2014	\$177.37
			2013	\$258.50
			2012	\$140.07
			2011	\$210.54
			2010	\$173.28
			2009	\$69.54
			2008	\$102.51
			2007	\$66.38
			2006	\$112.74
			2005	\$146.70
			2004	\$78.59
			2002	(\$2.41)
			2001	\$23.72
			1997	\$35.64
			1996	\$13.34
			1976	\$16.04
			Fund Total:	\$1,619,926.51



	_	
District Total:		\$1,619,926.51
Totals by Year:	2023	\$1,603,366.13
	2022	\$5,911.69
	2021	\$2,447.26
	2020	\$1,862.16
	2019	\$952.14
	2018	\$232.15
	2017	\$636.49
	2016	\$119.25
	2015	\$739.28
	2014	\$505.20
	2013	\$670.76
	2012	\$341.84
	2011	\$489.13
	2010	\$385.74
	2009	\$148.67
	2008	\$214.51
	2007	\$131.65
	2006	\$217.41
	2005	\$276.28
	2004	\$144.29
	2002	(\$4.21)
	2001	\$40.64
	1997	\$57.19
	1996	\$21.08
	1976	\$19.78



LANE COUNTY

District	Fund	Account	Description	Year	Period Revenue
CITY OF	VENETA	4			
	50-5060	CITY OF VENETA			
		50-5060-27101	Revenue	2023	\$80,068.96
				2022	\$276.99
				2021	\$110.73
				2020	\$77.67
				2019	\$36.73
				2018	\$9.09
				2017	\$24.43
				2016	\$4.39
				2015	\$25.42
				2014	\$15.37
				2013	\$19.29
				2012	\$10.04
				2011	\$14.06
				2010	\$10.58
				2009	\$3.62
				2008	\$5.07
				2007	\$3.26
				2006	\$5.05
				2005	\$5.85
				2004	\$2.79
				2002	(\$0.08)
				2001	\$0.73
				1997	\$0.91
				1996	\$0.37
				1976	\$0.08
		50-5060-27102	Interest Revenue	2022	\$13.21
				2021	\$12.74
				2020	\$13.82
				2019	\$8.83
				2018	\$2.74
				2017	\$9.03
				2016	\$1.62
				2015	\$12.09
				2014	\$8.32
				2013	\$12.10
				2012	\$6.97
				2011	\$10.63
				2010	\$8.63
				2009	\$3.18
				2008	\$4.78 \$2.21
				2007	\$3.31 \$5.44
				2006	\$5.44 \$6.63
				2005 2004	\$6.63 \$3.33
				2002	(\$0.10) \$1.04
				2001	\$1.04 \$1.51
				1997	\$1.51 \$0.64
				1996 1976	\$0.64 \$0.68
				Fund Total:	\$80,882.57



District Total:		400,000,57
Distric	t iotai:	\$80,882.57
Totals by Year:	2023	\$80,068.96
	2022	\$290.20
	2021	\$123.47
	2020	\$91.49
	2019	\$45.56
	2018	\$11.83
	2017	\$33.46
	2016	\$6.01
	2015	\$37.51
	2014	\$23.69
	2013	\$31.39
	2012	\$17.01
	2011	\$24.69
	2010	\$19.21
	2009	\$6.80
	2008	\$9.85
	2007	\$6.57
	2006	\$10.49
	2005	\$12.48
	2004	\$6.12
	2002	(\$0.18)
	2001	\$1.77
	1997	\$2.42
	1996	\$1.01
	1976	\$0.76



LANE COUNTY

District Fund Account	Description	Year	Period Revenue
CITY OF WESTFIR			
50-5065 CITY OF WESTFIR			
50-5065-27101	Revenue	2023	\$6,033.70
		2022	\$21.65
		2021	\$8.48
		2020	\$6.12
		2019	\$2.94
		2018	\$0.72
		2017	\$1.94
		2016	\$0.37
		2015	\$2.19
		2014	\$1.30
		2013	\$1.61
		2012	\$0.77
		2011	\$1.08
		2010	\$0.82
		2009	\$0.29
		2008	\$0.44
		2007	\$0.29
		2006	\$0.48
		2005	\$0.60
		2004	\$0.31
		2002	(\$0.01
		2001	\$0.10
		1997	\$0.11
50 5005 07400		1996	\$0.04
50-5065-27102	Interest Revenue	2022	\$1.03
		2021	\$0.97
		2020	\$1.08
		2019	\$0.70
		2018	\$0.22
		2017	\$0.72
		2016	\$0.14
		2015 2014	\$1.04 \$0.71
		2013	\$0.71 \$1.01
		2012 2011	\$0.53 \$0.82
		2010	\$0.62 \$0.68
		2009	\$0.06 \$0.26
		2008	\$0.20 \$0.41
		2007	\$0.29
		2006	\$0.52
		2005	\$0.68
		2004	\$0.37
		2004	(\$0.01)
		2002	\$0.14
		1997	\$0.14
		1996	\$0.08
		1976	\$0.08
		10.0	ψ0.00



Distric	t Total:	\$6,099.00
Totals by Year:	2023	\$6,033.70
	2022	\$22.68
	2021	\$9.45
	2020	\$7.20
	2019	\$3.64
	2018	\$0.94
	2017	\$2.66
	2016	\$0.51
	2015	\$3.23
	2014	\$2.01
	2013	\$2.62
	2012	\$1.30
	2011	\$1.90
	2010	\$1.50
	2009	\$0.55
	2008	\$0.85
	2007	\$0.58
	2006	\$1.00
	2005	\$1.28
	2004	\$0.68
	2002	(\$0.02)
	2001	\$0.24
	1997	\$0.30
	1996	\$0.12
	1976	\$0.08



Fund Revenue Distribution For Period

District	Fund	Account	Description	Year	Period Revenue
DO NOT	USE - S	EE CIFLO			_
	50-5042	CITY OF FLORENCE - LOCAL OPTIO	N		
		50-5042-27101	Revenue	1976	\$6.42
				Fund Total:	\$6.42
				District Total:	\$6.42
				Totals by Year: 1976	\$6.42



LANE COUNTY

Fund Revenue Distribution For Period

From 11-20-2023 To 11-24-2023

District Fund Account	Description	Year	Period Revenue
EUG TAX 13			
50-5036 EUG TAX 13			
50-5036-27101	Revenue	1997	\$0.04
		1996	\$0.01
50-5036-27102	Interest Revenue	1997	\$0.06
		1996	\$0.02
		1976	\$0.03
		Fund Total:	\$0.16
		District Total:	\$0.16
		Totals by Year: 1997	\$0.10
		1996	\$0.03
		1976	\$0.03

Page 1



LANE COUNTY

Fund Revenue Distribution For Period

District	Fund	Account	Description	Year	Period Revenue
EUG93-	06TD				
	50-503	9 EUG93-06TD			
		50-5039-27101	Revenue	1997	\$0.02
		50-5039-27102	Interest Revenue	1997	\$0.04
				1996	\$0.01
				1976	\$0.02
				Fund Total:	\$0.09
				District Total:	\$0.09
				Totals by Year: 1997	\$0.06
				1996	\$0.01
				1976	\$0.02



LANE COUNTY

Fund Revenue Distribution For Period

District	Fund	Account	Description		Year	Period Revenue
EUG97-0	5TD					
	50-5041	EUG97-05TD				
		50-5041-27101	Revenue		1997	\$0.01
		50-5041-27102	Interest Revenue		1997	\$0.02
					1996	\$0.01
					1976	\$0.01
				Fund	Total:	\$0.05
				District	Total:	\$0.05
				Totals by Year:	1997	\$0.03
					1996	\$0.01
					1976	\$0.01



LANE COUNTY

Fund Revenue Distribution For Period

District	Fund	Account	Description		Year	Period Revenue
EUGENE	≣ 10					
	50-5037	ZEUGENE 10 - GENERAL FUND				
		50-5037-27101	Revenue		1997	\$0.02
					1996	\$0.01
		50-5037-27102	Interest Revenue		1997	\$0.03
					1996	\$0.01
					1976	\$0.01
				Fund	Total:	\$0.08
				District	Total:	\$0.08
				Totals by Year:	1997	\$0.05
					1996	\$0.02
					1976	\$0.01



Fund Revenue Distribution For Period

From 11-20-2023 To 11-24-2023

District Fund Account	Description	Year	Period Revenue
EUGENE TD93-06			_
50-5038 EUGENE TD93-06			
50-5038-27101	Revenue	1997	\$0.10
		1996	\$0.03
50-5038-27102	Interest Revenue	1997	\$0.16
		1996	\$0.05
		1976	\$0.07
		Fund Total:	\$0.41
		District Total:	\$0.41
		Totals by Year: 1997	\$0.26
		1996	\$0.08
		1976	\$0.07

Page 1



LANE COUNTY

District Fund	Account	Description	Year	Period Revenue
BAILEY SPENCE	R RURAL FIRE PROTECTION DIS			
60-600	4 BAILEY SPENCER RFPD			
	60-6004-27101	Revenue	2023	\$7,194.83
			2022	\$23.42
			2021	\$9.24
			2020	\$6.63
			2019	\$3.19
			2018	\$0.79
			2017	\$2.08
			2016	\$0.38
			2015	\$2.16
			2014	\$1.31
			2013	\$1.70
			2012	\$0.82
			2011	\$1.11
			2010	\$0.83
			2009	\$0.31
			2008	\$0.44
			2007	\$0.29
			2006	\$0.49
			2005	\$0.61
			2004	\$0.31
			2002	(\$0.01)
			2001	\$0.10
			1997	\$0.12
			1996	\$0.04
	00 0004 07400	Internet Devenue	1976	\$0.04
	60-6004-27102	Interest Revenue	2022 2021	\$1.13 \$1.06
			2021	\$1.18
			2020	\$0.77
			2018	\$0.77
			2017	\$0.24
			2016	\$0.14
			2015	\$1.03
			2014	\$0.71
			2013	\$1.07
			2012	\$0.57
			2011	\$0.84
			2010	\$0.69
			2009	\$0.27
			2008	\$0.42
			2007	\$0.30
			2006	\$0.53
			2005	\$0.70
			2004	\$0.38
			2002	(\$0.01)
			2001	\$0.14
			1997	\$0.20
			1996	\$0.07
			1976	\$0.09



District Total:		\$7,264.52
Totals by Year:	2023	\$7,194.83
	2022	\$24.55
	2021	\$10.30
	2020	\$7.81
	2019	\$3.96
	2018	\$1.03
	2017	\$2.85
	2016	\$0.52
	2015	\$3.19
	2014	\$2.02
	2013	\$2.77
	2012	\$1.39
	2011	\$1.95
	2010	\$1.52
	2009	\$0.58
	2008	\$0.86
	2007	\$0.59
	2006	\$1.02
	2005	\$1.31
	2004	\$0.69
	2002	(\$0.02)
	2001	\$0.24
	1997	\$0.32
	1996	\$0.11
	1976	\$0.13



istrict Fund	Account	Description	Year	Period Revenue
OBURG RURA	FIRE PROTECTION DISTRICT			
60-600	COBURG RFPD			
	60-6008-27101	Revenue	2023	\$32,772.09
			2022	\$113.75
			2021	\$45.04
			2020	\$32.22
			2019	\$15.05
			2018	\$3.58
			2017	\$7.88
		2016	\$1.44	
			2015	\$8.27
			2014	\$4.86
			2013	\$5.88
			2012	\$3.12
			2011	\$4.32
			2010	\$3.39
			2009	\$1.22
			2008	\$1.83
			2007	\$1.20
			2006	\$1.98
			2005	\$2.51
			2004	\$1.25
			2002	(\$0.04)
			2001	\$0.37
			1997	\$0.43
			1996	\$0.15
			1976	\$0.02
	60-6008-27102	Interest Revenue	2022	\$5.44
	00 0000 202		2021	\$5.19
			2020	\$5.73
			2019	\$3.62
			2018	\$1.08
			2017	\$2.91
			2016	\$0.53
			2015	\$3.93
			2014	\$2.63
			2013	\$3.69
			2012	\$2.17
			2011	\$3.27
			2010	\$2.75
			2009	\$1.08
			2008	\$1.74
			2007	\$1.74
			2006	\$2.14
			2005	\$2.14 \$2.84
			2003	\$2.64 \$1.50
			2004	(\$0.06)
			2002	\$0.52
			200 i 1997	\$0.52 \$0.71
				\$0.71 \$0.25
			1996 1976	\$0.25 \$0.32
			1976	φυ.32
			Fund Total:	\$33,087.01



LANE COUNTY

District Fund	Account	Description	Year	Period Revenue
	62-6008-27101	Revenue	2017	\$1.00
			2016	\$0.16
			2015	\$0.97
			2014	\$0.71
			2013	\$1.00
			2012	\$0.58
			2011	\$0.83
			2010	\$0.66
			2009	\$0.25
			2008	\$0.38
			2007	\$0.28
			2006	\$0.48
			2005	\$0.75
			2004	\$0.42
			1997	\$0.04
			1996	\$0.01
	62-6008-27102	Interest Revenue	2017	\$0.37
			2016	\$0.06
			2015	\$0.46
			2014	\$0.39
			2013	\$0.62
			2012	\$0.40
			2011	\$0.63
			2010	\$0.54
			2009	\$0.23
			2008	\$0.37
			2007	\$0.28
			2006 2005	\$0.52
				\$0.85
			2004	\$0.50
			1997	\$0.06
			1996	\$0.02
			1976	\$0.03
			Fund Total:	\$14.85



Distric	t Total:	\$33,101.86
Totals by Year:	2023	\$32,772.09
	2022	\$119.19
	2021	\$50.23
	2020	\$37.95
	2019	\$18.67
	2018	\$4.66
	2017	\$12.16
	2016	\$2.19
	2015	\$13.63
	2014	\$8.59
	2013	\$11.19
	2012	\$6.27
	2011	\$9.05
	2010	\$7.34
	2009	\$2.78
	2008	\$4.32
	2007	\$2.98
	2006	\$5.12
	2005	\$6.95
	2004	\$3.67
	2002	(\$0.10)
	2001	\$0.89
	1997	\$1.24
	1996	\$0.43
	1976	\$0.37



LANE COUNTY

District	Fund	Account	Description		Year	Period Revenue
CRESW	ELL RUR 60-6012	AL FIRE PROTECTION DISTRICT CRESWELL RFPD				
		60-6012-27101	Revenue		2002	(\$0.04)
					2001	\$0.41
					1997	\$0.47
					1996	\$0.08
					1976	\$0.03
		60-6012-27102	Interest Revenue		2002	(\$0.06)
					2001	\$0.57
					1997	\$0.78
					1996	\$0.14
					1976	\$0.35
				Fund	d Total:	\$2.73
				Distric	t Total:	\$2.73
				Totals by Year:	2002	(\$0.10)
					2001	\$0.98
					1997	\$1.25
					1996	\$0.22
					1976	\$0.38



LANE COUNTY

District	Fund	Account	Description	Year	Period Revenue
		FIRE PROTECTION DISTRICT			
	60-6020	DEXTER RFPD			
		60-6020-27101	Revenue	2023	\$21,904.42
				2022	\$76.51
				2021	\$23.82
				2020	\$17.08
				2019	\$8.03
				2018	\$1.98
				2017	\$5.35
				2016	\$0.98
				2015	\$5.65
				2014	\$3.43
				2013	\$4.34
				2012	\$2.14
				2011	\$3.73
				2010	\$2.85
				2009	\$1.04
				2008	\$1.51
				2007	\$1.01
				2006	\$1.13
				2005	\$1.41
				2004	\$0.72
				2002	(\$0.02)
				2001	\$0.19
				1997	\$0.25
				1996	\$0.10
				1976	\$0.02
		60-6020-27102	Interest Revenue	2022	\$3.65
				2021	\$2.74
				2020	\$3.03
				2019	\$1.93
				2018	\$0.60
				2017	\$1.98
				2016	\$0.36
				2015	\$2.69
				2014	\$1.86
				2013	\$2.72
				2012	\$1.48
				2011	\$2.82
				2010	\$2.32
				2009	\$0.91
				2008	\$1.45
				2007	\$1.03
				2006	\$1.21
				2005	\$1.59
				2004	\$0.86
				2002	(\$0.02) \$0.27
				2001	\$0.27 \$0.42
				1997	\$0.42 \$0.18
				1996 1976	\$0.18 \$0.10
				1970	\$0.19
				Fund Total:	\$22,103.94



Distric	t Total:	\$22,103.94
Totals by Year:	2023	\$21,904.42
	2022	\$80.16
	2021	\$26.56
	2020	\$20.11
	2019	\$9.96
	2018	\$2.58
	2017	\$7.33
	2016	\$1.34
	2015	\$8.34
	2014	\$5.29
	2013	\$7.06
	2012	\$3.62
	2011	\$6.55
	2010	\$5.17
	2009	\$1.95
	2008	\$2.96
	2007	\$2.04
	2006	\$2.34
	2005	\$3.00
	2004	\$1.58
	2002	(\$0.04)
	2001	\$0.46
	1997	\$0.67
	1996	\$0.28
	1976	\$0.21



LANE COUNTY

District	Fund	Account	Description	Year	Period Revenue
EUGENE	RURAL	FIRE PROTECTION DISTRICT	1		
	60-6028				
		60-6028-27101	Revenue	2023	\$18,465.80
				2022	\$64.30
				2021	\$25.26
				2020	\$18.48
				2019	\$8.73
				2018	\$2.17
				2017	\$5.70
				2016	\$1.05
				2015	\$6.05
				2014	\$3.58
				2013	\$4.23
				2012	\$1.80
				2011	\$2.22
				2010	\$1.69
				2009	\$0.70
				2008	\$1.00
				2007	\$0.83
				2006	\$1.35
				2005	\$1.72
				2004	\$0.59
				2002	(\$0.02)
				2001	\$0.26
				1997	\$0.32
				1996	\$0.10
				1976	\$0.03
		60-6028-27102	Interest Revenue	2022	\$3.06
				2021	\$2.90
				2020	\$3.29
				2019	\$2.10
				2018	\$0.66
				2017	\$2.11
				2016	\$0.39
				2015	\$2.87
				2014	\$1.94
				2013	\$2.65
				2012	\$1.24
				2011	\$1.68
				2010	\$1.38
				2009	\$0.61
				2008	\$1.03
				2007	\$0.85
				2006	\$1.46
				2005	\$1.94
				2004	\$0.71
				2002	(\$0.04)
				2001	\$0.36
				1997	\$0.52
				1996	\$0.18
				1976	\$0.24
				Fund Total:	\$18,652.07



Distric	t Total:	\$18,652.07
Totals by Year:	2023	\$18,465.80
	2022	\$67.36
	2021	\$28.16
	2020	\$21.77
	2019	\$10.83
	2018	\$2.83
	2017	\$7.81
	2016	\$1.44
	2015	\$8.92
	2014	\$5.52
	2013	\$6.88
	2012	\$3.04
	2011	\$3.90
	2010	\$3.07
	2009	\$1.31
	2008	\$2.03
	2007	\$1.68
	2006	\$2.81
	2005	\$3.66
	2004	\$1.30
	2002	(\$0.06)
	2001	\$0.62
	1997	\$0.84
	1996	\$0.28
	1976	\$0.27



LANE COUNTY

District Fu	nd Account	Description	Year	Period Revenue
GOSHEN RU	IRAL FIRE PROTECTION DISTRIC	т		
60-	-6032 GOSHEN RFPD			
	60-6032-27101	Revenue	2023	\$26,534.65
			2022	\$91.59
			2021	\$35.54
			2020	\$25.53
			2019	\$15.25
			2018	\$3.78
			2017	\$10.08
			2016	\$1.87
			2015	\$10.77
			2014	\$6.57
			2013	\$8.38
			2012	\$4.11
			2011	\$4.34
			2010	\$3.32
			2009	\$1.22
			2008	\$1.77
			2007	\$1.20
			2006	\$1.87
			2005	\$2.30
			2004	\$1.17
			2002	(\$0.04)
			2001	\$0.37
			1997	\$0.44
			1996	\$0.17
			1976	\$0.05
	60-6032-27102	Interest Revenue	2022	\$4.37
			2021	\$4.08
			2020	\$4.55
			2019	\$3.66
			2018	\$1.15
			2017	\$3.72
			2016	\$0.69 \$5.43
			2015 2014	\$5.12 \$3.56
			2014	\$5.26
			2013	\$2.85
			2012	\$3.28
			2010	\$2.70
			2009	\$1.07
			2008	\$1.69
			2007	\$1.22
			2006	\$2.01
			2005	\$2.60
			2004	\$1.40
			2002	(\$0.06)
			2001	\$0.52
			1997	\$0.72
			1996	\$0.30
			1976	\$0.33
			Fund Total:	\$26,823.09



Distric	t Total:	\$26,823.09
Totals by Year:	2023	\$26,534.65
	2022	\$95.96
	2021	\$39.62
	2020	\$30.08
	2019	\$18.91
	2018	\$4.93
	2017	\$13.80
	2016	\$2.56
	2015	\$15.89
	2014	\$10.13
	2013	\$13.64
	2012	\$6.96
	2011	\$7.62
	2010	\$6.02
	2009	\$2.29
	2008	\$3.46
	2007	\$2.42
	2006	\$3.88
	2005	\$4.90
	2004	\$2.57
	2002	(\$0.10)
	2001	\$0.89
	1997	\$1.16
	1996	\$0.47
	1976	\$0.38



LANE COUNTY

District	Fund	Account	Description	Year	Period Revenue
HAZELD	ELL RUF	RAL FIRE PROTECTION DISTRICT			
	60-6034	HAZELDELL RFPD			
		60-6034-27101	Revenue	2023	\$7,533.67
				2022	\$26.44
				2021	\$10.59
				2020	\$7.58
				2019	\$3.57
				2018	\$0.88
				2017	\$2.37
				2016	\$0.43
				2015	\$2.50
				2014	\$1.01
				2013	\$1.92
				2012	\$0.95
				2011	\$1.34
				2010	\$1.03
				2009	\$0.37
				2008	\$0.53
				2007	\$0.35
				2006	\$0.60
				2005	\$0.76
				2004	\$0.40
		60-6034-27102	Interest Revenue	2022	\$1.26
				2021	\$1.22
				2020	\$1.34
				2019	\$0.85
				2018	\$0.27
				2017	\$0.88
				2016	\$0.16
				2015	\$1.19
				2014	\$0.55
				2013	\$1.20
				2012	\$0.66
				2011	\$1.02
				2010	\$0.84
				2009	\$0.32
				2008	\$0.51
				2007	\$0.36
				2006	\$0.64
				2005	\$0.86
				2004	\$0.48
				Fund Total:	\$7,611.90



Fund Revenue Distribution For Period From 11-20-2023 To 11-24-2023

District Fund Period Revenue Account Description Year \$7,611.90 **District Total:** 2023 \$7,533.67 Totals by Year: 2022 \$27.70 2021 \$11.81 2020 \$8.92 2019 \$4.42 2018 \$1.15 2017 \$3.25 2016 \$0.59 2015 \$3.69 2014 \$1.56 2013 \$3.12 2012 \$1.61 2011 \$2.36 2010 \$1.87 2009 \$0.69 2008 \$1.04

2007

2006

2005

2004

\$0.71

\$1.24

\$1.62

\$0.88



LANE COUNTY

District Fund	Account	Description	Year	Period Revenue
JUNCTION CIT	Y RURAL FIRE PROTECTION DIST			
60-60	36 JUNCTION CITY RFPD			
	60-6036-27101	Revenue	2023	\$69,333.02
			2022	\$229.85
			2021	\$91.15
			2020	\$64.19
			2019	\$30.64
			2018	\$7.41
			2017	\$19.41
			2016	\$3.54
			2015	\$20.65
			2014	\$15.46
			2013	\$19.69
			2012	\$9.95
			2011	\$9.48
			2010	\$7.19
			2009	\$2.69
			2008	\$3.88
			2007	\$2.84
			2006	\$4.56
			2005	\$6.01
			2004	\$1.81
			2002	(\$0.06)
			2001	\$0.30
			1997	\$0.38
			1996	\$0.14
			1976	\$0.06
	60-6036-27102	Interest Revenue	2022	\$10.97
			2021	\$10.49
			2020	\$11.43
			2019	\$7.37
			2018	\$2.24
			2017	\$7.18
			2016	\$1.31
			2015	\$9.82
			2014	\$8.36
			2013	\$12.35
			2012	\$6.91
			2011	\$7.16
			2010	\$5.86
			2009	\$2.37
			2008	\$3.82
			2007	\$2.89
			2006	\$4.91
			2005	\$6.81
			2004	\$2.17
			2002	(\$0.08)
			2001	\$0.43
			1997	\$0.64
			1996	\$0.24
			1976	\$0.29
			Fund Total:	\$70,010.18



Distric	t Total:	\$70,010.18
Totals by Year:	2023	\$69,333.02
	2022	\$240.82
	2021	\$101.64
	2020	\$75.62
	2019	\$38.01
	2018	\$9.65
	2017	\$26.59
	2016	\$4.85
	2015	\$30.47
	2014	\$23.82
	2013	\$32.04
	2012	\$16.86
	2011	\$16.64
	2010	\$13.05
	2009	\$5.06
	2008	\$7.70
	2007	\$5.73
	2006	\$9.47
	2005	\$12.82
	2004	\$3.98
	2002	(\$0.14)
	2001	\$0.73
	1997	\$1.02
	1996	\$0.38
	1976	\$0.35



LANE COUNTY

District Fund Account	Description	Year	Period Revenue
LAKE CREEK RURAL FIRE PROTECTION DIST			
60-6039 LAKE CREEK RFPD			
60-6039-27101	Revenue	2023	\$5,837.66
		2022	\$20.11
		2021	\$7.90
		2020	\$5.62
		2019	\$2.68
		2018	\$0.65
		2017	\$1.80
		2016	\$0.34
		2015	\$1.98
		2014	\$1.19
		2013	\$1.46
		2012	\$0.75
		2011	\$0.98
		2010	\$0.76
		2009	\$0.27
		2008	\$0.41
		2007	\$0.27
		2006	\$0.44
		2005	\$0.57
		2004	\$0.29
		2002	(\$0.01
		2001	\$0.09
		1997	\$0.12
		1996	\$0.04
60-6039-27102	Interest Revenue	2022	\$0.97
		2021	\$0.92
		2020	\$1.01
		2019	\$0.65
		2018	\$0.20
		2017	\$0.67
		2016	\$0.13
		2015	\$0.94
		2014	\$0.65
		2013	\$0.91
		2012	\$0.52
		2011	\$0.74
		2010	\$0.63
		2009	\$0.25
		2008	\$0.39
		2007	\$0.28
		2006	\$0.48
		2005	\$0.65
		2004	\$0.35
		2002	(\$0.01
		2001	\$0.13
		1997	\$0.20
		1996	\$0.07
		1976	\$0.09
		Fund Total:	\$5,898.19



District Total:		\$5,898.19
Totals by Year:	2023	\$5,837.66
	2022	\$21.08
	2021	\$8.82
	2020	\$6.63
	2019	\$3.33
	2018	\$0.85
	2017	\$2.47
	2016	\$0.47
	2015	\$2.92
	2014	\$1.84
	2013	\$2.37
	2012	\$1.27
	2011	\$1.72
	2010	\$1.39
	2009	\$0.52
	2008	\$0.80
	2007	\$0.55
	2006	\$0.92
	2005	\$1.22
	2004	\$0.64
	2002	(\$0.02)
	2001	\$0.22
	1997	\$0.32
	1996	\$0.11
	1976	\$0.09



District	Fund	Account	Description	Year	Period Revenue
LANE FI	IRE AUTH	IORITY			
	60-6030	LANE COUNTY FIRE DISTRICT #1			
		60-6030-27101	Revenue	2016	\$7.27
				2015	\$41.85
				2014	\$25.56
				2013	\$32.19
				2012	\$15.67
				2011	\$21.99
				2010	\$16.75
				2009	\$6.05
				2008	\$8.76
				2007	\$5.76
				2006	\$9.46
				2005	\$11.65
				2004	\$5.85
				2002	(\$0.19) \$1.74
				2001 1997	\$1.74 \$2.14
				1996	\$2.14 \$0.84
				1976	\$0.04
		60-6030-27102	Interest Revenue	2016	\$2.69
		00-0000-27 102	interest revenue	2015	\$19.90
				2014	\$13.82
				2013	\$20.18
				2012	\$10.88
				2011	\$16.62
				2010	\$13.66
				2009	\$5.32
				2008	\$8.33
				2007	\$5.86
				2006	\$10.19
				2005	\$13.19
				2004	\$7.00
				2002	(\$0.26)
				2001	\$2.44
				1997	\$3.53
				1996	\$1.45
				1976	\$1.59
				Fund Total:	\$369.76
	60-6040		Devenue	0000	#265 444 62
		60-6040-27101	Revenue	2023 2022	\$265,111.63 \$928.49
				2022	\$926.49 \$486.44
				2020	\$221.32
				2019	\$105.44
				2018	\$26.20
				2017	\$69.77
				2016	\$5.38
				2015	\$30.73
				2014	\$17.40
				2013	\$22.35
				2012	\$10.77
				2011	\$14.82



District F	Fund	Account	Description	Year	Period Revenue
		60-6040-27101	Revenue	2010	\$11.61
				2009	\$4.31
				2008	\$6.03
				2007	\$4.05
				2006	\$6.67
				2005	\$8.47
				2004	\$4.26
				2002	(\$0.14)
				2001	\$1.32
				1997	\$1.64
				1996	\$0.58
		60-6040-27102	Interest Revenue	2022	\$44.29
				2021	\$36.27
				2020	\$39.39
				2019	\$25.35
				2018	\$7.92
				2017	\$25.79
				2016	\$1.99
				2015	\$14.61
				2014	\$9.42
				2013	\$14.02
				2012	\$7.47
				2011	\$11.20
				2010	\$9.46
				2009	\$3.78
				2008	\$5.77
				2007	\$4.12
				2006	\$7.19
				2005	\$9.59
				2004	\$5.10
				2002	(\$0.20)
				2001	\$1.85
				1997	\$2.72
				1996	\$1.01
				1976	\$1.22
				Fund Total:	\$267,388.87



	=	
Distric	t Total:	\$267,758.63
Totals by Year:	2023	\$265,111.63
	2022	\$972.78
	2021	\$522.71
	2020	\$260.71
	2019	\$130.79
	2018	\$34.12
	2017	\$95.56
	2016	\$17.33
	2015	\$107.09
	2014	\$66.20
	2013	\$88.74
	2012	\$44.79
	2011	\$64.63
	2010	\$51.48
	2009	\$19.46
	2008	\$28.89
	2007	\$19.79
	2006	\$33.51
	2005	\$42.90
	2004	\$22.21
	2002	(\$0.79)
	2001	\$7.35
	1997	\$10.03
	1996	\$3.88
	1976	\$2.84



LANE COUNTY

District Fund Account	Description	Year	Period Revenue
LORANE RURAL FIRE PROTECTION DISTRICT			
60-6042 LORANE RFPD			
60-6042-27101	Revenue	2023	\$5,153.31
		2022	\$17.78
		2021	\$7.00
		2020	\$5.01
		2019	\$2.39
		2018	\$0.61
		2017	\$1.61
		2016	\$0.34
		2015	\$1.97
		2014	\$1.24
		2013	\$1.55
		2012	\$0.76
		2011	\$1.15
		2010	\$0.85
		2009	\$0.32
		2008	\$0.63
		2007	\$0.43
		2006	\$0.74
		2005	\$0.92
		2004	\$0.47
		2002	(\$0.02
		2001	\$0.12
		1997	\$0.15
00 0040 07400	Internal December	1996	\$0.05
60-6042-27102	Interest Revenue	2022	\$0.85
		2021	\$0.81
		2020	\$0.90
		2019 2018	\$0.57 \$0.18
		2016	\$0.10 \$0.60
		2017	\$0.00 \$0.12
		2015	\$0.12 \$0.93
		2013	\$0.93 \$0.68
		2013	\$0.00 \$0.97
		2012	\$0.57 \$0.53
		2012	\$0.87
		2010	\$0.70
		2009	\$0.76 \$0.28
		2008	\$0.61
		2007	\$0.44
		2006	\$0.79
		2005	\$1.04
		2004	\$0.57
		2002	(\$0.03
		2002	\$0.17
		1997	\$0.25
		1996	\$0.09
		1976	\$0.11
		1010	ψ0.11



Distric	t Total:	\$5,212.41
Totals by Year:	2023	\$5,153.31
	2022	\$18.63
	2021	\$7.81
	2020	\$5.91
	2019	\$2.96
	2018	\$0.79
	2017	\$2.21
	2016	\$0.46
	2015	\$2.90
	2014	\$1.92
	2013	\$2.52
	2012	\$1.29
	2011	\$2.02
	2010	\$1.55
	2009	\$0.60
	2008	\$1.24
	2007	\$0.87
	2006	\$1.53
	2005	\$1.96
	2004	\$1.04
	2002	(\$0.05)
	2001	\$0.29
	1997	\$0.40
	1996	\$0.14
	1976	\$0.11



District Fund Ac	count	Description	Year	Period Revenue
	E PROTECTION DISTRICT			
	OWELL RFPD			
60	6044-27101	Revenue	2023	\$25,836.91
			2022	\$85.92
			2021	\$34.01
			2020	\$23.25
			2019	\$11.02
			2018	\$2.71
			2017	\$7.19
			2016	\$1.31
			2015	\$7.48
			2014	\$4.54
			2013	\$5.73
			2012	\$2.91
			2011	\$4.05
			2010	\$3.36
			2009	\$1.25
			2008	\$1.83
			2007	\$1.24
			2006	\$2.05
			2005	\$2.56
			2004	\$1.30
			2002	(\$0.04)
			2001	\$0.43
			1997	\$0.38
			1996	\$0.14
			1976	\$0.03
60	6044-27102	Interest Revenue	2022	\$4.11
			2021	\$3.92
			2020	\$4.13
			2019	\$2.65
			2018	\$0.82
			2017	\$2.66
			2016	\$0.48
			2015	\$3.55
			2014	\$2.46
			2013	\$3.59
			2012	\$2.02
			2011	\$3.06
			2010	\$2.73
			2009	\$1.10
			2008	\$1.76
			2007	\$1.26
			2006	\$2.21
			2005	\$2.90
			2004	\$1.55
			2002	(\$0.06)
			2001	\$0.61
			1997	\$0.64
			1996	\$0.24
			1976	\$0.29
			Fund Total:	\$26,090.24



Distric	t Total:	\$26,090.24
Totals by Year:	2023	\$25,836.91
	2022	\$90.03
	2021	\$37.93
	2020	\$27.38
	2019	\$13.67
	2018	\$3.53
	2017	\$9.85
	2016	\$1.79
	2015	\$11.03
	2014	\$7.00
	2013	\$9.32
	2012	\$4.93
	2011	\$7.11
	2010	\$6.09
	2009	\$2.35
	2008	\$3.59
	2007	\$2.50
	2006	\$4.26
	2005	\$5.46
	2004	\$2.85
	2002	(\$0.10)
	2001	\$1.04
	1997	\$1.02
	1996	\$0.38
	1976	\$0.32



LANE COUNTY

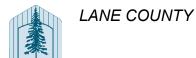
District	Fund	Account	Description	Year	Period Revenue
MAPLET	ON FIRE	DEPARTMENT			
	60-6060				
		60-6060-27101	Revenue	2023	\$4,213.44
				2022	\$14.82
				2021	\$5.79
				2020	\$4.20
				2019	\$2.02
				2018	\$0.51
				2017	\$2.02
				2016	\$0.38
				2015	\$2.16
				2014	\$1.28
				2013	\$1.67
				2012	\$0.83
				2011	\$1.14
				2010	\$0.90
				2009	\$0.33
				2008	\$0.49
				2007	\$0.32
				2006	\$0.35
				2005	\$0.46
				2004	\$0.23
				2002	(\$0.01)
				2001	\$0.07
				1997	\$0.10
				1996	\$0.04
				1976	\$0.01
		60-6060-27102	Interest Revenue	2022	\$0.71
				2021	\$0.66
				2020	\$0.75
				2019	\$0.49
				2018	\$0.15
				2017	\$0.75
				2016	\$0.14
				2015	\$1.03
				2014	\$0.70
				2013	\$1.04
				2012	\$0.58
				2011	\$0.87
				2010	\$0.74
				2009	\$0.29
				2008	\$0.46
				2007	\$0.33
				2006	\$0.38
				2005	\$0.52
				2004	\$0.28
				2002	(\$0.01)
				2001	\$0.10
				1997	\$0.16
				1996	\$0.06
				1976	\$0.07
				the state of the s	



District Total:		\$4,264.80
Totals by Year:	2023	\$4,213.44
	2022	\$15.53
	2021	\$6.45
	2020	\$4.95
	2019	\$2.51
	2018	\$0.66
	2017	\$2.77
	2016	\$0.52
	2015	\$3.19
	2014	\$1.98
	2013	\$2.71
	2012	\$1.41
	2011	\$2.01
	2010	\$1.64
	2009	\$0.62
	2008	\$0.95
	2007	\$0.65
	2006	\$0.73
	2005	\$0.98
	2004	\$0.51
	2002	(\$0.02)
	2001	\$0.17
	1997	\$0.26
	1996	\$0.10
	1976	\$0.08



District	Fund	Account	Description	Year	Period Revenue
MCKENZ	ZIE RURA	AL FIRE PROTECTION DISTRICT			
	60-6072				
		60-6072-27101	Revenue	2023	\$72,113.30
				2022	\$239.86
				2021	\$95.25
				2020	\$75.12
				2019	\$33.16
				2018	\$8.25
				2017	\$21.92
				2016	\$4.04
				2015	\$23.28
				2014	\$14.23
				2013	\$18.10
				2012	\$8.87
				2011	\$12.42
				2010	\$9.36
				2009	\$3.76
				2008	\$5.48
				2007	\$3.66
				2006	\$6.02
				2005	\$7.57
				2004	\$3.86
				2002	(\$0.13)
				2001	\$1.16
				1997	\$1.01
				1996	\$0.41
				1976	\$0.10
		60-6072-27102	Interest Revenue	2022	\$11.44
				2021	\$10.96
				2020	\$13.37
				2019	\$7.98
				2018	\$2.49
				2017	\$8.10
				2016	\$1.50
				2015	\$11.07
				2014	\$7.70
				2013	\$11.35
				2012 2011	\$6.16 \$9.38
				2010	\$7.63
				2009	\$3.31
				2009	\$5.24
				2007	\$3.72
				2007	\$6.49
				2005	\$8.57
				2003	\$4.62
				2004	(\$0.18)
				2002	\$1.62
				1997	\$1.67
				1996	\$0.71
				1976	\$0.75
				Fund Total:	\$72,855.71
	62-6072	MCKENZIE RFPD - BOND		i una routi	Ţ. _ ,555.7 1



Fund Revenue Distribution For Period

COUNTY OREGON	From 11-20-2023 To 11-24-2023				
District	Fund	Account	Description	Year	Period Revenue
		62-6072-27101	Revenue	1997	\$0.04
				1996	\$0.02
		62-6072-27102	Interest Revenue	1997	\$0.07
				1996	\$0.03
				1976	\$0.03
				Fund Total:	\$0.19
				District Total:	\$72,855.90
				Totals by Year: 2023	\$72,113.30
				2022	\$251.30
				2021	\$106.21
				2020	\$88.49
				2019	\$41.14
				2018	\$10.74
				2017	\$30.02
				2016	\$5.54
				2015	\$34.35
				2014	\$21.93
				2013	\$29.45
				2012	\$15.03
				2011	\$21.80
				2010	\$16.99
				2009	\$7.07
				2008	\$10.72
				2007	\$7.38
				2006	\$12.51
				2005	\$16.14
				2004	\$8.48
				2002	(\$0.31)
				2001	\$2.78
				1997	\$2.79

1996

1976

\$1.17

\$0.88



District Fu	ind Account	Description	Year	Period Revenue
MOHAWK V	ALLEY RURAL FIRE PROTECTION D	DIST		
60	-6045 MOHAWK VALLEY RFPD			
	60-6045-27101	Revenue	2023	\$37,891.67
			2022	\$133.58
			2021	\$52.65
			2020	\$37.71
			2019	\$17.96
			2018	\$4.42
			2017	\$9.65
			2016	\$1.76
			2015	\$10.09
			2014	\$6.15
			2013	\$7.69
			2012	\$3.76
			2011	\$5.22
			2010	\$3.95
			2009	\$1.41
			2008	\$2.60
			2007	\$1.73
			2006	\$2.94
			2005	\$3.81
			2004	\$1.89
			2002	(\$0.07
			2001	\$0.65
			1997	\$0.53
			1996	\$0.22
	60-6045-27102	Interest Revenue	2022	\$6.38
			2021	\$6.07
			2020	\$6.72
			2019	\$4.32
			2018	\$1.34
			2017	\$3.57
			2016	\$0.65
			2015	\$4.80
			2014	\$3.33
			2013	\$4.82
			2012	\$2.61
			2011	\$3.95
			2010	\$3.22
			2009	\$1.25
			2008	\$2.48
			2007	\$1.76
			2006	\$3.17
			2005	\$4.31
			2004	\$2.26
			2002	(\$0.09
			2001	\$0.92
			1997	\$0.88
			1996	\$0.39
			1976	\$0.40



District Total:		400.074.40
Distric	t Total:	\$38,271.48
Totals by Year:	2023	\$37,891.67
	2022	\$139.96
	2021	\$58.72
	2020	\$44.43
	2019	\$22.28
	2018	\$5.76
	2017	\$13.22
	2016	\$2.41
	2015	\$14.89
	2014	\$9.48
	2013	\$12.51
	2012	\$6.37
	2011	\$9.17
	2010	\$7.17
	2009	\$2.66
	2008	\$5.08
	2007	\$3.49
	2006	\$6.11
	2005	\$8.12
	2004	\$4.15
	2002	(\$0.16)
	2001	\$1.57
	1997	\$1.41
	1996	\$0.61
	1976	\$0.40



LANE COUNTY

District Fund	d Account	Description	Year	Period Revenue
MONROE RUF	RAL FIRE PROTECTION DISTRICT	· 5J		
60-6				
	60-6046-27101	Revenue	2023	\$1,379.42
			2022	\$4.83
			2021	\$1.92
			2020	\$1.34
			2019	\$0.68
			2018	\$0.18
			2017	\$0.47
			2016	\$0.09
			2015	\$0.51
			2014	\$0.32
			2013	\$0.39
			2012	\$0.19
			2011	\$0.26
			2010	\$0.20
			2009	\$0.07
			2008	\$0.10
			2007	\$0.07
			2006	\$0.12
			2005	\$0.16
			2004	\$0.08
			2002	(\$0.01
			2001	\$0.03
			1997	\$0.04
	00 0040 07400	Internat December	1996	\$0.01
	60-6046-27102	Interest Revenue	2022	\$0.23
			2021	\$0.23
			2020	\$0.24
			2019	\$0.16
			2018	\$0.06
			2017	\$0.17
			2016 2015	\$0.03 \$0.24
			2013	\$0.24 \$0.18
			2013	\$0.24
			2012	\$0.24 \$0.13
			2012	\$0.20
			2010	\$0.17
			2009	\$0.06
			2008	\$0.10
			2007	\$0.07
			2006	\$0.13
			2005	\$0.18
			2003	\$0.10
			2002	(\$0.01
			2002	\$0.04
			1997	\$0.06
			1996	\$0.01
			1976	\$0.03
			Fund Total:	\$1,394.52



Distric	t Total:	\$1,394.52
Totals by Year:	2023	\$1,379.42
	2022	\$5.06
	2021	\$2.15
	2020	\$1.58
	2019	\$0.84
	2018	\$0.24
	2017	\$0.64
	2016	\$0.12
	2015	\$0.75
	2014	\$0.50
	2013	\$0.63
	2012	\$0.32
	2011	\$0.46
	2010	\$0.37
	2009	\$0.13
	2008	\$0.20
	2007	\$0.14
	2006	\$0.25
	2005	\$0.34
	2004	\$0.18
	2002	(\$0.02)
	2001	\$0.07
	1997	\$0.10
	1996	\$0.02
	1976	\$0.03



District I	runa	Account	Description	Year	Period Revenue
OREGON	DEPT.	OF FORESTRY			
!	55-0000	OREGON DEPT. OF FORESTRY			
		55-0000-27101	Revenue	2023	\$14,490.65
				2022	\$42.37
				2021	\$18.61
				2020	\$13.32
				2019	\$6.19
				2018	\$1.61
				2017	\$3.40
				2016	\$0.63
				2015	\$3.65
				2014	\$2.35
				2013	\$3.31
				2012	\$1.63
				2011	\$2.15
				2010	\$1.54
				2009	\$0.62
				2008	\$0.99
				2007	\$0.59
				2006	\$0.99
				2005	\$1.25
				2004	\$0.60
				2002	(\$0.02)
				2001	\$0.18
				1997	\$1.67
				1996	\$0.54
				1976	\$0.09
		55-0000-27102	Interest Revenue	2022	\$2.02
				2021	\$2.15
				2020	\$2.37
				2019	\$1.49
				2018	\$0.49
				2017	\$1.26
				2016	\$0.23
				2015	\$1.74
				2014	\$1.28
				2013	\$2.07
				2012	\$1.13
				2011	\$1.63
				2010	\$1.26
				2009	\$0.54
				2008	\$0.92
				2007	\$0.60
				2006	\$1.06
				2005	\$1.41
				2004	\$0.72
				2002	(\$0.02)
				2001	\$0.26
				1997	\$2.77
				1996	\$0.94
				1976	\$1.25
				Fund Total:	\$14,628.48
				i dila i otal.	Ψ11,020.40



istrict Fund	Account	Description	Year	Period Revenue
	55-0001-27101	Revenue	2023	\$13,808.02
			2022	\$48.63
			2021	\$20.04
			2020	\$15.50
			2019	\$7.59
			2018	\$1.95
			2017	\$3.51
			2016	\$0.67
			2015	\$3.95
			2014	\$2.48
			2013	\$3.29
			2012	\$1.65
			2012	\$2.31
			2010	\$2.31 \$1.79
			2009	\$0.67
			2008	\$1.49
			2007	\$0.55
			2006	\$0.94
			2005	\$1.23
			2004	\$0.66
			2002	(\$0.02
			2001	\$0.19
	55-0001-27102	Interest Revenue	2022	\$2.32
			2021	\$2.31
			2020	\$2.76
			2019	\$1.83
			2018	\$0.59
			2017	\$1.30
			2016	\$0.25
			2015	\$1.88
			2014	\$1.34
			2013	\$2.07
			2012	\$1.14
			2011	\$1.75
			2010	\$1.47
			2009	\$0.58
			2008	\$1.21
			2007	\$0.56
			2006	\$0.30 \$1.02
			2005	\$1.40
			2004	\$0.78
			2002	(\$0.02
			2001	\$0.27
55-00	002 OREGON DEPT. OF FORESTRY		Fund Total:	\$13,953.90
33-00	55-0002-27101	Revenue	2023	\$24,993.39
			2022	\$80.87
			2021	\$31.81
			2020	\$21.86
			2019	\$10.55
			2018	\$2.35
			2017	\$7.03
			2016	\$1.28



District	Fund	Account	Description	Year	Period Revenue
		55-0002-27101	Revenue	2015	\$7.30
				2014	\$4.62
				2013	\$5.94
				2012	\$2.85
				2011	\$3.92
				2010	\$2.91
				2009	\$1.14
				2008	\$1.82
				2007	\$1.08
				2006	\$1.87
				2005	\$2.31
				2004	\$1.21
				2002	(\$0.05)
				2001	\$0.39
		55-0002-27102	Interest Revenue	2022	\$3.87
				2021	\$3.65
				2020	\$3.90
				2019	\$2.54
				2018	\$0.71
				2017	\$2.60
				2016	\$0.47
				2015	\$3.47
				2014	\$2.50
				2013	\$3.73
				2012	\$1.98
				2011	\$2.97
				2010	\$2.37
				2009	\$1.00
				2008	\$1.67
				2007	\$1.10
				2006	\$2.01
				2005	\$2.62
				2004	\$1.44
				2002	(\$0.06)
				2001	\$0.56
				Fund Total:	\$25,231.55
	55-000				
		55-0003-27101	Revenue	2023	\$26,065.88
				2022	\$93.00
				2021	\$38.14
				2020	\$28.21
				2019	\$13.73
				2018	\$3.11
				2017	\$8.65
				2016	\$1.64
				2015	\$9.27
				2014	\$5.68
				2013	\$7.42
				2012	\$3.70
				2012	\$5.70 \$5.20
				2010	\$4.06 \$1.40
				2009	\$1.49
				2008	\$3.32



District Fund	Account	Description	Year	Period Revenue
	55-0003-27101	Revenue	2007	\$1.21
			2006	\$2.08
			2005	\$2.68
			2004	\$1.38
			2002	(\$0.04)
			2001	\$0.43
	55-0003-27102	Interest Revenue	2022	\$4.43
			2021	\$4.38
			2020	\$5.02
			2019	\$3.30
			2018	\$0.94
			2017	\$3.20
			2016	\$0.61
			2015	\$4.41
			2014	\$3.08
			2013	\$4.66
			2012	\$2.57
			2011	\$3.93
			2010	\$3.31
			2009	\$1.32
			2008	\$2.70
			2007	\$1.23
			2006	\$2.25
			2005	\$3.03
			2004	\$1.65
			2002	(\$0.06)
			2001	\$0.61
			Fund Total:	\$26,356.81



Distric	t Total:	\$80,170.74
Totals by Year:	2023	\$79,357.94
	2022	\$277.51
	2021	\$121.09
	2020	\$92.94
	2019	\$47.22
	2018	\$11.75
	2017	\$30.95
	2016	\$5.78
	2015	\$35.67
	2014	\$23.33
	2013	\$32.49
	2012	\$16.65
	2011	\$23.86
	2010	\$18.71
	2009	\$7.36
	2008	\$14.12
	2007	\$6.92
	2006	\$12.22
	2005	\$15.93
	2004	\$8.44
	2002	(\$0.29)
	2001	\$2.89
	1997	\$4.44
	1996	\$1.48
	1976	\$1.34



LANE COUNTY

District Fund	d Account	Description	Year	Period Revenue
	LL RURAL FIRE PROTECTION DI	IST		
60-6	048 PLEASANT HILL RFPD			
	60-6048-27101	Revenue	2023	\$19,793.28
			2022	\$68.00
			2021	\$26.55
			2020	\$19.06
			2019	\$8.97
			2018	\$2.22
			2017	\$6.03
			2016	\$1.10
			2015	\$6.35
			2014	\$3.82
			2013	\$4.91
			2012	\$2.38
			2011	\$3.24
			2010	\$2.43
			2009	\$0.87
			2008	\$1.28
			2007	\$0.84
			2006	\$1.38
			2005	\$1.76
			2004	\$0.89
			2002	(\$0.03)
			2001	\$0.29
			1997	\$0.35
			1996	\$0.13
	60 6049 27402	Interest Revenue	1976	\$0.02
	60-6048-27102	interest Revenue	2022 2021	\$3.25 \$3.05
			2021	\$3.39
			2020	\$2.15
			2019	\$0.67
			2017	\$2.23
			2017	\$0.41
			2015	\$3.02
			2014	\$2.07
			2013	\$3.08
			2012	\$1.65
			2011	\$2.45
			2010	\$1.99
			2009	\$0.77
			2008	\$1.21
			2007	\$0.85
			2006	\$1.48
			2005	\$1.99
			2004	\$1.07
			2002	(\$0.04)
			2001	\$0.41
			1997	\$0.58
			1996	\$0.23
			1976	\$0.26
			Fund Total:	\$19,994.34



Distric	t Total:	\$19,994.34
Totals by Year:	2023	\$19,793.28
	2022	\$71.25
	2021	\$29.60
	2020	\$22.45
	2019	\$11.12
	2018	\$2.89
	2017	\$8.26
	2016	\$1.51
	2015	\$9.37
	2014	\$5.89
	2013	\$7.99
	2012	\$4.03
	2011	\$5.69
	2010	\$4.42
	2009	\$1.64
	2008	\$2.49
	2007	\$1.69
	2006	\$2.86
	2005	\$3.75
	2004	\$1.96
	2002	(\$0.07)
	2001	\$0.70
	1997	\$0.93
	1996	\$0.36
	1976	\$0.28



LANE COUNTY

District Fund	Account	Description	Year	Period Revenue
SANTA CLARA	RURAL FIRE PROTECTION DIST			
60-605	2 SANTA CLARA RFPD			
	60-6052-27101	Revenue	2023	\$49,550.14
			2022	\$173.62
			2021	\$68.88
			2020	\$49.92
			2019	\$23.82
			2018	\$5.92
			2017	\$15.80
			2016	\$2.92
			2015	\$16.89
			2014	\$7.23
			2013	\$14.66
			2012	\$7.10
			2011	\$9.90
			2010	\$7.60
			2009	\$2.72
			2008	\$2.53
			2007	\$1.71
			2006	\$2.88
			2005	\$3.72
			2004	\$1.93
			2002	(\$0.06)
			2001	\$0.61
			1997	\$0.83
			1996	\$0.32
			1976	\$0.08
	60-6052-27102	Interest Revenue	2022	\$8.29
			2021	\$7.92
			2020	\$8.89
			2019	\$5.73
			2018	\$1.79
			2017	\$5.84
			2016	\$1.08
			2015	\$8.03
			2014	\$3.91
			2013	\$9.19
			2012	\$4.93
			2011	\$7.48
			2010	\$6.20
			2009	\$2.39
			2008	\$2.43
			2007	\$1.74
			2006	\$3.11
			2005	\$4.21
			2004	\$2.31 (\$0.09)
			2002	
			2001	\$0.86 \$1.37
			1997	
			1996 1976	\$0.55 \$0.61
			1970	\$0.61
			Fund Total:	\$50,070.44



Distric	t Total:	\$50,070.44
Totals by Year:	2023	\$49,550.14
	2022	\$181.91
	2021	\$76.80
	2020	\$58.81
	2019	\$29.55
	2018	\$7.71
	2017	\$21.64
	2016	\$4.00
	2015	\$24.92
	2014	\$11.14
	2013	\$23.85
	2012	\$12.03
	2011	\$17.38
	2010	\$13.80
	2009	\$5.11
	2008	\$4.96
	2007	\$3.45
	2006	\$5.99
	2005	\$7.93
	2004	\$4.24
	2002	(\$0.15)
	2001	\$1.47
	1997	\$2.20
	1996	\$0.87
	1976	\$0.69



LANE COUNTY

District	Fund	Account	Description	Year	Period Revenue
SIUSLAV	V VALLE	Y FIRE & RESCUE			
	60-6056	SIUSLAW VALLEY FIRE & RESCUE			
		60-6056-27101	Revenue	2023	\$129,039.06
				2022	\$447.27
				2021	\$177.83
				2020	\$126.82
				2019	\$60.26
				2018	\$11.01
				2017	\$28.97
				2016	\$5.35
				2015	\$30.98
				2014	\$19.06
				2013	\$20.07
				2012	\$9.37
				2011	\$13.03
				2010	\$7.99
				2009	\$2.88
				2008	\$4.28
				2007	\$2.82
				2006	\$4.65
				2005	\$5.76
				2004	\$2.91
				2002	(\$0.09)
				2001	\$0.87
				1997	\$1.13
				1996	\$0.37
				1976	\$0.05
		60-6056-27102	Interest Revenue	2022	\$21.32
				2021	\$20.46
				2020	\$22.58
				2019	\$14.48
				2018	\$3.33
				2017	\$10.71
				2016	\$1.98
				2015	\$14.73
				2014	\$10.31
				2013	\$12.58
				2012	\$6.51
				2011	\$9.85
				2010	\$6.51
				2009	\$2.53
				2008	\$4.07
				2007	\$2.87
				2006	\$5.01
				2005 2004	\$6.52 \$3.48
				2004	(\$0.12)
				2002	(\$0.12) \$1.21
				1997	\$1.21 \$1.87
				1997	\$0.64
				1976	\$0.84
				1970	φυ.04
				Fund Total:	\$130,206.97

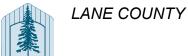


Distric	t Total:	\$130,206.97
Totals by Year:	2023	\$129,039.06
	2022	\$468.59
	2021	\$198.29
	2020	\$149.40
	2019	\$74.74
	2018	\$14.34
	2017	\$39.68
	2016	\$7.33
	2015	\$45.71
	2014	\$29.37
	2013	\$32.65
	2012	\$15.88
	2011	\$22.88
	2010	\$14.50
	2009	\$5.41
	2008	\$8.35
	2007	\$5.69
	2006	\$9.66
	2005	\$12.28
	2004	\$6.39
	2002	(\$0.21)
	2001	\$2.08
	1997	\$3.00
	1996	\$1.01
	1976	\$0.89



LANE COUNTY

District	Fund	Account	Description	Year	Period Revenue
SOUTH	LANE CO	OUNTY FIRE & RESC	CUE		
	60-606	SOUTH LANE CO	OUNTY FIRE & RESCUE		
		60-6065-27101	Revenue	2023	\$148,410.00
				2022	\$516.58
				2021	\$202.54
				2020	\$171.11
				2019	\$80.95
				2018	\$20.27
				2017	\$54.02
				2016	\$9.90
				2015	\$47.23
				2014	\$28.38
				2013	\$36.03
				2012	\$12.46
				2011	\$17.30
				2010	\$13.20
				2009	\$4.80
				2008	\$6.90
				2007	\$4.55
				2006	\$7.45
				2005	\$9.33
				2004	\$4.64
		60-6065-27102	Interest Revenue	2022	\$24.64
				2021	\$23.29
				2020	\$30.45
				2019	\$19.46
			2018	\$6.13	
				2017	\$19.96
				2016	\$3.66
				2015	\$22.46
				2014	\$15.35
				2013	\$22.59
				2012	\$8.65
				2011	\$13.07
				2010	\$10.77
				2009	\$4.22
				2008	\$6.56
				2007	\$4.63
				2006	\$8.02
				2005	\$10.56
				2004	\$5.55
				Fund Total:	\$149,917.66



District Fund Year Period Revenue Description Account

Distric	t Total:	\$149,917.66
Totals by Year:	2023	\$148,410.00
	2022	\$541.22
	2021	\$225.83
	2020	\$201.56
	2019	\$100.41
	2018	\$26.40
	2017	\$73.98
	2016	\$13.56
	2015	\$69.69
	2014	\$43.73
	2013	\$58.62
	2012	\$21.11
	2011	\$30.37
	2010	\$23.97
	2009	\$9.02
	2008	\$13.46
	2007	\$9.18
	2006	\$15.47
	2005	\$19.89
	2004	\$10.19



LANE COUNTY

District	Fund	Account	Description		Year	Period Revenue
SOUTH	ERN LAN	E COUNTY FIRE PROTE	CTION DIS			
	60-6064	4 SOUTHERN LANE CO	OUNTY FIRE PROTECTION DISTRICT			
		60-6064-27101	Revenue		2002	(\$0.06)
					2001	\$0.51
					1997	\$0.65
					1996	\$0.26
					1976	\$0.25
		60-6064-27102	Interest Revenue		2002	(\$0.08)
					2001	\$0.71
					1997	\$1.08
					1996	\$0.44
					1976	\$0.48
				Fund	d Total:	\$4.24
				Distric	t Total:	\$4.24
				Totals by Year:	2002	(\$0.14)
					2001	\$1.22
					1997	\$1.73
					1996	\$0.70
					1976	\$0.73



LANE COUNTY

District	Fund	Account	Description	Year	Period Revenue
SWISSH	OME DE	ADWOOD RURAL FIRE PROTECTION			
	60-6068	S SWISSHOME DEADWOOD RFPD			
		60-6068-27101	Revenue	2023	\$3,650.19
				2022	\$12.83
				2021	\$5.01
				2020	\$3.59
				2019	\$1.72
				2018	\$0.33
				2017	\$0.89
				2016	\$0.17
				2015	\$0.96
				2014	\$0.58
				2013	\$0.75
				2012	\$0.38
				2011	\$0.52
				2010	\$0.40
				2009	\$0.14
				2008	\$0.22
				2007	\$0.15
				2006	\$0.25
				2005	\$0.32
				2004	\$0.16
				2002	(\$0.01)
				2001	\$0.05
				1997	\$0.06
				1996	\$0.02 \$0.02
		60-6068-27102	Interest Revenue	1976 2022	\$0.61
		00-0008-27 102	interest Revenue	2022	\$0.57
				2020	\$0.64
				2019	\$0.41
				2018	\$0.10
				2017	\$0.33
				2016	\$0.06
				2015	\$0.46
				2014	\$0.31
				2013	\$0.47
				2012	\$0.27
				2011	\$0.39
				2010	\$0.33
				2009	\$0.13
				2008	\$0.21
				2007	\$0.15
				2006	\$0.27
				2005	\$0.37
				2004	\$0.19
				2002	(\$0.01)
				2001	\$0.07
				1997	\$0.10
				1996	\$0.04
				1976	\$0.05
				-	



Distric	t Total:	\$3,686.22
Totals by Year:	2023	\$3,650.19
	2022	\$13.44
	2021	\$5.58
	2020	\$4.23
	2019	\$2.13
	2018	\$0.43
	2017	\$1.22
	2016	\$0.23
	2015	\$1.42
	2014	\$0.89
	2013	\$1.22
	2012	\$0.65
	2011	\$0.91
	2010	\$0.73
	2009	\$0.27
	2008	\$0.43
	2007	\$0.30
	2006	\$0.52
	2005	\$0.69
	2004	\$0.35
	2002	(\$0.02)
	2001	\$0.12
	1997	\$0.16
	1996	\$0.06
	1976	\$0.07



LANE COUNTY

District	Fund	Account	Description	Year	Period Revenue
UPPER		IE RURAL FIRE PROTECTION DIS			
	60-607	UPPER MCKENZIE RFPD			
		60-6075-27101	Revenue	2023	\$10,762.80
				2022	\$35.42
				2021	\$13.81
				2020	\$11.60
				2019	\$5.36
				2018	\$1.33
			2017	\$3.62	
			2016	\$0.67	
				2015	\$3.89
				2014	\$2.40
				2013	\$3.05
				2012	\$1.06
				2011	\$1.44
				2010	\$0.93
				2009	\$0.34
				2008	\$0.48
				2007	\$0.32
				2006	\$0.31
				2005	\$0.66
				2004	\$0.33
				2002	(\$0.01)
				2001	\$0.10
				1997	\$0.12
				1996	\$0.05
		60-6075-27102	Interest Revenue	2022	\$1.69
				2021	\$1.59
				2020	\$2.07
				2019	\$1.29
				2018	\$0.40
				2017	\$1.34
				2016	\$0.25
				2015	\$1.85
				2014	\$1.29
				2013	\$1.92
				2012	\$0.74
				2011	\$1.10
				2010	\$0.77
				2009	\$0.29
				2008	\$0.46
				2007	\$0.33
				2006	\$0.33
				2005	\$0.75
				2004	\$0.40
				2002	(\$0.01)
				2001	\$0.14
				1997	\$0.21
				1996	\$0.09
				1976	\$0.09
				Fund Total:	\$10,869.46



Distric	t Total:	\$10,869.46
Totals by Year:	2023	\$10,762.80
	2022	\$37.11
	2021	\$15.40
	2020	\$13.67
	2019	\$6.65
	2018	\$1.73
	2017	\$4.96
	2016	\$0.92
	2015	\$5.74
	2014	\$3.69
	2013	\$4.97
	2012	\$1.80
	2011	\$2.54
	2010	\$1.70
	2009	\$0.63
	2008	\$0.94
	2007	\$0.65
	2006	\$0.64
	2005	\$1.41
	2004	\$0.73
	2002	(\$0.02)
	2001	\$0.24
	1997	\$0.33
	1996	\$0.14
	1976	\$0.09



LANE COUNTY

District	Fund	Account	Description	Year	Period Revenue
WILLAK		URAL FIRE PROTECTION DIST			
	60-6080				
		60-6080-27101	Revenue	2023	\$27,367.89
				2022	\$93.69
				2021	\$36.69
				2020	\$27.26
				2019	\$12.98
				2018	\$3.22
				2017	\$8.59
				2016	\$1.58
				2015	\$9.21
				2014	\$5.71
				2013	\$7.61
				2012	\$3.74
				2011	\$5.17
				2010	\$4.00
				2009	\$1.46
				2008	\$2.10
				2007	\$1.41
				2006	\$2.37
				2005	\$3.05
				2004	\$1.61
				2002	(\$0.05)
				2001	\$0.46
				1997	\$0.67
				1996	\$0.22
		00 0000 07400	Interest Devenue	1976	\$0.14
		60-6080-27102	Interest Revenue	2022 2021	\$4.48 \$4.22
				2021	\$4.85
				2020	\$3.12
				2019	\$0.98
				2017	\$3.17
				2016	\$0.59
				2015	\$4.38
				2014	\$3.09
				2013	\$4.78
				2012	\$2.60
				2011	\$3.91
				2010	\$3.26
				2009	\$1.29
				2008	\$2.01
				2007	\$1.43
				2006	\$2.54
				2005	\$3.46
				2004	\$1.92
				2002	(\$0.06)
				2001	\$0.64
				1997	\$1.12
				1996	\$0.38
				1976	\$0.50



Distric	t Total:	\$27,659.44
Totals by Year:	2023	\$27,367.89
	2022	\$98.17
	2021	\$40.91
	2020	\$32.11
	2019	\$16.10
	2018	\$4.20
	2017	\$11.76
	2016	\$2.17
	2015	\$13.59
	2014	\$8.80
	2013	\$12.39
	2012	\$6.34
	2011	\$9.08
	2010	\$7.26
	2009	\$2.75
	2008	\$4.11
	2007	\$2.84
	2006	\$4.91
	2005	\$6.51
	2004	\$3.53
	2002	(\$0.11)
	2001	\$1.10
	1997	\$1.79
	1996	\$0.60
	1976	\$0.64



LANE COUNTY

District	Fund	Account	Description	Year	Period Revenue
ZUMWA	LT RURA	AL FIRE PROTECTION DISTRICT			
	60-6084	ZUMWALT RFPD			
	60-6084-27101	60-6084-27101	Revenue	2023	\$14,907.61
				2022	\$52.23
				2021	\$21.08
				2020	\$14.88
				2019	\$7.12
				2018	\$1.81
				2017	\$4.79
				2016	\$0.91
				2015	\$5.02
				2014	\$3.00
				2013	\$3.82
				2012	\$1.84
				2011	\$2.53
				2010	\$1.92
				2009	\$0.71
				2008	\$1.05
				2007	\$0.71
				2006	\$1.21
				2005	\$1.54
				2004	\$0.80
				2002	(\$0.02)
				2001	\$0.24
				1997	\$0.30
				1996	\$0.09
				1976	\$0.06
		60-6084-27102	Interest Revenue	2022	\$2.49
				2021	\$2.42
				2020	\$2.65
				2019	\$1.71
				2018	\$0.55
				2017	\$1.77
				2016	\$0.34
				2015	\$2.39
				2014	\$1.62
				2013	\$2.39
				2012	\$1.27
				2011	\$1.91
				2010	\$1.57
				2009	\$0.62
				2008	\$1.00
				2007	\$0.72
				2006	\$1.30
				2005	\$1.74
				2004	\$0.95
				2002	(\$0.04)
				2001	\$0.34
				1997	\$0.50
				1996	\$0.15
				1976	\$0.23



Distric	t Total:	\$15,065.84
Totals by Year:	2023	\$14,907.61
	2022	\$54.72
	2021	\$23.50
	2020	\$17.53
	2019	\$8.83
	2018	\$2.36
	2017	\$6.56
	2016	\$1.25
	2015	\$7.41
	2014	\$4.62
	2013	\$6.21
	2012	\$3.11
	2011	\$4.44
	2010	\$3.49
	2009	\$1.33
	2008	\$2.05
	2007	\$1.43
	2006	\$2.51
	2005	\$3.28
	2004	\$1.75
	2002	(\$0.06)
	2001	\$0.58
	1997	\$0.80
	1996	\$0.24
	1976	\$0.29



LANE COUNTY

District Fund	Account	Description	Year	Period Revenue
FERN RIDGE L	IBRARY DISTRICT			
69-69	25 FERN RIDGE LIBRARY DISTRICT			
	69-6925-27101	Revenue	2023	\$34,080.22
			2022	\$117.98
			2021	\$46.19
			2020	\$32.81
			2019	\$15.50
			2018	\$3.82
			2017	\$10.20
			2016	\$1.60
			2015	\$9.04
			2014	\$5.46
			2013	\$6.62
			2012	\$3.32
			2011	\$4.76
			2010	\$3.70
			2009	\$1.34
			2008	\$1.94
			2007	\$1.27
			2006	\$2.07
			2005	\$2.54
			2004	\$0.76
			2002	(\$0.04
			2001	\$0.33
			1997	\$0.27
			1996	\$0.10
	69-6925-27102	Interest Revenue	2022	\$5.64
			2021	\$5.31
			2020	\$5.84
			2019	\$3.73
			2018	\$1.16
			2017	\$3.77
			2016	\$0.59
			2015	\$4.30
			2014	\$2.96
			2013	\$4.15
			2012	\$2.30
			2011	\$3.60
			2010	\$3.01
			2009	\$1.18
			2008	\$1.84
			2007	\$1.29
			2006	\$2.23
			2005	\$2.88
			2004	\$0.91
			2002	(\$0.05
			2001	\$0.47
			1997	\$0.44
			1996	\$0.18
			1976	\$0.20
			Fund Total:	\$34,409.73



Distric	t Total:	\$34,409.73
Totals by Year:	2023	\$34,080.22
	2022	\$123.62
	2021	\$51.50
	2020	\$38.65
	2019	\$19.23
	2018	\$4.98
	2017	\$13.97
	2016	\$2.19
	2015	\$13.34
	2014	\$8.42
	2013	\$10.77
	2012	\$5.62
	2011	\$8.36
	2010	\$6.71
	2009	\$2.52
	2008	\$3.78
	2007	\$2.56
	2006	\$4.30
	2005	\$5.42
	2004	\$1.67
	2002	(\$0.09)
	2001	\$0.80
	1997	\$0.71
	1996	\$0.28
	1976	\$0.20



District	Fund	Account	Description	Year	Period Revenue
LANE LI	BRARY [DISTRICT			
	69-6950	LANE LIBRARY DISTRICT			
		69-6950-27101	Revenue	2023	\$20,512.88
				2022	\$71.60
				2021	\$28.18
				2020	\$20.28
				2019	\$9.67
				2018	\$2.38
				2017	\$6.24
				2016	\$1.14
				2015	\$6.57
				2014	\$3.98
				2013	\$5.11
				2012	\$2.50
				2011	\$3.41
				2010	\$2.62
				2009	\$0.93
				2008	\$1.33
				2007	\$0.86
				2006	\$1.41
				2005	\$1.74
		69-6950-27102	Interest Revenue	2022	\$3.41
				2021	\$3.24
				2020	\$3.60
				2019	\$2.32
				2018	\$0.73
				2017	\$2.31
				2016	\$0.42
				2015	\$3.12
				2014	\$2.16
				2013	\$3.21
				2012	\$1.74
				2011	\$2.58
				2010	\$2.13
				2009	\$0.81
				2008	\$1.25
				2007	\$0.87
				2006	\$1.51
				2005	\$1.97
				Fund Total:	\$20,720.21



Fund Revenue Distribution For Period From 11-20-2023 To 11-24-2023

District Fund Year Period Revenue Description Account

t Total:	\$20,720.21
2023	\$20,512.88
2022	\$75.01
2021	\$31.42
2020	\$23.88
2019	\$11.99
2018	\$3.11
2017	\$8.55
2016	\$1.56
2015	\$9.69
2014	\$6.14
2013	\$8.32
2012	\$4.24
2011	\$5.99
2010	\$4.75
2009	\$1.74
2008	\$2.58
2007	\$1.73
2006	\$2.92
2005	\$3.71
	2023 2022 2021 2020 2019 2018 2017 2016 2015 2014 2013 2012 2011 2010 2009 2008 2007 2006



LANE COUNTY

District Fund	Account	Description	Year	Period Revenue
	IC LIBRARY DISTRICT			
69-697	75 SIUSLAW PUBLIC LIBRARY	DISTRICT		
	69-6975-27101	Revenue	2023	\$47,719.69
			2022	\$166.55
			2021	\$65.85
			2020	\$46.96
			2019	\$22.36
			2018	\$5.51
			2017	\$14.63
			2016	\$2.69
			2015	\$15.60
			2014	\$9.59
			2013	\$12.34
			2012	\$6.08
			2011	\$8.52
			2010	\$6.55
			2009	\$2.36
			2008	\$3.89
			2007	\$2.58
			2006	\$4.28
			2005	\$5.33
			2004	\$2.70
			2002	(\$0.09
			2001	\$0.84
			1997	\$1.05
			1996	\$0.35
	69-6975-27102	Interest Revenue	2022	\$7.94
			2021	\$7.58
			2020	\$8.36
			2019	\$5.37
			2018	\$1.67
			2017	\$5.41
			2016	\$1.00
			2015	\$7.42
			2014	\$5.19
			2013	\$7.74
			2012	\$4.22
			2011	\$6.44
			2010	\$5.35
			2009	\$2.07
			2008	\$3.71
			2007	\$2.62
			2006	\$4.61
			2005	\$6.03
			2004	\$3.23
			2002	(\$0.12
			2001	\$1.17
			1997	\$1.74
			1996	\$0.61
			1976	\$0.78
			Fund Total:	\$48,226.35



District Total:		\$48,226.35
Totals by Year:	2023	\$47,719.69
	2022	\$174.49
	2021	\$73.43
	2020	\$55.32
	2019	\$27.73
	2018	\$7.18
	2017	\$20.04
	2016	\$3.69
	2015	\$23.02
	2014	\$14.78
	2013	\$20.08
	2012	\$10.30
	2011	\$14.96
	2010	\$11.90
	2009	\$4.43
	2008	\$7.60
	2007	\$5.20
	2006	\$8.89
	2005	\$11.36
	2004	\$5.93
	2002	(\$0.21)
	2001	\$2.01
	1997	\$2.79
	1996	\$0.96
	1976	\$0.78



LANE COUNTY

District	Fund	Account	Description	Year	Period Revenue
RIVER R	OAD PAI	RK & RECREATION DISTRI	ст		
	70-7010	RIVER ROAD PARK & R	RECREATION DISTRICT		
		70-7010-27101	Revenue	2023	\$89,969.58
				2022	\$316.19
				2021	\$125.64
				2020	\$90.95
				2019	\$43.33
				2018	\$10.84
				2017	\$28.68
				2016	\$5.31
				2015	\$30.79
				2014	\$20.61
				2013	\$26.68
				2012	\$13.04
				2011	\$18.00
				2010	\$13.77
				2009	\$4.95
				2008	\$6.51
				2007	\$4.39
				2006	\$7.43
				2005	\$9.64
				2004	\$5.11
				2002	(\$0.17
				2001	\$1.61
				1997	\$2.25
				1996	\$0.90
		70 7040 07400		1976	\$0.28
		70-7010-27102	Interest Revenue	2022	\$15.08
				2021	\$14.44
				2020	\$16.19
				2019	\$10.42 \$3.28
				2018	\$3.26 \$10.60
				2017 2016	\$10.60 \$1.97
				2015	\$1.97 \$14.64
				2013	\$14.04 \$11.15
				2013	\$16.73
				2012	\$9.06
				2011	\$13.60
				2010	\$13.00 \$11.22
				2009	\$4.36
				2008	\$6.23
				2007	\$4.46
				2006	\$8.00
				2005	\$10.91
				2004	\$6.12
				2002	(\$0.23)
				2001	\$2.26
				1997	\$3.72
				1996	\$1.55
				1976	\$1.67
					7



Distric	t Total:	\$90,953.74
Totals by Year:	2023	\$89,969.58
	2022	\$331.27
	2021	\$140.08
	2020	\$107.14
	2019	\$53.75
	2018	\$14.12
	2017	\$39.28
	2016	\$7.28
	2015	\$45.43
	2014	\$31.76
	2013	\$43.41
	2012	\$22.10
	2011	\$31.60
	2010	\$24.99
	2009	\$9.31
	2008	\$12.74
	2007	\$8.85
	2006	\$15.43
	2005	\$20.55
	2004	\$11.23
	2002	(\$0.40)
	2001	\$3.87
	1997	\$5.97
	1996	\$2.45
	1976	\$1.95



LANE COUNTY

District Fun	d Account	Description	Year	Period Revenue
	NE PARK & RECREATION DIST			
70-7		RECREATION DISTRICT		
	70-7020-27101	Revenue	2023	\$518,637.41
			2022	\$1,832.11
			2021	\$722.44
			2020	\$525.26
			2019	\$255.57
			2018	\$64.04
			2017	\$171.08
			2016	\$31.87
			2015	\$183.57
			2014	\$117.43
			2013	\$151.73
			2012	\$61.63
			2011	\$85.04
			2010	\$64.28
			2009	\$23.64
			2008	\$35.66
			2007	\$24.35
			2006	\$40.06
			2005	\$53.23
			2004	\$27.00
			2002	(\$0.92)
			2001	\$8.48
			1997	\$9.58
			1996	\$3.59
	70 7000 07400	Internat Davision	1976	\$0.86
	70-7020-27102	Interest Revenue	2022 2021	\$87.40
			2021	\$83.10
				\$93.48
			2019 2018	\$61.44 \$10.36
				\$19.36
			2017 2016	\$63.23 \$11.70
			2015	\$11.79 \$87.29
			2013	\$63.53
			2013	\$95.14
			2012	\$42.79
			2011	\$64.26
			2010	\$52.43
			2009	\$20.78
			2008	\$34.33
			2007	\$24.77
			2006	\$43.16
			2005	\$60.26
			2004	\$32.30
			2002	(\$1.23)
			2001	\$11.88
			1997	\$15.84
			1996	\$6.19
			1976	\$7.13



Distric	t Total:	\$524,209.64
Totals by Year:	2023	\$518,637.41
	2022	\$1,919.51
	2021	\$805.54
	2020	\$618.74
	2019	\$317.01
	2018	\$83.40
	2017	\$234.31
	2016	\$43.66
	2015	\$270.86
	2014	\$180.96
	2013	\$246.87
	2012	\$104.42
	2011	\$149.30
	2010	\$116.71
	2009	\$44.42
	2008	\$69.99
	2007	\$49.12
	2006	\$83.22
	2005	\$113.49
	2004	\$59.30
	2002	(\$2.15)
	2001	\$20.36
	1997	\$25.42
	1996	\$9.78
	1976	\$7.99



LANE COUNTY

District	Fund	Account	Description	Year	Period Revenue
ALSEA	SCHOOL	DISTRICT 7J			
	45-4114	ALSEA SCHOOL DISTRICT 7J			
		45-4114-27101	Revenue	2023	\$595.41
				2022	\$2.03
				2021	\$0.86
				2020	\$0.45
				2019	\$0.22
				2018	\$0.05
				2017	\$0.15
				2016	\$0.03
				2015	\$0.16
				2014	\$0.09
				2013	\$0.12
				2012	\$0.06
				2011	\$0.08
				2010	\$0.07
				2009	\$0.02
				2008	\$0.04
				2007	\$0.02
				2006	\$0.04
				2005	\$0.08
				2004	\$0.03
				2001	\$0.01
				1997	\$0.01
				1976	\$0.01
		45-4114-27102	Interest Revenue	2022	\$0.16
				2021	\$0.17
				2020	\$0.13
				2019	\$0.09
				2018	\$0.03
				2017	\$0.09
				2016	\$0.02
				2015	\$0.12
				2014	\$0.08
				2013	\$0.12
				2012	\$0.07
				2011	\$0.10
				2010	\$0.09
				2009	\$0.03
				2008	\$0.06
				2007	\$0.04
				2006	\$0.07
				2005	\$0.15
				2004	\$0.05
				2001	\$0.02
				1997	\$0.02
				1996	\$0.01
				1976	\$0.01
				Fund Total:	\$601.77



District Total:		\$601.77
Totals by Year:	2023	\$595.41
	2022	\$2.19
	2021	\$1.03
	2020	\$0.58
	2019	\$0.31
	2018	\$0.08
	2017	\$0.24
	2016	\$0.05
	2015	\$0.28
	2014	\$0.17
	2013	\$0.24
	2012	\$0.13
	2011	\$0.18
	2010	\$0.16
	2009	\$0.05
	2008	\$0.10
	2007	\$0.06
	2006	\$0.11
	2005	\$0.23
	2004	\$0.08
	2001	\$0.03
	1997	\$0.03
	1996	\$0.01
	1976	\$0.02



LANE COUNTY

District Fund	Account	Description	Year	Period Revenue
SETHEL SCHOO	DL DISTRICT 52			
45-405				
	45-4052-27101	Revenue	2023	\$775,770.12
			2022	\$2,723.15
			2021	\$1,064.87
			2020	\$768.53
			2019	\$365.98
			2018	\$90.32
			2017	\$235.76
			2016	\$42.27
			2015	\$326.52
			2014	\$198.15
			2013	\$248.32
			2012	\$123.57
			2011	\$170.60
			2010	\$131.8
			2009	\$54.77
			2008	\$80.00
			2007	\$50.7
			2006	\$84.0
			2005	\$105.23
			2004	\$54.5
			2002	(\$1.8
			2001	\$16.78
			1997	\$20.94
			1996	\$6.8
			1976	\$5.00
	45-4052-27102	Interest Revenue	2022	\$211.33
	40 4002 27 102	microst Nevendo	2021	\$199.2
			2020	\$222.5
			2019	\$143.1
			2018	\$44.4
			2017	\$141.7
			2016	\$25.4
			2015	\$252.5°
			2014	\$232.3 \$174.4
			2013	\$253.3
			2012	\$139.56
			2012	\$209.7
			2010	\$209.73 \$174.89
			2009	\$78.30
			2008	\$122.3
			2007	\$83.9°
			2006	\$147.20 \$103.80
			2005	\$193.8°
			2004	\$106.2
			2002	(\$4.0
			2001	\$38.2
			1997	\$56.3
			1996	\$19.2
			1976	\$25.37
			Fund Total:	\$785,796.43



Fund Revenue Distribution For Period

From 11-20-2023 To 11-24-2023

District Fund	Account	Description	Year	Period Revenue
	47-4521-27101	Revenue	2023	\$265,021.00
			2022	\$933.65
			2021	\$379.52
			2020	\$281.73
			2019	\$114.32
			2018	\$27.94
			2017	\$75.33
			2016	\$13.66
	47-4521-27102	Interest Revenue	2022	\$72.46
			2021	\$71.03
			2020	\$81.58
			2019	\$44.71
			2018 2017	\$13.74 \$45.20
			2017	\$45.30 \$8.22
			Fund Total:	\$267,184.19
			District Total:	\$1,052,980.62
			Totals by Year: 2023	\$1,040,791.12
			2022	\$3,940.59
			2021	\$1,714.69
			2020	\$1,354.36
			2019	\$668.14
			2018	\$176.42
			2017	\$498.15
			2016	\$89.59
			2015	\$579.09
			2014	\$372.56
			2013	\$501.62
			2012	\$263.13
			2011	\$380.33
			2010	\$306.70
			2009	\$133.07
			2008	\$202.30
			2007	\$134.72
			2006	\$231.21
			2005	\$299.04
			2004	\$160.82
			2002	(\$5.85)
			2001	\$55.05
			1997	\$77.29
			1996	\$26.05
			1976	\$30.43



LANE COUNTY

District	Fund	Account	Description	Year	Period Revenue
BLACHI	LY SCHO	OL DISTRICT 90			
	45-4090	BLACHLY SCHOOL DISTRICT			
		45-4090-27101	Revenue	2023	\$15,103.83
				2022	\$52.71
				2021	\$20.66
				2020	\$14.46
				2019	\$6.91
				2018	\$1.68
				2017	\$4.48
				2016	\$0.83
				2015	\$4.81
				2014	\$2.90
				2013	\$3.60
				2012	\$1.84
				2011	\$2.47
				2010	\$1.96
				2009	\$0.72
				2008	\$1.05
				2007	\$0.70
				2006	\$1.16
				2005	\$1.47
				2004	\$0.73
				2002	(\$0.03)
				2001	\$0.23
				1997	\$0.26
				1996	\$0.10
				1976	\$0.21
		45-4090-27102	Interest Revenue	2022	\$4.09
				2021	\$3.86
				2020	\$4.19
				2019	\$2.70
				2018	\$0.83
				2017	\$2.69
				2016	\$0.50
				2015	\$3.72
				2014	\$2.55
				2013	\$3.67
				2012	\$2.07
				2011	\$3.04
				2010	\$2.61
				2009	\$1.03
				2008	\$1.63
				2007	\$1.15
				2006	\$2.03
				2005	\$2.71
				2004	\$1.42
				2002	(\$0.05)
				2001	\$0.53
				1997	\$0.71
				1996	\$0.27
				1976	\$0.32
				Fund Total:	\$15,278.01



District Total:		\$15,278.01
Totals by Year:	2023	\$15,103.83
	2022	\$56.80
	2021	\$24.52
	2020	\$18.65
	2019	\$9.61
	2018	\$2.51
	2017	\$7.17
	2016	\$1.33
	2015	\$8.53
	2014	\$5.45
	2013	\$7.27
	2012	\$3.91
	2011	\$5.51
	2010	\$4.57
	2009	\$1.75
	2008	\$2.68
	2007	\$1.85
	2006	\$3.19
	2005	\$4.18
	2004	\$2.15
	2002	(\$0.08)
	2001	\$0.76
	1997	\$0.97
	1996	\$0.37
	1976	\$0.53



LANE COUNTY

District Fund	Account	Description	Year	Period Revenue
CRESWELL SCH	OOL DISTRICT 40			
45-4040	CRESWELL SCHOOL DISTRICT 40			
	45-4040-27101	Revenue	2023	\$228,730.14
			2022	\$799.87
			2021	\$310.44
			2020	\$224.39
			2019	\$110.66
			2018	\$28.26
			2017	\$74.94
			2016	\$15.32
			2015	\$88.52
			2014	\$55.16
			2013	\$69.66
			2012	\$34.47
			2011	\$48.09
			2010	\$36.65
			2009	\$13.15
			2008	\$19.61
			2007	\$12.53
			2006	\$16.92
			2005	\$21.14
			2004	\$11.87
			2002	(\$0.36)
			2001	\$3.39
			1997	\$2.56
			1996	\$0.92
	45-4040-27102	Interest Revenue	1976 2022	\$1.02 \$62.08
	45-4040-27 102	interest Revenue	2022	\$58.09
			2020	\$64.98
			2019	\$43.28
			2018	\$13.91
			2017	\$45.06
			2016	\$9.22
			2015	\$68.48
			2014	\$48.54
			2013	\$71.06
			2012	\$38.92
			2011	\$59.12
			2010	\$48.63
			2009	\$18.80
			2008	\$30.05
			2007	\$20.73
			2006	\$29.65
			2005	\$38.93
			2004	\$23.11
			2002	(\$0.79)
			2001	\$7.75
			1997	\$6.88
			1996	\$2.57
			1976	\$3.10



Distric	t Total:	\$231,541.47
Totals by Year:	2023	\$228,730.14
	2022	\$861.95
	2021	\$368.53
	2020	\$289.37
	2019	\$153.94
	2018	\$42.17
	2017	\$120.00
	2016	\$24.54
	2015	\$157.00
	2014	\$103.70
	2013	\$140.72
	2012	\$73.39
	2011	\$107.21
	2010	\$85.28
	2009	\$31.95
	2008	\$49.66
	2007	\$33.26
	2006	\$46.57
	2005	\$60.07
	2004	\$34.98
	2002	(\$1.15)
	2001	\$11.14
	1997	\$9.44
	1996	\$3.49
	1976	\$4.12



LANE COUNTY

District Fur	nd Account	Description	Year	Period Revenue
CROW-APPL	EGATE-LORANE SCHOOL DIS	TRICT 66		
45-4	4066 CROW-APPLEGATE-LO	DRANE SCHOOL DISTRICT 66		
	45-4066-27101	Revenue	2023	\$86,886.22
			2022	\$305.63
			2021	\$118.50
			2020	\$83.21
			2019	\$38.67
			2018	\$9.52
			2017	\$24.29
			2016	\$3.81
			2015	\$21.31
			2014	\$12.75
			2013	\$16.01
			2012	\$7.83
			2011	\$11.97
			2010	\$9.43
			2009	\$3.55
			2008	\$5.34
			2007	\$3.56
			2006	\$5.86
			2005	\$6.88
			2004	\$3.48
			2002	(\$0.15)
			2001	\$1.36
			1997	\$1.47
			1996	\$0.49
	45 4000 07400	1.4 . 15	1976	\$0.76
	45-4066-27102	Interest Revenue	2022	\$23.72
			2021	\$22.18
			2020	\$24.09
			2019 2018	\$15.12
				\$4.69 \$14.61
			2017 2016	\$14.61 \$2.29
			2015	\$16.48
			2013	\$10.48
			2013	\$16.33
			2012	\$8.84
			2011	\$14.72
			2010	\$12.51
			2009	\$5.08
			2008	\$8.30
			2007	\$5.89
			2006	\$10.27
			2005	\$12.68
			2004	\$6.77
			2002	(\$0.31)
			2001	\$3.09
			1997	\$3.97
			1996	\$1.38
			1976	\$1.79
			Fund Total:	\$87,827.4



Distric	t Total:	\$87,827.46
Totals by Year:	2023	\$86,886.22
	2022	\$329.35
	2021	\$140.68
	2020	\$107.30
	2019	\$53.79
	2018	\$14.21
	2017	\$38.90
	2016	\$6.10
	2015	\$37.79
	2014	\$23.97
	2013	\$32.34
	2012	\$16.67
	2011	\$26.69
	2010	\$21.94
	2009	\$8.63
	2008	\$13.64
	2007	\$9.45
	2006	\$16.13
	2005	\$19.56
	2004	\$10.25
	2002	(\$0.46)
	2001	\$4.45
	1997	\$5.44
	1996	\$1.87
	1976	\$2.55



LANE COUNTY

District Fun	nd Account	Description	Year	Period Revenue
EUGENE SCI	HOOL DISTRICT 4J			
45-4	4004 EUGENE SCHOOL DISTRICT 4J			
	45-4004-27101	Revenue	2023	\$6,101,450.53
			2022	\$21,326.77
			2021	\$7,597.51
			2020	\$5,890.31
			2019	\$2,782.32
			2018	\$632.25
			2017	\$1,640.36
			2016	\$296.30
			2015	\$1,699.20
			2014	\$1,023.57
			2013	\$1,263.59
			2012	\$578.41
			2011	\$845.21
			2010	\$664.94
			2009	\$261.09
			2008	\$369.76
			2007	\$246.84
			2006	\$416.71
			2005	\$506.84
			2004	\$237.35
			2002	(\$7.96)
			2001	\$66.95
			1997	\$79.30
			1996	\$28.11
			1976	\$28.42
	45-4004-27102	Interest Revenue	2022	\$1,654.99
			2021	\$1,421.76
			2020	\$1,705.52
			2019	\$1,088.16
			2018	\$310.99
			2017	\$986.33
			2016	\$178.36
			2015	\$1,314.39
			2014	\$900.88
			2013	\$1,288.93
			2012	\$653.25
			2011	\$1,039.14
			2010	\$882.24
			2009	\$373.30
			2008	\$574.66
			2007	\$408.39
			2006	\$730.19
			2005	\$933.46
			2004	\$461.92
			2002	(\$17.33)
			2001	\$152.69
			1997	\$213.39
			1996	\$78.79
			1976	\$96.07
			Fund Total:	\$6,167,355.15



Distric	t Total:	\$6,167,355.15
Totals by Year:	2023	\$6,101,450.53
	2022	\$22,981.76
	2021	\$9,019.27
	2020	\$7,595.83
	2019	\$3,870.48
	2018	\$943.24
	2017	\$2,626.69
	2016	\$474.66
	2015	\$3,013.59
	2014	\$1,924.45
	2013	\$2,552.52
	2012	\$1,231.66
	2011	\$1,884.35
	2010	\$1,547.18
	2009	\$634.39
	2008	\$944.42
	2007	\$655.23
	2006	\$1,146.90
	2005	\$1,440.30
	2004	\$699.27
	2002	(\$25.29)
	2001	\$219.64
	1997	\$292.69
	1996	\$106.90
	1976	\$124.49



LANE COUNTY

District Fu	und Accoun	<u> </u>	Description	Year	Period Revenue
FERN RIDG	SE SCHOOL DIS				
45		RIDGE SCHOOL DISTRICT 28	J		
	45-4028	-27101	Revenue	2023	\$320,231.02
				2022	\$1,113.43
				2021	\$411.90
				2020	\$300.44
				2019	\$145.79
				2018	\$35.81
				2017	\$94.66
				2016	\$17.22
				2015	\$99.58
				2014	\$60.16
				2013	\$76.90
				2012	\$37.17
				2011	\$52.46
				2010	\$39.78
				2009	\$14.25
				2008	\$20.65
				2007	\$13.16
				2006	\$22.72
				2005	\$28.61
				2004 2002	\$14.63
				2002	(\$0.46) \$4.30
				1997	\$3.55
				1996	\$1.30
				1976	\$1.56
	45-4028	-27102	Interest Revenue	2022	\$86.41
	43-4020	-27 102	interest revenue	2021	\$77.07
				2020	\$86.98
				2019	\$57.02
				2018	\$17.62
				2017	\$56.92
				2016	\$10.36
				2015	\$77.03
				2014	\$52.95
				2013	\$78.44
				2012	\$41.98
				2011	\$64.51
				2010	\$52.78
				2009	\$20.36
				2008	\$31.61
				2007	\$21.78
				2006	\$39.81
				2005	\$52.69
				2004	\$28.48
				2002	(\$1.01)
				2001	\$9.79
				1997	\$9.56
				1996	\$3.66
				1976	\$4.30



Distric	t Total:	\$323,821.69
Totals by Year:	2023	\$320,231.02
	2022	\$1,199.84
	2021	\$488.97
	2020	\$387.42
	2019	\$202.81
	2018	\$53.43
	2017	\$151.58
	2016	\$27.58
	2015	\$176.61
	2014	\$113.11
	2013	\$155.34
	2012	\$79.15
	2011	\$116.97
	2010	\$92.56
	2009	\$34.61
	2008	\$52.26
	2007	\$34.94
	2006	\$62.53
	2005	\$81.30
	2004	\$43.11
	2002	(\$1.47)
	2001	\$14.09
	1997	\$13.11
	1996	\$4.96
	1976	\$5.86



LANE COUNTY

District	Fund	Account	Description	Year	Period Revenue
HARRIS	BURG SC	CHOOL DISTRICT 7			
	45-4055	HARRISBURG SCHOOL DISTRICT/W	YATT		
		45-4055-27101	Revenue	2001	\$0.02
				1997	\$0.02
				1996	\$0.01
		45-4055-27102	Interest Revenue	2002	(\$0.01)
				2001	\$0.04
				1997	\$0.06
				1996	\$0.02
				1976	\$0.03
	45-4155	HARRISBURG SCHOOL DISTRICT		Fund Total:	\$0.19
		45-4155-27101	Revenue	2023	\$8,438.87
		40 4 100 27 10 1	Novembe	2022	\$29.98
				2021	\$11.87
				2020	\$8.54
				2019	\$4.07
				2018	\$1.29
				2017	\$3.32
				2016	\$0.61
				2015	\$3.63
				2014	\$2.19
				2013	\$2.70
				2012	\$1.41
				2011	\$1.92
				2010	\$1.48
				2009	\$0.52
				2008	\$0.78
				2007	\$0.52
				2006	\$0.88
				2005	\$1.08
				2004	\$0.61
				2002	(\$0.02)
				2002	\$0.19
				1997	\$0.17
				1996	\$0.06
				1976	\$0.00 \$0.12
		45-4155-27102	Interest Revenue	2022	\$2.32
		70-7 100-27 102	microsi Novembe	2022	\$2.23
				2021	\$2.47
				2019	\$1.59
				2018	\$0.64
				2017	\$1.99
				2016	\$0.37
				2015	\$2.81
				2014	\$1.94
				2013	\$2.76
				2013	\$2.70 \$1.59
				2012	\$2.36
				2010	\$2.30 \$1.97
				2009	\$0.75
				2009	\$1.21
				2007	\$0.87
				2007	φυ.ο <i>ι</i>



From 11-20-2023 To 11-24-2023

District	Fund	Account	Description	Year	Period Revenue
		45-4155-27102	Interest Revenue	2006	\$1.55
				2005	\$2.00
				2004	\$1.18
				2002	(\$0.04)
				2001	\$0.44
				1997	\$0.45
				1996	\$0.17
				1976	\$0.20
	47 4444	HARRIGRURG COLLOGI, DICTR	ICT	Fund Total:	\$8,550.61
	47-4111	HARRISBURG SCHOOL DISTR 47-4111-27101	Revenue	2023	\$2,686.85
		47-4111-27101	Neveriue	2023	\$9.81
				2021	\$4.05
				2020	\$2.92
				2019	\$1.50
		47-4111-27102	Interest Revenue	2022	\$0.75
		= =		2021	\$0.75
				2020	\$0.85
				2019	\$0.59
				Fund Total:	\$2,708.07
				District Total:	\$11,258.87
				Totals by Year: 2023	\$11,125.72
				2022	\$42.86
				2021	\$18.90
				2020	\$14.78
				2019	\$7.75
				2018	\$1.93
				2017	\$5.31
				2016	\$0.98
				2015	\$6.44
				2014	\$4.13
				2013	\$5.46
				2012	\$3.00
				2011	\$4.28
				2010	\$3.45
				2009	\$1.27
				2008	\$1.99
				2007	\$1.39
				2006	\$2.43
				2005	\$3.08
				2004	\$1.79
				2002	(\$0.07)
				2001	\$0.69
				1997	\$0.70
				1996	\$0.26
				1976	\$0.35



LANE COUNTY

District	Fund	Account	Description	Year	Period Revenue
JUNCTIO		SCHOOL DISTRICT 69			
	45-4069				
		45-4069-27101	Revenue	2023	\$355,267.48
				2022	\$1,163.44
				2021	\$473.56
				2020	\$333.77
				2019	\$159.50
				2018	\$39.12
				2017	\$103.07
				2016	\$18.85
				2015	\$80.17
				2014	\$48.71
				2013	\$59.66
				2012	\$29.16
				2011	\$40.66
				2010	\$31.24
				2009	\$11.50
				2008	\$16.59
				2007	\$10.75
				2006	\$17.73
				2005	\$22.16
				2004	\$11.19
				2002	(\$0.49)
				2001	\$4.53
				1997	\$5.66
				1996	\$2.02
				1976	\$2.74
		45-4069-27102	Interest Revenue	2022	\$90.28
				2021	\$88.62
				2020	\$96.64
				2019	\$62.38
				2018	\$19.24
				2017	\$61.98
				2016	\$11.35
				2015	\$62.01
				2014	\$42.87
				2013	\$60.85
				2012	\$32.93
				2011	\$50.00
				2010	\$41.45
				2009	\$16.44
				2008	\$25.53
				2007	\$17.78
				2006	\$31.07
				2005	\$40.81
				2004	\$21.78
				2002	(\$1.06)
				2001	\$10.33
				1997	\$15.23
				1996	\$5.66
				1976	\$6.86
				Fund Total:	\$358,863.80



Distric	t Total:	\$358,863.80
Totals by Year:	2023	\$355,267.48
	2022	\$1,253.72
	2021	\$562.18
	2020	\$430.41
	2019	\$221.88
	2018	\$58.36
	2017	\$165.05
	2016	\$30.20
	2015	\$142.18
	2014	\$91.58
	2013	\$120.51
	2012	\$62.09
	2011	\$90.66
	2010	\$72.69
	2009	\$27.94
	2008	\$42.12
	2007	\$28.53
	2006	\$48.80
	2005	\$62.97
	2004	\$32.97
	2002	(\$1.55)
	2001	\$14.86
	1997	\$20.89
	1996	\$7.68
	1976	\$9.60



LANE COUNTY

District	Fund	Account	Description	Year	Period Revenue
LANE C	OMMUNI	TY COLLEGE			
	48-4180	LANE COMMUNITY COLLEGE			
		48-4180-27101	Revenue	2023	\$1,515,960.40
				2022	\$5,281.31
				2021	\$2,087.65
				2020	\$1,508.48
				2019	\$624.13
				2018	\$155.13
				2017	\$410.18
				2016	\$74.55
				2015	\$419.15
				2014	\$267.85
				2013	\$338.32
				2012	\$166.05
				2011	\$235.24
				2010	\$176.17
				2009	\$64.81
				2008	\$93.60
				2007	\$59.72
				2006	\$100.67
				2005	\$131.24
				2004	\$66.90
				2002	(\$2.20)
				2001	\$19.84
				1997	\$23.71
				1996	\$8.69
				1976	\$5.95
		48-4180-27102	Interest Revenue	2022	\$409.86
				2021	\$390.67
				2020	\$436.77
				2019	\$244.09
				2018	\$76.31
				2017	\$246.64
				2016	\$44.87
				2015	\$324.22
				2014	\$235.75
				2013	\$345.11
				2012	\$187.54
				2011	\$289.21
				2010	\$233.74
				2009	\$92.67
				2008	\$143.35
				2007	\$98.80
				2006	\$176.40
				2005	\$241.71
				2004	\$130.20
				2002	(\$4.77)
				2001	\$45.25
				1997	\$63.80
				1996	\$24.35
				1976	\$28.72
				Fund Total:	\$1,532,782.80



I: \$1,532,782.80
\$1,515,960.40
\$5,691.17
\$2,478.32
\$1,945.25
\$868.22
\$231.44
\$656.82
\$119.42
\$743.37
\$503.60
\$683.43
\$353.59
\$524.45
\$409.91
\$157.48
\$236.95
\$158.52
\$277.07
\$372.95
\$197.10
(\$6.97)
\$65.09
\$87.51
\$33.04
\$34.67



LANE COUNTY

District	Fund	Account	Description	Year	Period Revenue
LANE E	DUCATIO	N SERVICE DISTRICT			
	05-0000		RICT		
		05-0000-27101	Revenue	2023	\$353,157.07
				2022	\$1,230.35
				2021	\$482.87
				2020	\$346.59
				2019	\$164.51
				2018	\$40.70
				2017	\$107.38
				2016	\$19.60
				2015	\$113.21
				2014	\$68.77
				2013	\$86.27
				2012	\$42.39
				2011	\$59.24
				2010	\$45.44
				2009	\$16.84
				2008	\$23.90
				2007	\$15.99
				2006	\$26.32
				2005	\$33.08
				2004	\$16.77
				2002	(\$0.55)
				2001	\$5.12
				1997	\$6.12
				1996	\$2.25
		05-0000-27102	Interest Revenue	2022	\$95.49
				2021	\$90.36
				2020	\$100.35
				2019	\$64.34
				2018	\$20.01
				2017	\$64.57
				2016	\$11.80
				2015	\$87.57
				2014	\$60.52
				2013	\$88.00
				2012	\$47.88
				2011	\$72.83
				2010	\$60.29
				2009	\$24.08
				2008	\$37.17
				2007	\$26.45
				2006	\$46.14
				2005	\$60.92
				2004	\$32.64
				2002	(\$1.19)
				2001	\$11.68
				1997	\$16.47
				1996	\$6.30
				1976	\$7.41
				Fund Total:	\$357,242.31



Distric	t Total:	\$357,242.31
Totals by Year:	2023	\$353,157.07
	2022	\$1,325.84
	2021	\$573.23
	2020	\$446.94
	2019	\$228.85
	2018	\$60.71
	2017	\$171.95
	2016	\$31.40
	2015	\$200.78
	2014	\$129.29
	2013	\$174.27
	2012	\$90.27
	2011	\$132.07
	2010	\$105.73
	2009	\$40.92
	2008	\$61.07
	2007	\$42.44
	2006	\$72.46
	2005	\$94.00
	2004	\$49.41
	2002	(\$1.74)
	2001	\$16.80
	1997	\$22.59
	1996	\$8.55
	1976	\$7.41



LANE COUNTY

District Fund	d Account	Description	Year	Period Revenue
LINCOLN COL	INTY SCHOOL DISTRICT 143			
45-4	143 LINCOLN COUNTY SCHO	OOL DISTRICT		
	45-4143-27101	Revenue	2023	\$11,531.66
			2022	\$40.17
			2021	\$16.10
			2020	\$11.74
			2019	\$5.39
			2018	\$1.37
			2017	\$3.66
			2016	\$0.67
			2015	\$3.95
			2014	\$2.37
			2013	\$3.00
			2012	\$1.47
			2011	\$2.22
			2010	\$1.71
			2009	\$0.63
			2008	\$0.86
			2007	\$0.55
			2006	\$0.92
			2005	\$1.20
			2004	\$0.53
			2002	(\$0.02)
			2001	\$0.17
			1997	\$0.22
			1996	\$0.08
			1976	\$0.06
	45-4143-27102	Interest Revenue	2022	\$3.12
			2021	\$3.01
			2020	\$3.40
			2019	\$2.12
			2018	\$0.68
			2017	\$2.20
			2016	\$0.40
			2015	\$3.05
			2014	\$2.08
			2013	\$3.06
			2012	\$1.66
			2011	\$2.74
			2010	\$2.28
			2009	\$0.89
			2008	\$1.33
			2007	\$0.92
			2006	\$1.62
			2005	\$2.20
			2004	\$1.03
			2002	(\$0.04)
			2001	\$0.40
			1997	\$0.58
			1996	\$0.23
			1976	\$0.26
			Fund Total:	\$11,669.90
	165 LINCOLN COUNTY SCHO	OL DIOTRICT 405		•



Fund Revenue Distribution For Period

From 11-20-2023 To 11-24-2023

District	Fund	Account	Description	Year	Period Revenue
		45-4165-27101	Revenue	2004	\$0.06
				2001	\$0.02
				1997	\$0.02
				1996	\$0.01
				1976	\$0.04
		45-4165-27102	Interest Revenue	2004	\$0.11
				2002	(\$0.01)
				2001	\$0.05
				1997	\$0.05
				1996	\$0.02
				1976	\$0.02
				Fund Total:	\$0.39
				District Total:	\$11,670.29
				Totals by Year: 2023	\$11,531.66
				2022	\$43.29
				2021	\$19.11
				2020	\$15.14
				2019	\$7.51
				2018	\$2.05
				2017	\$5.86
				2016	\$1.07
				2015	\$7.00
				2014	\$4.45
				2013	\$6.06
				2012	\$3.13
				2011	\$4.96
				2010	\$3.99
				2009	\$1.52
				2008	\$2.19
				2007	\$1.47
				2006	\$2.54
				2005	\$3.40
				2004	\$1.73
				2002	(\$0.07)
				2001	\$0.64
				1997	\$0.87
				1996	\$0.34
				1976	\$0.38



LANE COUNTY

District	Fund	Account	Description	Year	Period Revenue
LINN-BE	ENTON-LI	NCOLN ESD			
	45-4170	LINN-BENTON-LINCOLN ESD			
		45-4170-27101	Revenue	2023	\$1,405.84
				2022	\$4.92
				2021	\$1.94
				2020	\$1.39
				2019	\$0.66
				2018	\$0.17
				2017	\$0.44
				2016	\$0.08
				2015	\$0.47
				2014	\$0.28
				2013	\$0.35
				2012	\$0.18
				2011	\$0.25
				2010	\$0.19
				2009	\$0.07
				2008	\$0.10
				2007	\$0.07
				2006	\$0.11
				2005	\$0.14
				2004	\$0.07
				2001	\$0.02
				1997	\$0.03
				1996	\$0.01
		45-4170-27102	Interest Revenue	2022	\$0.38
			2021	\$0.37	
				2020	\$0.41
				2019	\$0.26
				2018	\$0.08
				2017	\$0.27
				2016	\$0.05
				2015	\$0.37
				2014	\$0.26
				2013	\$0.36
				2012	\$0.20
				2011	\$0.31
				2010	\$0.26
				2009	\$0.10
				2008	\$0.15
				2007	\$0.11
				2006	\$0.19
				2005	\$0.26
				2004	\$0.14
				2002	(\$0.01)
				2001	\$0.05
				1997	\$0.07
				1996	\$0.03
				1976	\$0.03
				Fund Total:	\$1,422.48



Distric	t Total:	\$1,422.48
Totals by Year:	2023	\$1,405.84
	2022	\$5.30
	2021	\$2.31
	2020	\$1.80
	2019	\$0.92
	2018	\$0.25
	2017	\$0.71
	2016	\$0.13
	2015	\$0.84
	2014	\$0.54
	2013	\$0.71
	2012	\$0.38
	2011	\$0.56
	2010	\$0.45
	2009	\$0.17
	2008	\$0.25
	2007	\$0.18
	2006	\$0.30
	2005	\$0.40
	2004	\$0.21
	2002	(\$0.01)
	2001	\$0.07
	1997	\$0.10
	1996	\$0.04
	1976	\$0.03



LANE COUNTY

District Fund	Account	Description	Year	Period Revenue
LOWELL SCHO	OOL DISTRICT 71			
45-40				
	45-4071-27101	Revenue	2023	\$72,601.84
			2022	\$252.25
			2021	\$99.07
			2020	\$68.29
			2019	\$32.45
			2018	\$7.96
			2017	\$17.33
			2016	\$3.00
			2015	\$17.07
			2014	\$10.16
			2013	\$12.72
			2012	\$6.63
			2011	\$9.21
			2010	\$6.88
			2009	\$2.58
			2008	\$3.71
			2007	\$2.48
			2006	\$4.07
			2005	\$4.96
			2004	\$2.79
			2002	(\$0.09)
			2001	\$0.88
			1997	\$1.02
			1996	\$0.34
			1976	\$0.59
	45-4071-27102	Interest Revenue	2022	\$19.57
			2021	\$18.54
			2020	\$19.77
			2019	\$12.69
			2018	\$3.92
			2017	\$10.42
			2016	\$1.81
			2015	\$13.21
			2014	\$8.94
			2013 2012	\$12.97
				\$7.49
			2011 2010	\$11.31 \$9.14
			2010	\$9.14 \$3.69
			2009	\$5.09 \$5.77
			2007	\$3.77 \$4.11
			2006	\$7.13
			2005	\$9.13
			2003	\$5.43
			2002	(\$0.21)
			2002	\$1.99
			1997	\$2.75
			1996	\$0.95
			1976	\$1.24
			Fund Total:	\$73,359.95



Distric	t Total:	\$73,359.95
Totals by Year:	2023	\$72,601.84
	2022	\$271.82
	2021	\$117.61
	2020	\$88.06
	2019	\$45.14
	2018	\$11.88
	2017	\$27.75
	2016	\$4.81
	2015	\$30.28
	2014	\$19.10
	2013	\$25.69
	2012	\$14.12
	2011	\$20.52
	2010	\$16.02
	2009	\$6.27
	2008	\$9.48
	2007	\$6.59
	2006	\$11.20
	2005	\$14.09
	2004	\$8.22
	2002	(\$0.30)
	2001	\$2.87
	1997	\$3.77
	1996	\$1.29
	1976	\$1.83



LANE COUNTY

District	Fund	Account	Description	Year	Period Revenue
MAPLETO	ON SCH	OOL DISTRICT 32			
	45-4032	MAPLETON SCHOOL DISTRICT 32			
		45-4032-27101	Revenue	2023	\$41,424.93
				2022	\$144.20
				2021	\$56.23
				2020	\$40.21
				2019	\$19.38
				2018	\$4.76
				2017	\$12.66
				2016	\$2.31
				2015	\$10.40
				2014	\$6.20
				2013	\$7.99
				2012	\$4.06
				2011	\$5.62
				2010	\$4.50
				2009	\$1.68
				2008	\$2.49
				2007	\$1.62
				2006	\$2.69
				2005	\$3.42
				2004	\$1.71
				2002	(\$0.06)
				2001	\$0.56
				1997	\$0.68
				1996	\$0.25
				1976	\$0.62
		45-4032-27102	Interest Revenue	2022	\$11.20
				2021	\$10.53
				2020	\$11.64
				2019	\$7.58
				2018	\$2.34
				2017	\$7.62
				2016	\$1.39
				2015	\$8.05
				2014	\$5.45
				2013	\$8.16
				2012	\$4.59
				2011	\$6.92
				2010	\$5.97
				2009	\$2.40
				2008	\$3.84
				2007	\$2.69
				2006	\$4.72
				2005	\$6.30
				2004	\$3.33
				2002	(\$0.12)
				2001	\$1.27
				1997	\$1.82
				1996	\$0.70
				1976	\$0.82



Distric	t Total:	\$41,878.32
Totals by Year:	2023	\$41,424.93
	2022	\$155.40
	2021	\$66.76
	2020	\$51.85
	2019	\$26.96
	2018	\$7.10
	2017	\$20.28
	2016	\$3.70
	2015	\$18.45
	2014	\$11.65
	2013	\$16.15
	2012	\$8.65
	2011	\$12.54
	2010	\$10.47
	2009	\$4.08
	2008	\$6.33
	2007	\$4.31
	2006	\$7.41
	2005	\$9.72
	2004	\$5.04
	2002	(\$0.18)
	2001	\$1.83
	1997	\$2.50
	1996	\$0.95
	1976	\$1.44



LANE COUNTY

District	Funa	Account	Description	Year	Period Revenue
MARCOLA	A SCHO	OL DISTRICT 79J			
	45-4079				
		45-4079-27101	Revenue	2023	\$59,640.13
				2022	\$211.75
				2021	\$83.65
				2020	\$60.17
				2019	\$28.62
				2018	\$7.03
				2017	\$18.48
				2016	\$3.40
				2015	\$19.51
				2014	\$8.07
				2013	\$10.07
				2012	\$5.00
				2011	\$6.84
				2010	\$5.27
				2009	\$1.88
				2008	\$2.74
				2007	\$1.82
				2006	\$3.05
				2005	\$3.82
				2004	\$1.93
				2002	(\$0.07)
				2001	\$0.78
				1997	\$0.97 \$0.32
				1996 1976	\$0.32
		45-4079-27102	Interest Revenue	2022	\$16.44
		43-4079-27102	Interest Revenue	2022	\$15.66
				2020	\$17.41
				2019	\$17.41 \$11.20
				2018	\$3.46
				2017	\$11.12
				2016	\$2.05
				2015	\$15.09
				2014	\$7.11
				2013	\$10.27
				2012	\$5.64
				2011	\$8.41
				2010	\$6.99
				2009	\$2.69
				2008	\$4.25
				2007	\$3.02
				2006	\$5.34
				2005	\$7.04
				2004	\$3.76
				2002	(\$0.15)
				2001	\$1.77
				1997	\$2.60
				1996	\$0.89
				1976	\$1.17



Distric	t Total:	\$60,288.85
Totals by Year:	2023	\$59,640.13
	2022	\$228.19
	2021	\$99.31
	2020	\$77.58
	2019	\$39.82
	2018	\$10.49
	2017	\$29.60
	2016	\$5.45
	2015	\$34.60
	2014	\$15.18
	2013	\$20.34
	2012	\$10.64
	2011	\$15.25
	2010	\$12.26
	2009	\$4.57
	2008	\$6.99
	2007	\$4.84
	2006	\$8.39
	2005	\$10.86
	2004	\$5.69
	2002	(\$0.22)
	2001	\$2.55
	1997	\$3.57
	1996	\$1.21
	1976	\$1.56



LANE COUNTY

District	Fund	Account	Description	Year	Period Revenue
MCKENZ	ZIE SCHO	OOL DISTRICT 68			
	45-4068				
		45-4068-27101	Revenue	2023	\$81,038.26
				2022	\$269.57
				2021	\$103.18
				2020	\$85.86
				2019	\$40.75
				2018	\$10.17
				2017	\$26.84
				2016	\$7.08
				2015	\$40.97
				2014	\$25.10
				2013	\$32.10
				2012	\$15.97
				2011	\$21.55
				2010	\$16.57
				2009	\$6.00
				2008	\$8.67
				2007	\$5.89
				2006	\$9.62
				2005	\$12.16
				2004	\$6.26 (\$0.24)
				2002	(\$0.21)
				2001	\$2.00
				1997 1996	\$1.59 \$0.56
				1976	\$0.86
		45-4068-27102	Interest Revenue	2022	\$20.92
		43-4000-27 102	interest Nevenue	2022	\$19.31
				2020	\$24.87
				2019	\$15.94
				2018	\$5.00
				2017	\$16.14
				2016	\$4.26
				2015	\$31.69
				2014	\$22.09
				2013	\$32.74
				2012	\$18.03
				2011	\$26.50
				2010	\$21.99
				2009	\$8.59
				2008	\$13.55
				2007	\$9.75
				2006	\$16.86
				2005	\$22.40
				2004	\$12.18
				2002	(\$0.47)
				2001	\$4.57
				1997	\$4.28
				1996	\$1.58
				1976	\$1.92
				Fund Total:	\$82,142.06



Distric	t Total:	\$82,142.06
Totals by Year:	2023	\$81,038.26
	2022	\$290.49
	2021	\$122.49
	2020	\$110.73
	2019	\$56.69
	2018	\$15.17
	2017	\$42.98
	2016	\$11.34
	2015	\$72.66
	2014	\$47.19
	2013	\$64.84
	2012	\$34.00
	2011	\$48.05
	2010	\$38.56
	2009	\$14.59
	2008	\$22.22
	2007	\$15.64
	2006	\$26.48
	2005	\$34.56
	2004	\$18.44
	2002	(\$0.68)
	2001	\$6.57
	1997	\$5.87
	1996	\$2.14
	1976	\$2.78



LANE COUNTY

District Fund Account	Description	Year	Period Revenue
MONROE SCHOOL DISTRICT 1J			
45-4102 MONROE SCHOOL DISTRI	ICT 1J		
45-4102-27101	Revenue	2023	\$3,679.42
		2022	\$12.76
		2021	\$5.01
		2020	\$3.58
		2019	\$1.74
		2018	\$0.53
		2017	\$0.91
		2016	\$0.17
		2015	\$0.96
		2014	\$0.61
		2013	\$0.76
		2012	\$0.36
		2011	\$0.53
		2010	\$0.40
		2009	\$0.15
		2008	\$0.21
		2007	\$0.14
		2006	\$0.23
		2005	\$0.31
		2004	\$0.16
		2002	(\$0.01
		2001	\$0.05
		1997	\$0.07
		1996	\$0.02
45-4102-27102	Interest Revenue	2022	\$0.99
		2021	\$0.94
		2020	\$1.05
		2019	\$0.68
		2018	\$0.27
		2017	\$0.55
		2016	\$0.10
		2015	\$0.74
		2014	\$0.54
		2013	\$0.78
		2012	\$0.41
		2011	\$0.65
		2010	\$0.53
		2009	\$0.21
		2008	\$0.33
		2007	\$0.23
		2006	\$0.42
		2005	\$0.57
		2004	\$0.31
		2002	(\$0.02
		2001	\$0.13
		1997	\$0.19
		1996	\$0.06
		1976	\$0.09
		Fund Total:	\$3,719.82



Distric	t Total:	\$3,719.82
Totals by Year:	2023	\$3,679.42
	2022	\$13.75
	2021	\$5.95
	2020	\$4.63
	2019	\$2.42
	2018	\$0.80
	2017	\$1.46
	2016	\$0.27
	2015	\$1.70
	2014	\$1.15
	2013	\$1.54
	2012	\$0.77
	2011	\$1.18
	2010	\$0.93
	2009	\$0.36
	2008	\$0.54
	2007	\$0.37
	2006	\$0.65
	2005	\$0.88
	2004	\$0.47
	2002	(\$0.03)
	2001	\$0.18
	1997	\$0.26
	1996	\$0.08
	1976	\$0.09



LANE COUNTY

District	Fund	Account	Description	Year	Period Revenue
OAKRIDO	GE SCHO	OOL DISTRICT 76			
	45-4076	OAKRIDGE SCHOOL DISTRICT 76			
		45-4076-27101	Revenue	2023	\$74,796.63
				2022	\$270.95
				2021	\$104.67
				2020	\$75.40
				2019	\$35.92
				2018	\$8.64
				2017	\$23.19
				2016	\$4.30
				2015	\$24.45
				2014	\$14.55
				2013	\$18.76
				2012	\$9.42
				2011	\$12.18
				2010	\$9.26
				2009	\$4.04
				2008	\$6.02
				2007	\$3.75
				2006	\$6.18
				2005	\$7.48
				2004	\$4.04
				2002	(\$0.14)
				2001	\$1.31
				1997	\$1.25
				1996	\$0.47
		45 4070 07400		1976	\$1.35
		45-4076-27102	Interest Revenue	2022	\$21.02
				2021	\$19.59
				2020	\$21.83
				2019	\$14.05
				2018	\$4.24
				2017 2016	\$13.94 \$2.59
				2015	\$18.91
				2014	\$12.80
				2013	\$12.60 \$19.13
				2012	\$10.64
				2011	\$14.97
				2010	\$12.28
				2009	\$5.76
				2008	\$9.14
				2007	\$6.20
				2006	\$10.83
				2005	\$13.78
				2004	\$7.87
				2002	(\$0.30)
				2001	\$2.99
				1997	\$3.36
				1996	\$1.30
				1976	\$1.51
				Fund Total:	\$75,692.50



Diatria	4 Ta4al:	Φ7F COO FO
Distric	t Total:	\$75,692.50
Totals by Year:	2023	\$74,796.63
	2022	\$291.97
	2021	\$124.26
	2020	\$97.23
	2019	\$49.97
	2018	\$12.88
	2017	\$37.13
	2016	\$6.89
	2015	\$43.36
	2014	\$27.35
	2013	\$37.89
	2012	\$20.06
	2011	\$27.15
	2010	\$21.54
	2009	\$9.80
	2008	\$15.16
	2007	\$9.95
	2006	\$17.01
	2005	\$21.26
	2004	\$11.91
	2002	(\$0.44)
	2001	\$4.30
	1997	\$4.61
	1996	\$1.77
	1976	\$2.86



LANE COUNTY

District	Fund	Account	Description	Year	Period Revenue
PLEASA		SCHOOL DISTRICT 1			
	45-400°				
		45-4001-27101	Revenue	2023	\$201,662.43
				2022	\$743.49
				2021	\$289.76
				2020	\$203.44
				2019	\$93.38
				2018	\$24.30
				2017	\$63.07
				2016	\$11.46
				2015	\$65.15
				2014	\$38.30
				2013	\$47.88
				2012	\$23.37
				2011	\$32.85
				2010	\$26.32
				2009	\$10.15
				2008	\$14.24
				2007	\$9.57
				2006	\$16.68
				2005	\$21.23
				2004	\$10.50
				2002	(\$0.33)
				2001	\$3.13
				1997	\$4.14
				1996	\$0.97
		45 4004 07400		1976	\$1.49
		45-4001-27102	Interest Revenue	2022	\$57.68
				2021	\$54.22
				2020	\$58.91
				2019	\$36.52
				2018	\$11.95
				2017	\$37.92
				2016	\$6.90 \$50.40
				2015	\$50.40
				2014 2013	\$33.72 \$48.84
				2012	\$26.40
				2012	\$40.38
				2010	\$34.92
				2009	\$14.52
				2008	\$22.18
				2007	\$15.83
				2006	\$29.21
				2005	\$39.10
				2004	\$20.43
				2002	(\$0.70)
				2001	\$7.13
				1997	\$11.14
				1996	\$2.72
				1976	\$5.01
				-	
				Fund Total:	\$204,082.30



Distric	t Total:	\$204,082.30
Totals by Year:	2023	\$201,662.43
	2022	\$801.17
	2021	\$343.98
	2020	\$262.35
	2019	\$129.90
	2018	\$36.25
	2017	\$100.99
	2016	\$18.36
	2015	\$115.55
	2014	\$72.02
	2013	\$96.72
	2012	\$49.77
	2011	\$73.23
	2010	\$61.24
	2009	\$24.67
	2008	\$36.42
	2007	\$25.40
	2006	\$45.89
	2005	\$60.33
	2004	\$30.93
	2002	(\$1.03)
	2001	\$10.26
	1997	\$15.28
	1996	\$3.69
	1976	\$6.50



LANE COUNTY

District	Fund	Account	Description	Year	Period Revenue
SIUSLAV	w scho	OL DISTRICT 97J			
	45-4097	SIUSLAW SCHOOL DISTRICT 97J			
		45-4097-27101	Revenue	2023	\$417,028.10
				2022	\$1,454.28
				2021	\$573.64
				2020	\$407.67
				2019	\$193.62
				2018	\$56.61
				2017	\$151.40
				2016	\$27.68
				2015	\$158.66
				2014	\$97.59
				2013	\$124.66
				2012	\$61.57
				2011	\$87.34
				2010	\$70.45
				2009	\$25.51
				2008	\$32.54
				2007	\$21.29
				2006	\$35.51
				2005	\$44.44
				2004	\$22.97
				2002	(\$0.74)
				2001	\$6.96
				1997	\$6.89
				1996	\$2.61
				1976	\$1.73
		45-4097-27102	Interest Revenue	2022	\$112.85
				2021	\$107.35
				2020	\$118.04
				2019	\$75.72
				2018	\$27.84
				2017	\$91.04
				2016	\$16.66
				2015	\$122.73
				2014	\$85.89
				2013	\$127.16
				2012	\$69.54
				2011	\$107.38
				2010	\$93.47
				2009	\$36.48
				2008	\$50.24
				2007	\$35.22
				2006	\$62.23
				2005	\$81.85
				2004	\$44.71
				2002	(\$1.62)
				2001	\$15.88
				1997	\$18.55
				1996	\$7.32
				1976	\$8.35
				Fund Total:	\$422,207.86



Distric	t Total:	\$422,207.86
Totals by Year:	2023	\$417,028.10
	2022	\$1,567.13
	2021	\$680.99
	2020	\$525.71
	2019	\$269.34
	2018	\$84.45
	2017	\$242.44
	2016	\$44.34
	2015	\$281.39
	2014	\$183.48
	2013	\$251.82
	2012	\$131.11
	2011	\$194.72
	2010	\$163.92
	2009	\$61.99
	2008	\$82.78
	2007	\$56.51
	2006	\$97.74
	2005	\$126.29
	2004	\$67.68
	2002	(\$2.36)
	2001	\$22.84
	1997	\$25.44
	1996	\$9.93
	1976	\$10.08



LANE COUNTY

District	Fund	Account	Description	Year	Period Revenue
SOUTH		CHOOL DISTRICT 45J			
	45-404	SOUTH LANE SCHOOL DISTRICT 45	J		
		45-4045-27101	Revenue	2023	\$482,605.64
				2022	\$1,676.92
				2021	\$658.69
				2020	\$472.18
				2019	\$211.55
				2018	\$55.30
				2017	\$147.51
				2016	\$28.17
				2015	\$145.30
				2014	\$88.43
				2013	\$116.24
				2012	\$55.31
				2011	\$79.25
				2010	\$61.82
				2009	\$22.61
				2008	\$32.14
				2007	\$21.50
				2006	\$35.55
				2005	\$45.03
				2004	\$22.86
				2002	(\$0.77)
				2001	\$7.11
				1997	\$6.23
				1996	\$2.30
				1976	\$3.42
		45-4045-27102	Interest Revenue	2022	\$130.13
				2021	\$123.27
				2020	\$136.72
				2019	\$82.74
				2018	\$27.21
				2017	\$88.70
				2016	\$16.96
				2015	\$112.39
				2014	\$77.83
				2013	\$118.56
				2012	\$62.46
				2011	\$97.42
				2010	\$82.02
				2009	\$32.34
				2008	\$49.99
				2007	\$35.58
				2006	\$62.30
				2005 2004	\$82.93 \$44.49
				2002	(\$1.67) \$16.20
				2001 1997	\$16.20 \$16.77
				1996 1976	\$6.44 \$7.55
				_	\$7.55
				Fund Total:	\$488,109.62



Distric	t Total:	\$488,109.62
Totals by Year:	2023	\$482,605.64
	2022	\$1,807.05
	2021	\$781.96
	2020	\$608.90
	2019	\$294.29
	2018	\$82.51
	2017	\$236.21
	2016	\$45.13
	2015	\$257.69
	2014	\$166.26
	2013	\$234.80
	2012	\$117.77
	2011	\$176.67
	2010	\$143.84
	2009	\$54.95
	2008	\$82.13
	2007	\$57.08
	2006	\$97.85
	2005	\$127.96
	2004	\$67.35
	2002	(\$2.44)
	2001	\$23.31
	1997	\$23.00
	1996	\$8.74
	1976	\$10.97



LANE COUNTY

District	Fund	Account	Description	Year	Period Revenue
SPRING	FIELD S	CHOOL DISTRICT 19			
	45-4019	SPRINGFIELD SCHOOL DISTRICT 19			
		45-4019-27101	Revenue	2023	\$1,594,833.08
				2022	\$5,605.36
				2021	\$2,184.43
				2020	\$1,583.74
				2019	\$753.27
				2018	\$185.63
				2017	\$497.22
				2016	\$91.34
				2015	\$519.38
				2014	\$314.16
				2013	\$385.18
				2012	\$192.02
				2011	\$270.18
				2010	\$203.39
				2009	\$74.20
				2008	\$106.74
				2007	\$71.27
				2006	\$116.88
				2005	\$146.28
				2004	\$75.37
				2002 2001	(\$2.44) \$23.31
				1997	\$23.31 \$30.83
				1997	\$30.63 \$11.32
				1976	\$11.32 \$10.41
		45-4019-27102	Interest Revenue	2022	\$434.99
		45-4019-27102	interest revenue	2022	\$408.79
				2020	\$458.57
				2019	\$294.60
				2018	\$91.31
				2017	\$298.97
				2016	\$54.98
				2015	\$401.76
				2014	\$276.50
				2013	\$392.90
				2012	\$216.87
				2011	\$332.18
				2010	\$269.87
				2009	\$106.10
				2008	\$165.91
				2007	\$117.91
				2006	\$204.80
				2005	\$269.40
				2004	\$146.68
				2002	(\$5.31)
				2001	\$53.17
				1997	\$82.96
				1996	\$31.74
				1976	\$37.35
				Fund Total:	\$1,613,425.55



Distric	t Total:	\$1,613,425.55
Totals by Year:	2023	\$1,594,833.08
	2022	\$6,040.35
	2021	\$2,593.22
	2020	\$2,042.31
	2019	\$1,047.87
	2018	\$276.94
	2017	\$796.19
	2016	\$146.32
	2015	\$921.14
	2014	\$590.66
	2013	\$778.08
	2012	\$408.89
	2011	\$602.36
	2010	\$473.26
	2009	\$180.30
	2008	\$272.65
	2007	\$189.18
	2006	\$321.68
	2005	\$415.68
	2004	\$222.05
	2002	(\$7.75)
	2001	\$76.48
	1997	\$113.79
	1996	\$43.06
	1976	\$47.76



LANE COUNTY

District	Fund	Account	Description	Year	Period Revenue
LANE C	OUNTY N	METROPOLITAN WW SER DISTICT			
	81-8101	LC METROPOLITAN WW SERVICE D	DISTRICT		
		81-8101-27101	Revenue	2001	\$0.64
				1997	\$4.18
				1996	\$1.44
		81-8101-27102	Interest Revenue	2001	\$0.90
				1997	\$6.92
				1996	\$2.47
				1976	\$3.12
			Fui	nd Total:	\$19.67
			Distri	ct Total:	\$19.67
			Totals by Year	2001	\$1.54
				1997	\$11.10
				1996	\$3.91
				1976	\$3.12



Fund Revenue Distribution For Period

From 11-20-2023 To 11-24-2023

District	Fund	Account	Description	Year	Period Revenue
LANE C	OUNTY I	NWWSDIL			
	81-810	LANE COUNTY METRO WASTEWAT	ER IN LIEU OF		
		81-8102-27101	Revenue	2001	\$0.04
		81-8102-27102	Interest Revenue	2001	\$0.06
				Fund Total:	\$0.10
				District Total:	\$0.10
				Totals by Year: 2001	\$0.10



District	Fund	Account	Description	Year	Period Revenue
PORT O	F SIUSLA	AW			
	75-0000	PORT OF SIUSLAW			
		75-0000-27101	Revenue	2023	\$15,516.17
				2022	\$54.11
				2021	\$21.38
				2020	\$15.25
				2019	\$7.27
				2018	\$1.79
				2017	\$4.76
				2016	\$0.88
				2015	\$5.09
				2014	\$3.12
				2013	\$4.03
				2012	\$1.99
				2011	\$2.77
				2010 2009	\$2.12 \$0.77
				2009	\$0.77 \$1.11
				2007	\$0.73
				2006	\$0.73 \$1.21
				2005	\$1.49
				2004	\$0.75
				2002	(\$0.03)
				2001	\$0.23
				1997	\$0.26
				1996	\$0.10
				1976	\$0.05
		75-0000-27102	Interest Revenue	2022	\$2.59
				2021	\$2.46
				2020	\$2.72
				2019	\$1.75
				2018	\$0.54
				2017	\$1.76
				2016	\$0.33
				2015	\$2.42
				2014	\$1.68
				2013	\$2.53
				2012	\$1.38
				2011	\$2.09
				2010	\$1.73
				2009	\$0.67
				2008	\$1.06
				2007	\$0.75
				2006	\$1.30
				2005	\$1.69
				2004	\$0.90
				2002	(\$0.03)
				2001	\$0.32
				1997	\$0.43
				1996 1976	\$0.17 \$0.20
				Fund Total:	\$15,678.84



District Total:		\$15,678.84
Totals by Year:	2023	\$15,516.17
	2022	\$56.70
	2021	\$23.84
	2020	\$17.97
	2019	\$9.02
	2018	\$2.33
	2017	\$6.52
	2016	\$1.21
	2015	\$7.51
	2014	\$4.80
	2013	\$6.56
	2012	\$3.37
	2011	\$4.86
	2010	\$3.85
	2009	\$1.44
	2008	\$2.17
	2007	\$1.48
	2006	\$2.51
	2005	\$3.18
	2004	\$1.65
	2002	(\$0.06)
	2001	\$0.55
	1997	\$0.69
	1996	\$0.27
	1976	\$0.25



LANE COUNTY

District	Fund	Account	Description	Year	Period Revenue
WESTE	RN LANE	AMBULANCE DISTRICT			
	65-0000	WESTERN LANE AMBULANCE DIS			
		65-0000-27101	Revenue	2023	\$75,105.78
				2022	\$262.04
				2021	\$103.24
				2020	\$73.67
				2019	\$35.05
				2018	\$8.64
				2017	\$22.91
				2016	\$4.21
				2015	\$24.40
				2014	\$14.99
				2013	\$19.35
				2012	\$9.50
				2011	\$9.81
				2010	\$7.55
				2009	\$2.72
				2008	\$3.93
				2007	\$1.90
				2006	\$3.12
				2005	\$3.84
				2004	\$1.47
				2002	(\$0.05)
				2001	\$0.44
				1997	\$0.54
			Interest Revenue	1996	\$0.20
				1976	\$0.10
		65-0000-27102		2022	\$12.49
				2021	\$11.88
				2020	\$13.12
				2019	\$8.43
				2018	\$2.61
				2017	\$8.47
				2016	\$1.56
				2015	\$11.60
				2014	\$8.11
				2013	\$12.14
				2012	\$6.60
				2011	\$7.41
				2010	\$6.16
				2009	\$2.39
				2008	\$3.42
				2007	\$1.93
				2006	\$3.36
				2005	\$4.35
				2004	\$1.76
				2002	(\$0.06)
				2001	\$0.62
				1997	\$0.89
				1996	\$0.35
				1976	\$0.40
				Fund Total:	\$75,849.34



District Total:		\$75,849.34
Totals by Year:	2023	\$75,105.78
	2022	\$274.53
	2021	\$115.12
	2020	\$86.79
	2019	\$43.48
	2018	\$11.25
	2017	\$31.38
	2016	\$5.77
	2015	\$36.00
	2014	\$23.10
	2013	\$31.49
	2012	\$16.10
	2011	\$17.22
	2010	\$13.71
	2009	\$5.11
	2008	\$7.35
	2007	\$3.83
	2006	\$6.48
	2005	\$8.19
	2004	\$3.23
	2002	(\$0.11)
	2001	\$1.06
	1997	\$1.43
	1996	\$0.55
	1976	\$0.50



LANE COUNTY

Fund Revenue Distribution For Period From 11-20-2023 To 11-24-2023

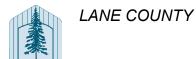
OREGON	_		5111 11-20-2025 10 11-24-2025			
District	Fund	Account	Description		Year	Period Revenue
DEARBO	ORN ISLA	ND WATER CONTROL DISTRICT				
	68-9010	DEARBORN ISLAND WATER CONTRO	OL DISTRICT			
		68-9010-27101	Revenue		2020	\$0.23
					2019	\$0.11
					2018	\$0.03
					2017	\$0.08
					2016	\$0.02
					2015	\$0.13
					2014	\$0.08
					2013	\$0.11
					2012	\$0.08
					2011	\$0.11
		68-9010-27102	Interest Revenue		2020	\$0.03
					2019	\$0.02
					2018	\$0.01
					2017	\$0.03
					2016	\$0.01
					2015	\$0.06
					2014	\$0.05
					2013	\$0.07
					2012	\$0.05
					2011	\$0.08
				Fund	l Total:	\$1.39
				Distric	t Total:	\$1.39
				Totals by Year:	2020	\$0.26
					2019	\$0.13
					2018	\$0.04
					2017	\$0.11
					2016	\$0.03
					2015	\$0.19
					2014	\$0.13
					2013	\$0.18
					2012	\$0.13

2011

\$0.19



District	Fund	Account	Description	Year	Period Revenue
DEXTER	R SANITA	RY DISTRICT			
	74-0000	DEXTER SANITARY DISTRICT			
		74-0000-27101	Revenue	2023	\$843.26
				2022	\$2.21
				2021	\$0.84
				2020	\$0.60
				2019	\$0.30
				2018	\$0.07
				2015	\$0.16
				2014	\$0.19
				2013	\$0.17
				2012	\$0.07
				2011	\$0.09
				2010	\$0.06
				2009	\$0.03
				2008	\$0.04
				2007	\$0.05
				2006	\$0.06
				2005	\$0.03
				2004	\$0.01
		74-0000-27102	Interest Revenue	2022	\$0.10
				2021	\$0.10
				2020	\$0.11
				2019	\$0.08
				2018	\$0.02
				2015	\$0.08
				2014	\$0.10
				2013	\$0.11
				2012	\$0.05
				2011	\$0.07
				2010	\$0.05
				2009	\$0.02
				2008	\$0.05
				2007	\$0.05
				2006	\$0.06
				2005	\$0.03
				2004	\$0.01
				1997	\$0.01
				Fund Total:	\$849.34



Fund Revenue Distribution For Period

From 11-20-2023 To 11-24-2023

District	Fund	Account	Description	Year	Period Revenue
			Distr	rict Total:	\$849.34
			Totals by Yea	r: 2023	\$843.26
				2022	\$2.31
				2021	\$0.94
				2020	\$0.71
				2019	\$0.38
				2018	\$0.09
				2015	\$0.24
				2014	\$0.29
				2013	\$0.28
				2012	\$0.12
				2011	\$0.16
				2010	\$0.11
				2009	\$0.05
				2008	\$0.09
				2007	\$0.10
				2006	\$0.12
				2005	\$0.06

2004

1997

\$0.02

\$0.01



LANE COUNTY

	District	Fund	Account	Description	Year	Period Revenue
Revenue	FERTILE	DISTRIC	CT IMPROVEMENT			_
2020 S0.08		68-6830	FERTILE DISTRICT IMPROVEMENT			
2019 \$0.03 2018 \$0.01 2017 \$0.02 2015 \$0.03 2014 \$0.02 2014 \$0.02 2014 \$0.02 2013 \$0.02 2013 \$0.02 2011 \$0.02 2011 \$0.02 2010 \$0.01 2011 \$0.02 2010 \$0.01 2006 \$0.01 2006 \$0.01 2006 \$0.01 2006 \$0.01 2007 \$0.01 2010 \$0.01 2010 \$0.01 2010 \$0.01 2010 \$0.01 2010 \$0.01 2010 \$0.01 2010 \$0.01 2010 \$0.01 2010 \$0.01 2010 \$0.01 2010 \$0.01 2011 \$0.01 2010 \$0.01 2011 \$0.01 2010 2010 \$0.01 2010 20			68-6830-27101	Revenue	2021	\$0.10
2018 S0.01					2020	\$0.08
2017 S0.02					2019	\$0.03
2015 \$0.03						
2014 S0.02						
2013 \$0.02 2012 \$0.01 \$0.02 2010 \$0.01 \$0.02 2010 \$0.01 \$0.02 2010 \$0.01 \$0.02 2006 \$0.01 \$0.02 \$0.05 \$0.01 \$0.02 \$0.05 \$0.01 \$0.05 \$0.01 \$0.00 \$0.01 \$0.00 \$0.01 \$0.00 \$0.01 \$0.00 \$0.01 \$0.00 \$0.01 \$0.00 \$0.01 \$0.05 \$0.01 \$0.05 \$0.01 \$0.05 \$0.01 \$0.05 \$0.01 \$0.05 \$0.01 \$0.05 \$0						
2012 \$0.01 2011 \$0.02 2010 \$0.01 2008 \$0.01 2008 \$0.01 2006 \$0.01 2006 \$0.01 2006 \$0.01 2006 \$0.01 2005 \$0.01 2005 \$0.01 2005 \$0.01 2019 \$0.01 2019 \$0.01 2019 \$0.01 2015 \$0.01 2015 \$0.01 2015 \$0.01 2013 \$0.01 2013 \$0.01 2013 \$0.01 2013 \$0.01 2012 \$0.01 2010 \$0.01 2010 \$0.01 2010 \$0.01 2006 \$0.02 2008 \$0.01 2007 \$0.002 2008 \$0.01 2007 \$0.002 2008 \$0.01 2007 \$0.002 2008 \$0.01 2007 \$0.002 2008 \$0.01 2007 \$0.002 2008 \$0.01 2007 \$0.002 2008 \$0.01 2007 \$0.002 2008 \$0.01 2007 \$0.002 2008 \$0.01 2007 \$0.002 2008 \$0.01 2007 \$0.002 2008 \$0.01 2007 \$0.002 2008 \$0.01 2007 \$0.002						
2011 \$0.02						
2010 \$0.01 2007 \$0.01 2006 \$0.01 2006 \$0.01 2006 \$0.01 2005 \$0.01 2005 \$0.01 2005 \$0.01 2005 \$0.01 2005 \$0.01 2007 \$0.01 2019 \$0.01 2017 \$0.01 2014 \$0.01 2014 \$0.01 2014 \$0.01 2014 \$0.01 2014 \$0.01 2014 \$0.01 2015 \$0.01 2010 \$0.01 2010 \$0.01 2010 \$0.01 2010 \$0.01 2010 \$0.01 2005 \$0.02 2005 \$0.03 2015 \$0.03 2015 \$0.04 2015 \$0.03 2015 \$0.04 2015 \$0.04 2015 \$0.03 2015 \$0.04 2015 \$0.03 2015 \$0.04 2015 \$0.03 2015 \$0.04 2015 \$0.03 2015 \$0.04 2015 \$0.03 2015 \$0.04 2015 \$0.03 2015 \$0.03 2015 \$0.03 2015 \$0.04 2015 \$0.03 2015						
2008 \$0.01 2006 \$0.01 2006 \$0.01 2006 \$0.01 2005 \$0.01 2005 \$0.01 \$0.005 \$0.01 \$0.005 \$0.01 \$0.005 \$0.01 \$0.005 \$0.01 \$0.005 \$0.01 \$0.005 \$0.01 \$0.005 \$0.01 \$0.005 \$0.01 \$0.005 \$0.01 \$0.005 \$0.01 \$0.02 \$0.09 \$0.04 \$0.01 \$0.02 \$0.09 \$0.04 \$0.01 \$0.03						
Company Comp						
Company Comp						
Company						
Interest Revenue 2021 \$0.01						
2020 \$0.01 2019 \$0.01 2017 \$0.01 2015 \$0.01 2015 \$0.01 2014 \$0.01 2014 \$0.01 2012 \$0.01 2011 \$0.01 2011 \$0.01 2007 \$0.01 2006 \$0.01 2006 \$0.01 2006 \$0.01 2006 \$0.01 2006 \$0.01 2006 \$0.01 2006 \$0.01 2006 \$0.01 2006 \$0.01 2006 \$0.01 2006 \$0.01 2007 \$0.02 2008 \$0.01 2010 \$0.03 2011 \$0.03 2011 \$0.03 2010 \$0.03 2011 \$0.03 2010 \$0.02 2008 \$0.01 2007 \$0.02 2008 \$0.01 2007 \$0.02 2008 \$0.01 2007 \$0.02 2008 \$0.01 2007 \$0.02 2008 \$0.01 2007 \$0.02 2008 \$0.01 2007 \$0.02 2008 \$0.01 2007 \$0.02 2006 \$0.02 2006 \$0.02 2006 \$0.02 2006 \$0.02 2006 \$0.02 2006 \$0.02 2006 \$0.02			60 6020 27102	Interest Devenue		
2019 \$0.01 2017 \$0.01 2015 \$0.01 2014 \$0.01 2013 \$0.01 2012 \$0.01 2010 \$0.01 2010 \$0.01 2007 \$0.01 2006 \$0.01 2006 \$0.01 2006 \$0.01 2006 \$0.01 2006 \$0.01 2006 \$0.01 2006 \$0.01 2006 \$0.01 2006 \$0.01 2006 \$0.01 2006 \$0.01 2006 \$0.01 2007 \$0.01 2006 \$0.00 2008 \$0.01 2008 \$0.01 2008 \$0.01 2008 \$0.02 2008 \$0.01 2007 \$0.02 2007			00-0030-27 102	merest Revenue		
2017 \$0.01						
2015 \$0.01 2014 \$0.01 2013 \$0.01 2012 \$0.01 2012 \$0.01 2011 \$0.01 2010 \$0.01 2007 \$0.01 2006 \$0.01 2005 \$0.01 2005 \$0.01 2005 \$0.01 2005 \$0.01 2005 \$0.01 2005 \$0.01 2005 \$0.01 2005 \$0.01 2005 \$0.01 2005 \$0.01 2005 \$0.01 2005 \$0.01 2005 \$0.01 2005 \$0.02 2019 \$0.04 2018 \$0.01 2017 \$0.03 2015 \$0.04 2014 \$0.03 2015 \$0.04 2014 \$0.03 2015 \$0.04 2014 \$0.03 2015 \$0.04 2014 \$0.03 2015 \$0.04 2014 \$0.03 2015 \$0.04 2014 \$0.03 2015 \$0.02 2006 \$0.02 2006 \$0.02 2007 \$0.02 2007 \$0.02 2007 \$0.02 2007 \$0.02 2007 \$0.02 2007 \$0.02 2007 \$0.02 2007 \$0.02 2007 \$0.02 2007 \$0.02 2007 \$0.02 2007 \$0.02 2007 \$0.02 2007 \$0.02 2006 \$0.02 2007 \$0.02 2006 \$0.02 2007 \$0.02 2007 \$0.02 2006 \$0.02 2007						
2014 \$0.01 2013 \$0.01 2012 \$0.01 2011 \$0.01 2011 \$0.01 2010 \$0.01 2007 \$0.01 2006 \$0.01 2006 \$0.01 2005 \$0.01 2005 \$0.01 2006 \$0.01 2005 \$0.01 2005 \$0.01 2005 \$0.02 2019 \$0.04 2018 \$0.01 2017 \$0.03 2015 \$0.04 2014 \$0.03 2015 \$0.04 2014 \$0.03 2015 \$0.04 2014 \$0.03 2015 \$0.04 2014 \$0.03 2015 \$0.04 2014 \$0.03 2015 \$0.04 2014 \$0.03 2015 \$0.04 2014 \$0.03 2015 \$0.04 2014 \$0.03 2015 \$0.04 2014 \$0.03 2015 \$0.04 2006 \$0.02 2008 \$0.01 2007 \$0.02 2008 \$0.01 2007 \$0.02 2007 \$0.02 2007 \$0.02 2007 \$0.02 2007 \$0.02 2007 \$0.02 2007 \$0.02 2007 \$0.02 2007 \$0.02 2007 \$0.02 2007 \$0.02 2007 \$0.02 2007 \$0.02 2007 \$0.02 2007 \$0.02 2006 \$0.02						
2013 \$0.01 2012 \$0.01 2011 \$0.01 2011 \$0.01 2010 \$0.01 2007 \$0.01 2006 \$0.01 2005 \$0.01 2005 \$0.01 2005 \$0.01 2005 \$0.052 \$0.052 \$0.052 \$0.052 \$0.052 \$0.052 \$0.052 \$0.053						
2012 \$0.01 2011 \$0.01 2010 \$0.01 2007 \$0.01 2006 \$0.01 2006 \$0.01 2006 \$0.01 2005 \$0.01 2005 \$0.01 2005 \$0.01 2005 \$0.01 2005 \$0.01 2005 \$0.02 \$0.09 2019 \$0.04 2018 \$0.01 2017 \$0.03 2015 \$0.04 2014 \$0.03 2015 \$0.04 2014 \$0.03 2015 \$0.04 2014 \$0.03 2015 \$0.04 2014 \$0.03 2015 \$0.04 2014 \$0.03 2015 \$0.04 2014 \$0.03 2015 \$0.04 2014 \$0.03 2015 \$0.04 2014 \$0.03 2015 \$0.04 2014 \$0.03 2015 \$0.04 2016 \$0.02 2008 \$0.01 2006 \$0.02 2008 \$0.01 2007 \$0.02 2008 \$0.01 2007 \$0.02 2008 \$0.01 2007 \$0.02 2008 \$0.01 2007 \$0.02 2008 \$0.01 2007 \$0.02 2008 \$0.01 2007 \$0.02 2008 \$0.0						
2011 \$0.01 2010 \$0.01 2007 \$0.01 2006 \$0.01 2006 \$0.01 2005 \$0.01 2005 \$0.01 2005 \$0.01 2005 \$0.01 2005 \$0.052 \$0.52 \$0.52 \$0.52 \$0.52 \$0.52 \$0.52 \$0.09 2019 \$0.04 2018 \$0.01 2017 \$0.03 2015 \$0.04 2014 \$0.03 2014 \$0.03 2014 \$0.03 2014 \$0.03 2014 \$0.03 2015 \$0.04 2014 \$0.03 2015 \$0.04 2016 \$0.02 2006 \$0.01 2007 \$0.02 2008 \$0.01 2007 \$0.02 2007 \$0.02 2007 \$0.02 2007 \$0.02 2007 \$0.02 2007 \$0.02 2007 \$0.02 2006 \$0.02						
2010 \$0.01 2007 \$0.01 2006 \$0.01 2006 \$0.01 2005 \$0.01 2005 \$0.01 2005 \$0.01 \$0.52 \$0.53 \$0.04 \$0.04 \$0.04 \$0.04 \$0.04 \$0.04 \$0.04 \$0.05 \$0.04 \$0.05 \$0.						
2007 \$0.01						
2006 \$0.01 2005 \$0.01 2005 \$0.01 2005 \$0.01 \$0.52 \$0.09 \$0.04 \$0.09 \$0.04 \$0.03 \$0.01 \$0.03 \$0.03 \$0.03 \$0.03 \$0.03 \$0.03 \$0.03 \$0.03 \$0.03 \$0.02						
Fund Total: District Total: Totals by Year: 2021 \$0.11 2020 \$0.09 2019 \$0.04 2018 \$0.01 2017 \$0.03 2015 \$0.04 2014 \$0.03 2013 \$0.03 2012 \$0.02 2011 \$0.03 2010 \$0.02 2010 \$0.02 2008 \$0.01 2007 \$0.02 2007 \$0.02 2008 \$0.01						
District Total: \$0.52 Totals by Year: 2021 \$0.11 2020 \$0.09 2019 \$0.04 2018 \$0.01 2017 \$0.03 2015 \$0.04 2014 \$0.03 2013 \$0.03 2012 \$0.02 2011 \$0.03 2010 \$0.02 2008 \$0.01 2007 \$0.02 2006 \$0.02					2005	\$0.01
Totals by Year: 2021 \$0.11 2020 \$0.09 2019 \$0.04 2018 \$0.01 2017 \$0.03 2015 \$0.04 2014 \$0.03 2013 \$0.03 2012 \$0.02 2011 \$0.03 2010 \$0.02 2008 \$0.01 2007 \$0.02 2006 \$0.02					Fund Total:	\$0.52
2020 \$0.09 2019 \$0.04 2018 \$0.01 2017 \$0.03 2015 \$0.04 2014 \$0.03 2013 \$0.03 2012 \$0.02 2011 \$0.03 2010 \$0.02 2008 \$0.01 2007 \$0.02 2006 \$0.02					District Total:	\$0.52
2020 \$0.09 2019 \$0.04 2018 \$0.01 2017 \$0.03 2015 \$0.04 2014 \$0.03 2013 \$0.03 2012 \$0.02 2011 \$0.03 2010 \$0.02 2008 \$0.01 2007 \$0.02 2006 \$0.02					Totals by Year: 2021	\$0.11
2018 \$0.01 2017 \$0.03 2015 \$0.04 2014 \$0.03 2013 \$0.03 2012 \$0.02 2011 \$0.03 2010 \$0.02 2008 \$0.01 2007 \$0.02 2006 \$0.02						\$0.09
2017 \$0.03 2015 \$0.04 2014 \$0.03 2013 \$0.03 2012 \$0.02 2011 \$0.03 2010 \$0.02 2008 \$0.01 2007 \$0.02 2006 \$0.02					2019	\$0.04
2015 \$0.04 2014 \$0.03 2013 \$0.03 2012 \$0.02 2011 \$0.03 2010 \$0.02 2008 \$0.01 2007 \$0.02 2006 \$0.02					2018	\$0.01
2014 \$0.03 2013 \$0.03 2012 \$0.02 2011 \$0.03 2010 \$0.02 2008 \$0.01 2007 \$0.02 2006 \$0.02						\$0.03
2014 \$0.03 2013 \$0.03 2012 \$0.02 2011 \$0.03 2010 \$0.02 2008 \$0.01 2007 \$0.02 2006 \$0.02					2015	\$0.04
2013 \$0.03 2012 \$0.02 2011 \$0.03 2010 \$0.02 2008 \$0.01 2007 \$0.02 2006 \$0.02					2014	\$0.03
2012 \$0.02 2011 \$0.03 2010 \$0.02 2008 \$0.01 2007 \$0.02 2006 \$0.02						
2011 \$0.03 2010 \$0.02 2008 \$0.01 2007 \$0.02 2006 \$0.02						
2010 \$0.02 2008 \$0.01 2007 \$0.02 2006 \$0.02						
2008 \$0.01 2007 \$0.02 2006 \$0.02						
2007 \$0.02 2006 \$0.02						
2006 \$0.02						



LANE COUNTY

District Fu	nd Account	Description	Year	Period Revenue
	OMMUNITY RELATIONS PROGR			
57-	0000 M S PARK COMMUNITY			
	57-0000-27101	Revenue	2023	\$1,968.70
			2022	\$7.11
			2021	\$2.91
			2020	\$2.10
			2019	\$1.01
			2018	\$0.26
			2017	\$0.70
			2016	\$0.13
			2015	\$0.91
			2014	\$0.58
			2013	\$0.77
			2012 2011	\$0.39 \$0.56
			2010 2009	\$0.44 \$0.16
			2009	\$0.26
			2007	\$0.18
			2007	\$0.32
			2005	\$0.44 \$0.44
			2004	\$0.23
			2002	\$0.00
			2002	\$0.08
			1997	\$0.06
			1996	\$0.02
	57-0000-27102	Interest Revenue	2022	\$0.34
	07 0000 27 102	merest revende	2021	\$0.33
			2020	\$0.38
			2019	\$0.25
			2018	\$0.08
			2017	\$0.26
			2016	\$0.05
			2015	\$0.43
			2014	\$0.3
			2013	\$0.48
			2012	\$0.27
			2011	\$0.42
			2010	\$0.36
			2009	\$0.15
			2008	\$0.26
			2007	\$0.19
			2006	\$0.35
			2005	\$0.49
			2004	\$0.28
			2002	(\$0.01
			2001	\$0.12
			1997	\$0.10
			1996	\$0.04
			1976	\$0.05



Distric	t Total:	\$1,994.30
Totals by Year:	2023	\$1,968.70
	2022	\$7.45
	2021	\$3.24
	2020	\$2.48
	2019	\$1.26
	2018	\$0.34
	2017	\$0.96
	2016	\$0.18
	2015	\$1.34
	2014	\$0.89
	2013	\$1.25
	2012	\$0.66
	2011	\$0.98
	2010	\$0.80
	2009	\$0.31
	2008	\$0.52
	2007	\$0.37
	2006	\$0.67
	2005	\$0.93
	2004	\$0.51
	2002	(\$0.01)
	2001	\$0.20
	1997	\$0.16
	1996	\$0.06
	1976	\$0.05



LANE COUNTY

Fund Revenue Distribution For Period

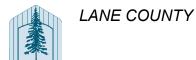
From 11-20-2023 To 11-24-2023

District	Fund	Account	Description	Year	Period Revenue			
UPPER '	UPPER WILLAMETTE SOIL & WATER							
	68-6885	UPPER WILLAMETTE SC	OIL & WATER					
		68-6885-27101	Revenue	2023	\$103,310.82			
				2022	\$360.12			
				2021	\$141.47			
		68-6885-27102	Interest Revenue	2022	\$17.18			
				2021	\$16.27			
				Fund Total:	\$103,845.86			
				District Total:	\$103,845.86			
				Totals by Year: 2023	\$103,310.82			
				2022	\$377.30			
				2021	\$157.74			



LANE COUNTY

District	Fund	Account	Description	Year	Period Revenue
COBUR	G URBAN	RENEWAL DISTRICT			
	50-5006	COBURG URBAN RENEWAL	AGENCY		
		50-5006-27101	Revenue	2023	\$18,571.07
				2022	\$63.83
				2021	\$22.97
				2020	\$18.06
				2019	\$8.76
				2018	\$2.22
				2017	\$5.75
				2016	\$1.04
				2015	\$4.40
				2014	\$3.39
				2013	\$3.10
				2012	\$2.39
				2011	\$3.45
				2010	\$2.72
				2009	\$1.10
				2008	\$1.68
				2007	\$1.12
				2006	\$1.74
				2005	\$2.54
				2004	\$1.21
		50-5006-27102	Interest Revenue	2022	\$3.05
				2021	\$2.65
				2020	\$3.22
				2019	\$2.10
				2018	\$0.67
				2017	\$2.13
				2016	\$0.38
				2015	\$2.09
				2014	\$1.84
				2013	\$1.95
				2012	\$1.66
				2011	\$2.61
				2010	\$2.21
				2009	\$0.96
				2008	\$1.60
				2007	\$1.14
				2006	\$1.87
				2005	\$2.87
				2004	\$1.44
				Fund Total:	\$18,758.98



Fund Revenue Distribution For Period

From 11-20-2023 To 11-24-2023

istrict	Fund	Account	Description		Year	Period Revenue
				District	Total:	\$18,758.98
				Totals by Year:	2023	\$18,571.07
					2022	\$66.88
					2021	\$25.62
					2020	\$21.28
					2019	\$10.86
					2018	\$2.89
					2017	\$7.88
					2016	\$1.42
					2015	\$6.49
					2014	\$5.23
					2013	\$5.05
					2012	\$4.05
					2011	\$6.06
					2010	\$4.93
					2009	\$2.06
					2008	\$3.28
					2007	\$2.26

2006

2005

2004

\$3.61

\$5.41

\$2.65



LANE COUNTY

Fund Revenue Distribution For Period

From 11-20-2023 To 11-24-2023

District	Fund	Account	Description	Year	Period Revenue			
COTTAGE GROVE URBAN RENEWAL								
	50-5011	COTTAGE GROVE URBAN RENE	WAL					
		50-5011-27101	Revenue	2002	(\$0.07)			
				2001	\$0.72			
				1976	\$0.16			
		50-5011-27102	Interest Revenue	2002	(\$0.09)			
				2001	\$1.01			
				Fund Total:	\$1.73			
				District Total:	\$1.73			
				Totals by Year: 2002	(\$0.16)			
				2001	\$1.73			
				1976	\$0.16			



LANE COUNTY

District	Fund	Account	Description	Year	Period Revenue
CRESW	ELL URB	AN RENEWAL DISTRICT			
	50-5160	CRESWELL URBAN RENEWAL			
		50-5160-27101	Revenue	2023	\$5,146.04
				2022	\$11.99
				2021	\$1.94
				2020	\$0.82
		50-5160-27102	Interest Revenue	2022	\$0.58
				2021	\$0.23
				2020	\$0.14
				Fund Total:	\$5,161.74
				District Total:	\$5,161.74
				Totals by Year: 2023	\$5,146.04
				2022	\$12.57
				2021	\$2.17
				2020	\$0.96



LANE COUNTY

District F	und Account	Description	Year	Period Revenue
EUGENE U	JRBAN RENEWAL DOWNTOWN			
5	0-5031 EUGENE URBAN RENE	WAL DOWNTOWN		
	50-5031-27101	Revenue	2023	\$111,560.06
			2022	\$409.03
			2021	\$157.84
			2020	\$115.68
			2019	\$54.47
			2018	\$14.27
			2017	\$34.13
			2016	\$6.45
			2015	\$36.47
			2014	\$21.81
			2013	\$27.74
			2012	\$13.60
			2011	\$20.17
			2010	\$15.25
			2009	\$5.45
			2008	\$8.41
			2007	\$6.02
			2006	\$9.91
			2005	\$12.98
			2004	\$8.73
			2002	(\$0.33)
			2001	\$2.59
			1997	\$3.26
			1996	\$1.65
			1976	\$0.75
	50-5031-27102	Interest Revenue	2022	\$19.52
			2021	\$18.16
			2020	\$20.58
			2019	\$13.10
			2018	\$4.31
			2017	\$12.62
			2016	\$2.39
			2015	\$17.34
			2014	\$11.80
			2013	\$17.39
			2012	\$9.44
			2011	\$15.24 \$12.44
			2010 2009	\$12.44 \$4.79
			2008 2007	\$8.23 \$6.13
			2007	\$0.13 \$10.67
			2006	\$10.67 \$14.70
			2004	\$14.70 \$10.44
			2004	(\$0.44)
			2002	\$3.62
			1997	\$5.82 \$5.39
			1996	\$2.85
			1976	\$2.43
			1970	Ψ2.43
			Fund Total:	\$112,789.53



District Total:		\$112,789.53
Totals by Year:	2023	\$111,560.06
	2022	\$428.55
	2021	\$176.00
	2020	\$136.26
	2019	\$67.57
	2018	\$18.58
	2017	\$46.75
	2016	\$8.84
	2015	\$53.81
	2014	\$33.61
	2013	\$45.13
	2012	\$23.04
	2011	\$35.41
	2010	\$27.69
	2009	\$10.24
	2008	\$16.64
	2007	\$12.15
	2006	\$20.58
	2005	\$27.68
	2004	\$19.17
	2002	(\$0.77)
	2001	\$6.21
	1997	\$8.65
	1996	\$4.50
	1976	\$3.18



LANE COUNTY

District Fund	I Account	Description	Year	Period Revenue
	AN RENEWAL RIVERFRONT			
50-50	33 EUGENE URBAN RENEW	AL RIVERFRONT		
	50-5033-27101	Revenue	2023	\$175,468.94
			2022	\$501.90
			2021	\$187.73
			2020	\$137.49
			2019	\$59.10
			2018	\$13.23
			2017	\$34.92
			2016	\$6.02
			2015	\$27.45
			2014	\$14.37
			2013	\$18.29
			2012	\$7.03
			2011	\$9.31
			2010	\$6.72
			2009	\$2.34
			2008	\$3.09
			2007	\$1.99
			2006	\$3.27
			2005	\$3.97
			2004	\$2.18
			2002	(\$0.07
			2001	\$0.77
			1997	\$0.88
			1996	\$0.50
	50-5033-27102	Interest Revenue	2022	\$23.94
			2021	\$21.60
			2020	\$24.47
			2019	\$14.21
			2018	\$4.00
			2017	\$12.91
			2016	\$2.23
			2015	\$13.05
			2014	\$7.77
			2013	\$11.47
			2012	\$4.88
			2011	\$7.03
			2010	\$5.49
			2009	\$2.06
			2008	\$2.92
			2007	\$2.02
			2006	\$3.52
			2005	\$4.49
			2004	\$2.61
			2002	(\$0.09
			2001	\$1.07
			1997	\$1.46
			1996	\$0.85
			1976	\$0.66
			Fund Total:	\$176,686.04



District Total:		\$176,686.04
Totals by Year:	2023	\$175,468.94
	2022	\$525.84
	2021	\$209.33
	2020	\$161.96
	2019	\$73.31
	2018	\$17.23
	2017	\$47.83
	2016	\$8.25
	2015	\$40.50
	2014	\$22.14
	2013	\$29.76
	2012	\$11.91
	2011	\$16.34
	2010	\$12.21
	2009	\$4.40
	2008	\$6.01
	2007	\$4.01
	2006	\$6.79
	2005	\$8.46
	2004	\$4.79
	2002	(\$0.16)
	2001	\$1.84
	1997	\$2.34
	1996	\$1.35
	1976	\$0.66



District	Fund	Account	Description	Year	Period Revenue
EUGENE	URBAN	RENEWAL SL DOWNTOW	'N		
	50-5032	EUGENE URBAN RENE	WAL SPECIAL LEVY - DOWNTOWN		
		50-5032-27101	Revenue	1997	\$2.81
		50-5032-27102	Interest Revenue	1997	\$4.64
				1976	\$2.09
				Fund Total:	\$9.54
				District Total:	\$9.54
				Totals by Year: 1997	\$7.45
				1976	\$2.09



District	Fund	Account	Description	Year	Period Revenue
EUGENE	URBAN	I RENEWAL SL RIVERFRO	NT		
	50-503	4 EUGENE URBAN RENE	EWAL SPECIAL LEVY - RIVERFRONT		
		50-5034-27101	Revenue	1997	\$0.75
		50-5034-27102	Interest Revenue	1997	\$1.24
				1976	\$0.56
				Fund Total:	\$2.55
				District Total:	\$2.55
				Totals by Year: 1997	\$1.99
				1976	\$0.56



District	Fund	Account	Description	Year	Period Revenue
SPRING	FIELD E	CONOMIC DEVELOPMENT AGENCY			
	50-5056	S SPRINGFIELD DOWNTOWN URBAI	N RENEWAL		
		50-5056-27101	Revenue	2023	\$79,489.83
				2022	\$237.15
				2021	\$52.54
				2020	\$37.74
				2019	\$17.24
				2018	\$4.31
				2017	\$8.16
				2016	\$1.15
				2015	\$6.11
				2014	\$4.59
				2013	\$3.98
				2012	\$1.12
				2011	\$1.85
				2010	\$1.49
				2009	\$0.70
				2008	\$0.67
		50-5056-27102	Interest Revenue	2022	\$11.31
				2021	\$6.04
				2020	\$6.72
				2019	\$4.15
				2018	\$1.30
				2017	\$3.02
				2016	\$0.43
				2015	\$2.90
				2014	\$2.49
				2013	\$2.50
				2012	\$0.78
				2011	\$1.40
				2010	\$1.21
				2009	\$0.61
				2008	\$0.43
				Fund Total:	\$79,913.92
	50-5057		_		
		50-5057-27101	Revenue	2023	\$63,017.10
				2022	\$214.40
				2021	\$72.51
				2020	\$47.83
				2019	\$22.03
				2018	\$5.77
				2017	\$13.95
				2016	\$2.68
				2015	\$15.12
				2014	\$9.17
				2013	\$10.67
				2012	\$5.28
				2011	\$3.03
				2010	\$2.25
				2009	\$0.90
				2008	\$1.60
				2007	\$1.10
				2006	\$1.11



District	Fund	Account	Description		Year	Period Revenue
		50-5057-27101	Revenue		2005	\$0.68
		50-5057-27102	Interest Revenue		2022	\$10.23
					2021	\$8.34
					2020	\$8.51
					2019	\$5.30
					2018	\$1.75
					2017	\$5.16
					2016	\$0.99
					2015	\$7.19
					2014	\$4.96
					2013	\$6.69
					2012	\$3.66
					2011	\$2.29
					2010	\$1.84
					2009	\$0.79
					2008	\$1.54
					2007	\$1.12
					2006	\$1.20
					2005	\$0.76
				Fund	d Total:	\$63,519.50
				Distric	t Total:	\$143,433.42
				Totals by Year:	2023	\$142,506.93
					2022	\$473.09
					2021	\$139.43
					2020	\$100.80
					2019	\$48.72
					2018	\$13.13
					2017	\$30.29
					2016	\$5.25
					2015	\$31.32
					2014	\$21.21
					2013	\$23.84
					2012	\$10.84
					2011	\$8.57
					2010	\$6.79
					2009	\$3.00
					2008	\$4.24
					2007	\$2.22
					2006	\$2.31
					2005	\$1.44



LANE COUNTY

District	Fund	Account	Description	Year	Period Revenue
URBAN	RENEW	AL AGENCY OF CITY OF FLORENCE			
	50-504	3 FLORENCE URBAN RENEWAL			
		50-5043-27101	Revenue	2023	\$31,823.50
				2022	\$111.48
				2021	\$37.13
				2020	\$25.32
				2019	\$11.92
				2018	\$2.90
				2017	\$6.86
				2016	\$1.08
				2015	\$5.84
				2014	\$3.53
				2013	\$4.29
				2012	\$1.86
				2011	\$3.04
				2010	\$2.18
				2009	\$0.77
				2008	\$0.83
				2007	\$0.29
		50-5043-27102	Interest Revenue	2022	\$5.33
				2021	\$4.27
				2020	\$4.51
				2019	\$2.86
				2018	\$0.88
				2017	\$2.54
				2016	\$0.40
				2015	\$2.78
				2014	\$1.91
				2013	\$2.69
				2012	\$1.29
				2011	\$2.29
				2010	\$1.78
				2009	\$0.67
				2008	\$0.67
				2007	\$0.30
				Fund Total:	\$32,077.99



Fund Revenue Distribution For Period From 11-20-2023 To 11-24-2023

District Fund Period Revenue Account Description Year \$32,077.99 **District Total:** 2023 \$31,823.50 Totals by Year: 2022 \$116.81 2021 \$41.40 2020 \$29.83 2019 \$14.78 2018 \$3.78 2017 \$9.40 2016 \$1.48

2015

2014

2013

2012

2011

2010

2009

2008

2007

\$8.62

\$5.44

\$6.98

\$3.15

\$5.33

\$3.96

\$1.44

\$1.50

\$0.59



District	Fund	Account	Description	Year	Period Revenue
VENETA	URBAN	RENEWAL AGENCY			
	50-5061	I VENETA URBAN RENEWAL AGENO	CY		
		50-5061-27101	Revenue	2023	\$38,994.36
				2022	\$138.40
				2021	\$53.85
				2020	\$35.73
				2019	\$16.88
				2018	\$4.06
				2017	\$10.52
				2016	\$1.97
				2015	\$12.12
				2014	\$8.00
				2013	\$9.72
				2012	\$4.84
				2011	\$6.89
				2010	\$5.26
				2009	\$1.99
				2008	\$2.79
				2007	\$1.71
				2006	\$2.78
				2005	\$3.57
				2004	\$1.81
				2002	(\$0.06)
				2001	\$0.50
				1997	\$0.50
				1996	\$0.03
		50-5061-27102	Interest Revenue	2022	\$6.60
				2021	\$6.19
				2020	\$6.35
				2019	\$4.05
				2018	\$1.23
				2017	\$3.89
				2016	\$0.73
				2015	\$5.76
				2014	\$4.33
				2013	\$6.10
				2012	\$3.36
				2011	\$5.21
				2010	\$4.28
				2009	\$1.75
				2008	\$2.60
				2007	\$1.74
				2006	\$3.00
				2005	\$4.04
				2004	\$2.16
				2002	(\$0.07)
				2001	\$0.70
				1997	\$0.83
				1996	\$0.06
				1976	\$0.37
				Fund Total:	\$39,393.48



District Total:		\$39,393.48
Totals by Year:	2023	\$38,994.36
	2022	\$145.00
	2021	\$60.04
	2020	\$42.08
	2019	\$20.93
	2018	\$5.29
	2017	\$14.41
	2016	\$2.70
	2015	\$17.88
	2014	\$12.33
	2013	\$15.82
	2012	\$8.20
	2011	\$12.10
	2010	\$9.54
	2009	\$3.74
	2008	\$5.39
	2007	\$3.45
	2006	\$5.78
	2005	\$7.61
	2004	\$3.97
	2002	(\$0.13)
	2001	\$1.20
	1997	\$1.33
	1996	\$0.09
	1976	\$0.37



District	Fund Account		Description		Year	Period Revenue
CRESWI	ELL WATER CONTR					
		VELL WATER CONTROL DIST				
	67-6707-2	27101	Revenue		2023	\$73.73
					2022	\$0.78
					2021	\$0.33
					2020	\$0.15
					2019	\$0.08
					2017	\$0.01
					2015	\$0.02
					2014	\$0.01
					2013	\$0.01
					2011	\$0.01
					2010	\$0.01
					2008	\$0.01
					2007	\$0.01
					2006	\$0.01
					2005	\$0.01
					2004	\$0.01
	67-6707-2	27102	Interest Revenue		2022	\$0.03
					2021	\$0.03
					2020	\$0.02
					2019	\$0.02
					2017	\$0.01
					2015	\$0.01
					2013	\$0.01
					2011	\$0.01
					2010	\$0.01
					2008	\$0.01
					2007	\$0.01
					2006	\$0.01
					2005	\$0.01
					2004	\$0.01
				Fund	Total:	\$75.39
				District	Total:	\$75.39
				Totals by Year:	2023	\$73.73
					2022	\$0.81
					2021	\$0.36
					2020	\$0.17
					2019	\$0.10
					2017	\$0.02
					2015	\$0.03
					2013	\$0.03 \$0.01
					2013	\$0.02
					2011	\$0.02
					2010	\$0.02
					2008	\$0.02
					2007	\$0.02
					2006	\$0.02



LANE COUNTY

District	Fund	Account	Description	Year	Period Revenue
JUNCTIO	ON CITY	WATER CONTROL-SPECIAL			
	68-6836	JUNCTION CITY WATER CONTROL -	SPECIAL DISTRICT		
		68-6836-27101	Revenue	2023	\$1,761.10
				2022	\$6.01
				2021	\$2.18
				2020	\$1.61
				2019	\$0.80
				2018	\$0.21
				2017	\$0.56
				2016	\$0.10
				2015	\$0.63
				2014	\$0.32
				2013	\$0.31
				2012	\$0.12
				2011	\$0.17
				2010	\$0.17
				2009	\$0.07
				2008	\$0.12
				2007	\$0.08
				2006	\$0.14
				2005	\$0.19
				2004	\$0.15
				2002	(\$0.01)
				2001	\$0.05
		68-6836-27102	Interest Revenue	2022	\$0.28
				2021	\$0.25
				2020	\$0.29
				2019	\$0.19
				2018	\$0.07
				2017	\$0.21
				2016	\$0.04
				2015	\$0.30
				2014	\$0.18
				2013	\$0.20
				2012	\$0.09
				2011	\$0.13
				2010	\$0.14
				2009	\$0.06
				2008	\$0.11
				2007	\$0.08
				2006	\$0.15
				2005	\$0.21
				2004	\$0.18
				2002	(\$0.01)
				2001	\$0.07
				Fund Total:	\$1,778.30

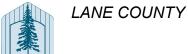


Year District Fund Description Period Revenue Account

District Total:	\$1,778.30
Totals by Year: 2023	\$1,761.10
2022	\$6.29
2021	\$2.43
2020	\$1.90
2019	\$0.99
2018	\$0.28
2017	\$0.77
2016	\$0.14
2015	\$0.93
2014	\$0.50
2013	\$0.51
2012	\$0.21
2011	\$0.30
2010	\$0.31
2009	\$0.13
2008	\$0.23
2007	\$0.16
2006	\$0.29
2005	\$0.40
2004	\$0.33
2002	(\$0.02)
2001	\$0.12



District	Fund	Account	Description	Year	Period Revenue
RIVER F		TER CONTROL SUBDISTRICT 1			
	68-6845	RIVER ROAD WATER CONTROL SUI	BDISTRICT 1		
		68-6845-27101	Revenue	2022	\$2.21
				2021	\$0.88
				2020	\$0.64
				2019	\$0.30
				2018	\$0.07
				2017	\$0.20
				2016	\$0.04
				2015	\$0.22
				2014	\$0.13
				2013	\$0.16
				2012	\$0.08
				2011	\$0.11
				2010	\$0.08
				2009	\$0.03
				2008	\$0.04
				2007	\$0.03
				2006	\$0.05
				2005	\$0.06
				2004	\$0.03
				2001	\$0.01
				1997	\$0.01
		68-6845-27102	Interest Revenue	2022	\$0.10
				2021	\$0.10
				2020	\$0.11
				2019	\$0.08
				2018	\$0.03
				2017	\$0.08
				2016	\$0.01
				2015	\$0.10
				2014	\$0.07
				2013	\$0.10
				2012	\$0.05
				2011	\$0.08
				2010	\$0.07
				2009	\$0.03
				2008	\$0.04
				2007	\$0.03
				2006	\$0.05
				2005	\$0.07
				2004	\$0.04
				2001	\$0.01
				1997	\$0.02
				1996	\$0.01
				1976	\$0.01
				Fund Total:	\$6.67



District Fund Year Period Revenue Description **Account**

Distric	t Total:	\$6.67
Totals by Year:	2022	\$2.31
	2021	\$0.98
	2020	\$0.75
	2019	\$0.38
	2018	\$0.10
	2017	\$0.28
	2016	\$0.05
	2015	\$0.32
	2014	\$0.20
	2013	\$0.26
	2012	\$0.13
	2011	\$0.19
	2010	\$0.15
	2009	\$0.06
	2008	\$0.08
	2007	\$0.06
	2006	\$0.10
	2005	\$0.13
	2004	\$0.07
	2001	\$0.02
	1997	\$0.03
	1996	\$0.01
	1976	\$0.01



LANE COUNTY

District	Fund	Account	Description	Year	Period Revenue
BLUE R	IVER WA	TER DISTRICT			
	67-6705	BLUE RIVER WATER DISTRICT			
		67-6705-27101	Revenue	2023	\$889.88
				2022	\$2.99
				2021	\$1.03
				2020	\$1.04
				2019	\$0.50
				2018	\$0.13
				2017	\$0.32
				2016	\$0.06
				2015	\$0.34
				2014	\$0.21
				2013	\$0.26
				2012	\$0.13
				2011	\$0.17
				2010	\$0.14
				2009	\$0.05
				2008	\$0.07
				2007	\$0.05
				2006	\$0.08
				2005	\$0.10
				2004	\$0.05
				2001	\$0.01
				1997	\$0.02
				1996	\$0.01
				1976	\$0.01
		67-6705-27102	Interest Revenue	2022	\$0.14
				2021	\$0.12
				2020	\$0.17
				2019	\$0.12
				2018	\$0.04
				2017	\$0.12
				2016	\$0.02
				2015	\$0.16
				2014	\$0.11
				2013	\$0.16
				2012	\$0.09
				2011	\$0.13
				2010	\$0.11
				2009	\$0.04
				2008	\$0.07
				2007	\$0.05
				2006	\$0.08
				2005	\$0.11
				2004	\$0.06
				2001	\$0.02
				1997	\$0.03
				1996	\$0.01
				1976	\$0.01
				Fund Total:	\$899.62



Distric	t Total:	\$899.62
Totals by Year:	2023	\$889.88
	2022	\$3.13
	2021	\$1.15
	2020	\$1.21
	2019	\$0.62
	2018	\$0.17
	2017	\$0.44
	2016	\$0.08
	2015	\$0.50
	2014	\$0.32
	2013	\$0.42
	2012	\$0.22
	2011	\$0.30
	2010	\$0.25
	2009	\$0.09
	2008	\$0.14
	2007	\$0.10
	2006	\$0.16
	2005	\$0.21
	2004	\$0.11
	2001	\$0.03
	1997	\$0.05
	1996	\$0.02
	1976	\$0.02



LANE COUNTY

District	Fund	Account	Description	Year	Period Revenue
GLENW	OOD WA	TER DISTRICT			
	67-6710	GLENWOOD WATER DISTRICT			
		67-6710-27101	Revenue	2023	\$7,372.34
				2022	\$26.81
				2021	\$10.92
				2020	\$8.13
				2019	\$4.00
				2018	\$1.02
				2017	\$2.84
				2016	\$0.54
				2015	\$3.24
				2014	\$2.05
				2013	\$2.71
				2012	\$1.36
				2011	\$1.93
				2010	\$1.50
				2009	\$0.58
				2008	\$0.89
				2007	\$0.61
				2006	\$1.10
				2005	\$1.40
				2004	\$0.75
				2002	(\$0.01)
				2001	\$0.29
				1997	\$0.47
				1996	\$0.13
				1976	\$0.07
		67-6710-27102	Interest Revenue	2022	\$1.29
				2021	\$1.26
				2020	\$1.45
				2019	\$0.96
				2018	\$0.31
				2017	\$1.05
				2016	\$0.20
				2015	\$1.54
				2014	\$1.11
				2013	\$1.70
				2012	\$0.95
				2011	\$1.46
				2010	\$1.23
				2009	\$0.50
				2008	\$0.86
				2007	\$0.62
				2006	\$1.18
				2005	\$1.58
				2004	\$0.90
				2002	(\$0.02)
				2001	\$0.41
				1997	\$0.77
				1996	\$0.22
				1976	\$0.35
				Fund Total:	\$7,467.55



 District
 Fund
 Account
 Description
 Year
 Period Revenue

 District Total:
 \$7,467.55

Distric	t Total:	\$7,467.55
Totals by Year:	2023	\$7,372.34
	2022	\$28.10
	2021	\$12.18
	2020	\$9.58
	2019	\$4.96
	2018	\$1.33
	2017	\$3.89
	2016	\$0.74
	2015	\$4.78
	2014	\$3.16
	2013	\$4.41
	2012	\$2.31
	2011	\$3.39
	2010	\$2.73
	2009	\$1.08
	2008	\$1.75
	2007	\$1.23
	2006	\$2.28
	2005	\$2.98
	2004	\$1.65
	2002	(\$0.03)
	2001	\$0.70
	1997	\$1.24
	1996	\$0.35
	1976	\$0.42



LANE COUNTY

District	Fund	Account	Description	Year	Period Revenue
HECETA	A WATER	RPUD			
	67-671	5 HECETA WATER PUD			
		67-6715-27101	Revenue	2015	\$1.57
				2014	\$0.96
				2013	\$1.28
				2012	\$0.69
				2011	\$0.98
				2010	\$0.75
				2009	\$0.28
				2008	\$0.41
				2007	\$0.28
				2006	\$0.44
				2005	\$0.60
				2004	\$0.33
				2002	(\$0.01)
				2001	\$0.14
				1997	\$0.19
				1996	\$0.02
				1976	\$0.12
		67-6715-27102	Interest Revenue	2015	\$0.75
				2014	\$0.52
				2013	\$0.80
				2012	\$0.48
				2011	\$0.74
				2010	\$0.61
				2009	\$0.25
				2008	\$0.39
				2007	\$0.29
				2006	\$0.48
				2005	\$0.68
				2004	\$0.40
				2002	(\$0.01)
				2001	\$0.20
				1997	\$0.31
				1996	\$0.03
				1976	\$0.14
				Fund Total:	\$16.09



Fund Revenue Distribution For Period From 11-20-2023 To 11-24-2023

District Fund Period Revenue Account Description Year \$16.09 **District Total:** 2015 \$2.32 Totals by Year: 2014 \$1.48 2013 \$2.08 2012 \$1.17 2011 \$1.72 2010 \$1.36 2009 \$0.53 2008 \$0.80 2007 \$0.57 2006 \$0.92 2005 \$1.28 2004 \$0.73 2002 (\$0.02) 2001 \$0.34 1997 \$0.50

1996

1976

\$0.05

\$0.26



LANE COUNTY

District	Fund	Account	Description	Year	Period Revenue
JUNCTIO	N CITY V	VATER CONTROL DISTRI			
	68-6835		ER CONTROL DISTRICT		
		68-6835-27101	Revenue	2023	\$14,463.77
				2022	\$48.48
				2021	\$18.60
				2020	\$13.27
				2019	\$6.43
				2018	\$1.55
				2017	\$4.07
				2016	\$0.71
				2015	\$4.07
				2014	\$2.32
				2013	\$2.87
				2012	\$1.38
				2011	\$2.10
				2010	\$1.65
				2009	\$0.61
				2008	\$0.87
				2007	\$0.61
				2006	\$1.00
				2005	\$1.19
				2004	\$0.67
				2002	(\$0.03)
				2001	\$0.24
				1997	\$0.38
				1996	\$0.13
				1976	\$0.12
		68-6835-27102	Interest Revenue	2022	\$2.31
				2021	\$2.14
				2020	\$2.36
				2019	\$1.55
				2018	\$0.46
				2017	\$1.50
				2016	\$0.26
				2015	\$1.94
				2014	\$1.26
				2013	\$1.80
				2012	\$0.96
				2011	\$1.59
				2010	\$1.35
				2009	\$0.53
				2008	\$0.85
				2007	\$0.62
				2006	\$1.08
				2005	\$1.35
				2004	\$0.80
				2002	(\$0.03)
				2001	\$0.34
				1997	\$0.63
				1996	\$0.22
				1976	\$0.28



Distric	t Total:	\$14,603.21
Totals by Year:	2023	\$14,463.77
	2022	\$50.79
	2021	\$20.74
	2020	\$15.63
	2019	\$7.98
	2018	\$2.01
	2017	\$5.57
	2016	\$0.97
	2015	\$6.01
	2014	\$3.58
	2013	\$4.67
	2012	\$2.34
	2011	\$3.69
	2010	\$3.00
	2009	\$1.14
	2008	\$1.72
	2007	\$1.23
	2006	\$2.08
	2005	\$2.54
	2004	\$1.47
	2002	(\$0.06)
	2001	\$0.58
	1997	\$1.01
	1996	\$0.35
	1976	\$0.40



District	Fund	Account	Description	Year	Period Revenue
MAPLET	ON WAT	TER DISTRICT			
	67-672	MAPLETON WATER DISTRICT			
		67-6720-27101	Revenue	1976	\$0.01
				Fund Total:	\$0.01
				District Total:	\$0.01
				Totals by Year: 1976	\$0.01



LANE COUNTY

District	Fund	Account	Description	Year	Period Revenue
MARCO	LA WATE	R DISTRICT			
	67-6725				
		67-6725-27101	Revenue	2023	\$605.52
				2022	\$2.13
				2021	\$0.82
				2020	\$0.60
				2019	\$0.28
				2018	\$0.07
				2017	\$0.18
				2016	\$0.03
				2015	\$0.18
				2014	\$0.11
				2013	\$0.14
				2012	\$0.07
				2011	\$0.09
				2010	\$0.07
				2009	\$0.02
				2008	\$0.04
				2007	\$0.02
				2006	\$0.04
				2005	\$0.05
				2004	\$0.03
				2001	\$0.01
				1997	\$0.01
		67-6725-27102	Interest Revenue	2022	\$0.10
				2021	\$0.10
				2020	\$0.11
				2019	\$0.07
				2018	\$0.02
				2017	\$0.07
				2016	\$0.01
				2015	\$0.09
				2014	\$0.06
				2013	\$0.09
				2012	\$0.05
				2011	\$0.07
				2010	\$0.06
				2009	\$0.02
				2008	\$0.03
				2007	\$0.03
				2006	\$0.04
				2005	\$0.06
				2004	\$0.03
				2001	\$0.01
				1997	\$0.02
				1996	\$0.01
				1976	\$0.01
				Fund Total:	\$611.67



Distric	t Total:	\$611.67
Totals by Year:	2023	\$605.52
	2022	\$2.23
	2021	\$0.92
	2020	\$0.71
	2019	\$0.35
	2018	\$0.09
	2017	\$0.25
	2016	\$0.04
	2015	\$0.27
	2014	\$0.17
	2013	\$0.23
	2012	\$0.12
	2011	\$0.16
	2010	\$0.13
	2009	\$0.04
	2008	\$0.07
	2007	\$0.05
	2006	\$0.08
	2005	\$0.11
	2004	\$0.06
	2001	\$0.02
	1997	\$0.03
	1996	\$0.01
	1976	\$0.01



LANE COUNTY

District	Fund	Account	Description	Year	Period Revenue
MCKEN	ZIE PALI	SADES WATER SUPPLY CORP			
	67-6727	MCKENZIE PALISADES WATER SUF			
		67-6727-27101	Revenue	2023	\$283.25
				2022	\$1.00
				2021	\$0.41
				2020	\$0.30
				2019	\$0.14
				2018	\$0.04
				2017	\$0.10
				2016	\$0.02
				2015	\$0.10
				2014	\$0.05
				2013	\$0.05
				2012	\$0.02
				2011	\$0.03
				2010	\$0.02
				2009	\$0.01
				2008	\$0.01
				2007	\$0.01
				2006	\$0.02
				2005	\$0.03
				2004	\$0.02
				2001	\$0.01
				1997	\$0.01
		67-6727-27102	Interest Revenue	2022	\$0.05
				2021	\$0.04
				2020	\$0.04
				2019	\$0.03
				2018	\$0.01
				2017	\$0.04
				2016	\$0.01
				2015	\$0.05
				2014	\$0.02
				2013	\$0.03
				2012	\$0.01
				2011	\$0.02
				2010	\$0.02
				2009	\$0.01
				2008	\$0.01
				2007	\$0.01
				2006	\$0.03
				2005	\$0.04
				2004	\$0.02
				2001	\$0.01
				1997	\$0.01
				1976	\$0.01
				Fund Total:	\$286.17



District Fund Account Description Year **Period Revenue** \$286.17 **District Total:** 2023 \$283.25 Totals by Year: 2022 \$1.05 2021 \$0.45 2020 \$0.34 2019 \$0.17 2018 \$0.05 2017 \$0.14 2016 \$0.03 2015 \$0.15 2014 \$0.07 2013 \$0.08 2012 \$0.03 2011 \$0.05 2010 \$0.04 2009 \$0.02

2008

2007

2006

2005

2004

2001

1997

1976

\$0.02

\$0.02

\$0.05

\$0.07

\$0.04

\$0.02

\$0.02

\$0.01



LANE COUNTY

District	Fund	Account	Description	Year	Period Revenue
RAINBO	W WATE	R & FIRE DISTRICT			
	67-6735	RAINBOW WATER & FIRE DISTRICT			
		67-6735-27101	Revenue	2023	\$70,512.92
				2022	\$247.60
				2021	\$98.27
				2020	\$70.79
				2019	\$33.75
				2018	\$8.22
				2017	\$22.31
				2016	\$4.17
				2015	\$24.48
				2014	\$14.18
				2013	\$18.50
				2012	\$9.16
				2011	\$12.75
				2010	\$9.27
				2009	\$3.37
				2008	\$4.96
				2007	\$3.38
				2006	\$4.83
				2005	\$6.26
				2004	\$3.28
				2002	(\$0.11)
				2001	\$1.02
				1997	\$0.96
				1996	\$0.36
				1976	\$0.18
		67-6735-27102	Interest Revenue	2022	\$11.82
				2021	\$11.30
				2020	\$12.60
				2019	\$8.12
				2018	\$2.49
				2017	\$8.25
				2016	\$1.54
				2015	\$11.64
				2014	\$7.68
				2013	\$11.60
				2012	\$6.36
				2011 2010	\$9.64 \$7.55
				2010	\$7.55 \$2.96
				2009	\$2.96 \$4.77
				2008	\$4.77 \$3.43
				2006	\$5.43 \$5.21
				2005	\$7.09
				2003	\$3.92
				2004	(\$0.14)
				2002	\$1.42
				1997	\$1.58
				1996	\$0.63
				1976	\$0.71
				Fund Total:	\$71,257.03
				runa rotai:	φ11,231.03



	_	
Distric	t Total:	\$71,257.03
Totals by Year:	2023	\$70,512.92
	2022	\$259.42
	2021	\$109.57
	2020	\$83.39
	2019	\$41.87
	2018	\$10.71
	2017	\$30.56
	2016	\$5.71
	2015	\$36.12
	2014	\$21.86
	2013	\$30.10
	2012	\$15.52
	2011	\$22.39
	2010	\$16.82
	2009	\$6.33
	2008	\$9.73
	2007	\$6.81
	2006	\$10.04
	2005	\$13.35
	2004	\$7.20
	2002	(\$0.25)
	2001	\$2.44
	1997	\$2.54
	1996	\$0.99
	1976	\$0.89

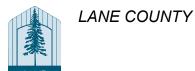


LANE COUNTY

District	Fund	Account	Description	Year	Period Revenue
RIVER R	ROAD WA	TER DISTRICT			
	67-6740	RIVER ROAD WATER DISTRICT			
		67-6740-27101	Revenue	2023	\$46,937.09
				2022	\$164.97
				2021	\$65.56
				2020	\$47.47
				2019	\$22.62
				2018	\$5.66
				2017	\$14.97
				2016	\$2.77
				2015	\$16.06
				2014	\$9.84
				2013	\$12.71
				2012	\$6.20
				2011	\$8.54
				2010	\$6.49
				2009	\$2.34
				2008	\$3.46
				2007 2006	\$2.32 \$3.93
				2005	\$5.93 \$5.07
				2003	\$2.69
				2004	(\$0.09)
				2002	\$0.85
				1997	\$1.14
				1996	\$0.44
				1976	\$0.24
		67-6740-27102	Interest Revenue	2022	\$7.87
		0. 0. 10 2. 102		2021	\$7.55
				2020	\$8.44
				2019	\$5.44
				2018	\$1.71
				2017	\$5.53
				2016	\$1.03
				2015	\$7.64
				2014	\$5.32
				2013	\$7.97
				2012	\$4.31
				2011	\$6.45
				2010	\$5.30
				2009	\$2.06
				2008	\$3.31
				2007	\$2.36
				2006	\$4.23
				2005	\$5.74
				2004	\$3.21
				2002	(\$0.12)
				2001	\$1.18
				1997	\$1.88
				1996	\$0.77
				1976	\$0.85
				_	



Distric	t Total:	\$47,443.37
Totals by Year:	2023	\$46,937.09
	2022	\$172.84
	2021	\$73.11
	2020	\$55.91
	2019	\$28.06
	2018	\$7.37
	2017	\$20.50
	2016	\$3.80
	2015	\$23.70
	2014	\$15.16
	2013	\$20.68
	2012	\$10.51
	2011	\$14.99
	2010	\$11.79
	2009	\$4.40
	2008	\$6.77
	2007	\$4.68
	2006	\$8.16
	2005	\$10.81
	2004	\$5.90
	2002	(\$0.21)
	2001	\$2.03
	1997	\$3.02
	1996	\$1.21
	1976	\$1.09



District	Fund	Account	Description		Year	Period Revenue
SHANGE	RI LA WA	TER DISTRICT				_
	67-6900	SHANGRI LA WATER DISTRICT				
		67-6900-27101	Revenue		2023	\$2,520.67
					2022	\$8.86
					2021	\$3.51
					2020	\$2.54
					2019	\$1.22
					2018	\$0.30
					2017	\$0.81
					2016	\$0.15
					2015	\$0.87
					2014	\$0.52
					2013	\$0.68
					2012	\$0.33
					2011	\$0.46
					2010	\$0.36
		67-6900-27102	Interest Revenue		2022	\$0.42
					2021	\$0.40
					2020	\$0.45
					2019	\$0.29
					2018	\$0.10
					2017	\$0.30
					2016	\$0.06
					2015	\$0.41
					2014	\$0.29
					2013	\$0.43
					2012	\$0.23
					2011	\$0.35
					2010	\$0.29
				Fund	d Total:	\$2,545.30
				Distric	t Total:	\$2,545.30
				Totals by Year:	2023	\$2,520.67
					2022	\$9.28
					2021	\$3.91
					2020	\$2.99
					2019	\$1.51
					2018	\$0.40
					2017	\$1.11
					2016	\$0.21
					2015	\$1.28
					2014	\$0.81
					2013	\$1.11
					2012	\$0.56
					2011	\$0.81
					2010	\$0.65



District Fund Account Description Year Period Revenue

Report Total:		\$28,204,989.61
Totals by Year:	2023	\$27,854,667.58
	2022	\$105,906.04
	2021	\$46,961.90
	2020	\$38,277.54
	2019	\$20,057.41
	2018	\$5,416.77
	2017	\$14,992.58
	2016	\$2,751.45
	2015	\$18,003.45
	2014	\$12,031.35
	2013	\$16,351.75
	2012	\$8,159.77
	2011	\$11,981.93
	2010	\$9,773.17
	2009	\$3,876.12
	2008	\$5,724.30
	2007	\$3,960.62
	2006	\$6,981.68
	2005	\$9,139.42
	2004	\$4,777.68
	2002	(\$166.00)
	2001	\$1,591.66
	1997	\$2,115.22
	1996	\$787.06
	1976	\$869.16

(End of Report)